# KENAI PENINSULA BOROUGH SCHOOL DISTRICT

2021-22 Revised Preliminary Budget
March 1, 2021





Soldotna, Alaska 99669 www.kpbsd.k12.ak.us

# KENAI PENINSULA BOROUGH SCHOOL DISTRICT

# **ANNUAL BUDGET**

For the Fiscal Year Beginning July 1, 2021 and Ending June 30, 2022

Mr. Clayton Holland, Superintendent of Schools

Prepared by the Finance Department

Elizabeth Hayes Director of Finance

Jimmy Love Chief Accountant Page is intentionally left blank.

# Kenai Peninsula Borough School District 2021-2022 Budget

#### **TABLE OF CONTENTS**

#### I. INTRODUCTORY SECTION

ASBO Meritorious Budget Award	
FY21 Enrollment Projection	2
Borough and School District Relationship	3
Major Goals and Objectives	3
Board of Education Goals	3
District Goals	4
District Administration and Management	5
School Administration and Management	5
Organizational Chart	6
Budget Administration and Management	7
II. FINANCIAL SECTION	
Classification of Funds and Account Groups	11
All Government Funds – Revenue	
All Government Funds – Expenditures	13
Expenditure Summary by Function	
Expenditure Summary by Function Pie Chart	14
General Fund	
Districtwide Budget Summary by Object for Expense Accounts	
Districtwide Budget Summary by Location for Expense Accounts	
Summary of Function Codes by Fund/Location	
Summary of Object Codes by Fund/Function/Location	
4100 Instruction	20
4200 Special Education Instruction	
4220 Special Education Support Services - Student	
4300 Support Services - Student	
4350 Support Services - Instruction	
4400 School Administration	
4450 School Administration Support Services	26
4510 District Administration	
4550 District Administration Support Services	
4600 Operations and Maintenance of Plant	
4700 Student Activities	
4900 Transfer To Other Funds	31
Aurora Borealis Charter School	32
Chapman Elementary	34
Connections	36
Cooper Landing School	38
Fireweed Academy Charter School	40
Homer Flex High	
Homer High	
Homer Middle	
Hope Elem/High	
Kachemak Selo Elem/High	
Kaleidoscope Charter School	
K-Beach Elementary	
Kenai Alternative High	
Kenai Central High	
Kenai Middle	60

#### II. FINANCIAL SECTION (Continued)

Marathon	
McNeil Canyon Elementary	
Moose Pass Elementary	66
Mountain View Elementary	68
Nanwalek Elementary/High	
Nikiski Middle/Senior High	
Nikiski North Star Elementary	
Nikolaevsk Elementary/High	
Ninilchik Elementary/High	
Paul Banks Elementary	80
Port Graham Elementary/High	
Razdolna Elementary/High	
Redoubt Elementary	
River City Academy	
Seward High	
Seward Middle	
Skyview Middle	
Soldotna Elementary	
Soldotna High	
Soldotna Montessori Charter School	
Soldotna Prep	
Sterling Elementary	
Susan B. English	. 106
Tebughna School	. 108
Tustumena Elementary	
Voznesenka Elementary/High	
West Homer Elementary	
William H. Seward Elementary	
Board of Education	
Office of Superintendent	
Assistant Superintendent Instructional Support	
Assistant Superintendent Instruction	
Fiscal Services	
Planning and Operations	
Purchasing/Warehouse	
Human Resources	
Information Services	
Student Support Services	
Schools and Compliance	
Districtwide Service	
Curriculum	
Secondary Education	
Elementary Education	
Nursing Service	
Communications and Relations	
Unallocated	
Special Revenue Funds	
Food Service	
Punil Transportation	150

#### III. INFORMATIONAL SECTION

Enrollment History and Projections	161
General Fund Staff	
Staff – All Funds	164
FY21 Instruction & Office Supply Allocation	
FY21 Custodial Supply Allocation	
FY21 Copy Allocation	
Balance Sheet Governmental Funds	168
Account Structure Components	
Fund Codes	
Location Codes	169
Function Codes	170
Object Codes – Revenue Account Descriptions	175
Object Codes – Expenditure Account Descriptions	
Glossary of Terms	
Alaska Facts	

Page is intentionally left blank.

# INTRODUCTORY SECTION



This Meritorious Budget Award is presented to

# KENAI PENINSULA BOROUGH SCHOOL DISTRICT

for excellence in the preparation and issuance of its budget for the Fiscal Year 2020–2021.

The budget adheres to the principles and standards of ASBO International's Meritorious Budget Award criteria.



W. Edward Chabal

W. Edward Chabal President

David J. Lewis
Executive Director

#### FY22 Enrollment Projection

															FY22	FY21 on	10-23-20	FY21 on 1	0-23-20
	Pre-K	K	1	2	3	4	5	6	7	8	9	10	11	12	Projection	W/Presch	Difference	WO/Presch	Difference
Aurora Borealis Charter	0	24	24	24	24	23	17	15	11	10	0	0	0	0	172	173	(1)	173	(1)
Chapman	0	16	19	14	13	17	12	12	12	9	0	0	0	0	124	129	(5)	120	4
Connections	0	85	84	86	87	109	108	117	108	98	107	104	100	96	1289	1803	(514)	1803	(514)
Cooper Landing	0	2	2	2	1	2	0	2	0	0	0	1	0	0	12	11	1	11	1
Fireweed Academy Charter	0	18	12	17	19	11	19	16	0	0	0	0	0	0	112	86	26	86	26
Homer Flex	0	0	0	0	0	0	0	0	0	0	5	5	10	10	30	29	1	29	1
Homer High	0	0	0	0	0	0	0	0	0	0	88	96	91	85	360	345	15	345	15
Homer Middle	0	0	0	0	0	0	0	0	87	82	0	0	0	0	169	138	31	138	31
Hope	0	3	3	3	0	6	2	1	3	1	2	3	2	1	30	27	3	27	3
Kachemak Selo	0	3	4	3	2	4	3	1	0	3	0	2	3	3	31	32	(1)	32	(1)
Kaleidoscope Charter	0	43	42	43	43	44	45	0	0	0	0	0	0	0	260	220	40	220	40
K-Beach	0	55	43	39	46	40	31	48	0	0	0	0	0	0	302	281	21	281	21
Kenai Alternative	0	0	0	0	0	0	0	0	0	0	1	4	18	42	65	40	25	30	35
Kenai Central High	0	0	0	0	0	0	0	0	0	0	111	97	95	100	403	360	43	360	43
Kenai Middle	0	0	0	0	0	0	0	99	130	116	0	0	0	0	345	342	3	342	3
Marathon	0	0	0	0	0	0	0	0	0	0	2	2	2	4	10	4	6	4	6
McNeil Canyon	0	18	10	14	17	16	12	19	0	0	0	0	0	0	106	96	10	96	10
Moose Pass	0	2	3	2	5	3	1	1	0	1	0	0	0	0	18	18	0	18	0
Mountain View	0	65	65	48	50	54	56	0	0	0	0	0	0	0	338	299	39	278	60
Nanwalek	0	8	5	4	8	8	7	4	5	4	4	6	7	5	75	70	5	70	5
Nikiski Middle/Senior	0	0	0	0	0	0	0	43	44	36	42	60	35	40	300	255	45	255	45
Nikiski North Star	0	40	31	30	25	22	36		0	0	0	0	0	0	184	199	(15)	181	3
Nikolaevsk	0	1	1	3	2	1	1	2	3	3	1	3	3	5	29	21	8	21	8
Ninilchik	0	9	5	3	4	4	4	10	8	4	5	6	9	9	80	93	(13)	84	(4)
Paul Banks	0	61	53	40	0	0	0	0	0	0	0	0	0	0	154	160	(6)	136	18
Port Graham	0	1	4	2	4	1	3	4	3	3	3	1	4	2	35	30	5	30	5
Razdolna	0	0	7	5	6	4	9	6	8	3	14	5	9	12	88	84	4	84	4
Redoubt	0	43	28	31	31	35	38	24	0	0	0	0	0	0	230	246	(16)	229	1
River City Academy	0	0	0	0	0	0	0	0	15	16	15	17	35	31	129	103	26	103	26
Seward Elem	0	30	34	31	32	32	27	0	0	0	0	0	0	0	186	211	(25)	196	(10)
Seward High	0	0	0	0	0	0	0	0	0	0	39	37	28	32	136	140	(4)	140	(4)
Seward Middle	0	0	0	0	0	0	0	40	37	34	0	0	0	0	111	109	2	109	2
Skyview Middle	0	0	0	0	0	0	0	0	165	143	0	0	0	0	308	295	13	295	13
Soldotna Elem	0	36	31	31	26	27	25	36	0	0	0	0	0	0	212	209	3	174	38
Soldotna High	0	0	0	0	0	0	0	0	0	0	150	172	132	137	591	567	24	567	24
Soldotna Montessori Charter	0	21	24	24	24	27	23	22	0	0	0	0	0	0	165	156	9	156	9
Sterling	0	20	21	22	26	21	21	17	0	0	0	0	0	0	148	141	7	130	18
Susan B English	0	6	6	6	5	4	2	6	7	2	1	1	3	1	50	45	5	45	5
Tebughna	0	4	1	2	2	4	0	1	1	3	5	1	2	0	26	24	2	24	2
Tustumena	0	15	18	18	18	20	18	20	0	0	0	0	0	0	127	112	15	102	25
Voznesenka	0	10	19	10	11	8	13	5	6	10	5	10	5	9	121	117	4	107	14
West Homer	0	0	0	0	59	46	51	44	0	0	0	0	0	0	200	170	30	170	30
	0	639	599	557	590	593	584	615	653	581	600	633	593	624	7,861	7,990	(129)	7,801	60

### **Organizational Section**

#### **Borough and School District Relationship**

The Kenai Peninsula Borough School District is operated as a dependent unit of the Kenai Peninsula Borough and is governed by a nine-member school board with members elected by district and complemented by a non-voting student representative. Financial data for the school district is reported in the Kenai Peninsula Borough Budget and Comprehensive Annual Financial Report.

The Kenai Peninsula Borough Board of Education is required by Alaska law to adopt and submit an annual budget to the Kenai Peninsula Borough Assembly by May 1 of each year for approval. Within 30 days after receipt of the School District budget, the Borough Assembly must determine the total amount of funds to be made available from local sources for school purposes and furnish the Board of Education with a statement of this amount. By May 31, the Assembly must appropriate the local share of funding. Any subsequent increases in the School District budget must be authorized by the Borough Assembly.

#### **Mission Statement**

The mission of the Kenai Peninsula Borough School District is to empower all learners to positively shape their futures.

The District encompasses the same geographic territory as the borough and is roughly 25,600 square miles in size. There are 42 schools; estimated enrollment for FY22 is 7,861 students, operated in 21 communities ranging in size from approximately 10 students to some with more than 500. The District is a microcosm representing the state of Alaska. Our communities are culturally diverse, including three Native communities, and four Russian-speaking communities. We have urban schools as well as remote, with some locations accessible only by air or boat. Schools on the peninsula can be found in almost any conceivable formation serving pre-kindergarten through 12<sup>th</sup> grades.

#### **Major Goals and Objectives**

The budget is a reflection of the Kenai Peninsula Borough School District Board of Education's beliefs, goals, and strategies. The mission of the Kenai Peninsula Borough School District is to empower all learners to positively shape their futures. The School Board annually defines goals.

#### **Board of Education Goals**

Board goals for FY21 were set at the July 13, 2020 board planning session. Board goals for FY21 are:

- 1) COVID-19 Pandemic Response Plan.
- 2) Successful Superintendent Search Process leading to the hiring of a new Superintendent of Schools for the 2021-2022 School Year.
- 3) Successful settlement of new bargaining agreements with all employee work groups.

#### **District Goals**

2017-2022 KPBSD Strategic Plan

Mission: Empower all learners to positively shape their futures.

**Vision:** KPBSD will inspire all learners to pursue their dreams in a rigorous, relevant and responsive environment.

**Guiding Principles:** Every KPBSD student will graduate prepared for their future. A strong, positive relationship with all students is the foundation of a quality education in KPBSD. A KPBSD diploma guarantees a student is ready for life, college, and career.

#### 1. Ready for

- Life: KPBSD students will demonstrate life readiness skills by possessing resiliency, grit, and
  perseverance to achieve their goals with a growth mindset that empowers them to approach their
  future with confidence.
- College: KPBSD students will demonstrate college readiness by meeting rigorous academic indicators and/or post-secondary assessment scores.
- Career: KPBSD students will demonstrate career readiness by identifying a career interest and meeting employability/experiential benchmarks.

#### 2. Rigor: All Students will achieve high levels of academic growth

- Students will learn in a performance-based instructional model.
- Student growth and success will be determined through multiple measures of learning.
- Students will have "accessible anywhere" curriculum without dependencies on particular technologies.

#### 3. Relevance Experience a personalized learning system

- Students will learn in a flexible instructional model that is fluid and developmentally appropriate for all.
- Students will experience varied instructional strategies that target individual strengths and interests of each learner.
- Students will develop a personalized learner profile as demonstrated in their portfolio.
- Students will be given opportunities to develop healthy lifestyles and make healthy choices.
- Students will be provided instructional opportunities in partnership with parents and community that extend growth, exploration and learning beyond the classroom.

#### 4. Responsive Be immersed in a high quality instructional environment

- Prioritize strong, positive relationships with all students to support their social and emotional needs.
- Teachers will utilize a repertoire of high-yield instructional strategies that are research-based, high quality instructional strategies, within the instructional environment.
- Develop a culture of continuous innovation within all schools across the district.
- Professional learning is embedded and ongoing, resulting in continuous growth and innovation.
- Develop a highly reliable and efficient organization through online/concurrent collaboration

#### **District Administration and Management**

#### **District Administration**

2021 - 2022

Mr. Clayton Holland, Superintendent
Unfilled, Superintendent, Instruction

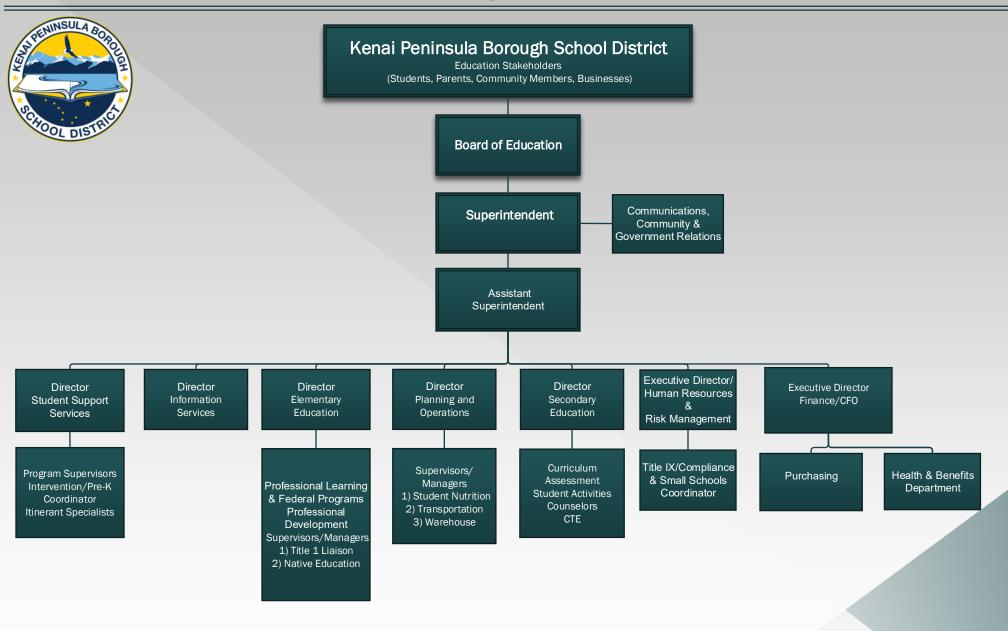
Ms. Pegge Erkeneff, Director of Communications, Community & Government Relations
Mr. Nate Crabtree, Director of Human Resources
Mrs. Amy Hagen, Director of Student Support Services
Unfilled, Director of Elementary Education
Unfilled, Director of Secondary Education
Ms. Elizabeth Hayes, Director of Finance
Mr. Kevin Lyon, Director of Planning & Operations
Mr. Eric Soderquist, Director of Information Services

#### **School Administration and Management**

#### School Administrators 2021 – 2022

Aurora Borealis	Mr. Cody McCanna	Nikiski North Star	Unfilled
Chapman	Mr. Josh Hinds	Nikolaevsk	Mr. Mike Sellers
Connections	Mr. Richard Bartolowits	Ninilchik	Mr. Jeffrey Ambrosier
Cooper Landing	Mr. Douglas Hayman	Paul Banks	Mr. Eric Pederson
Fireweed Academy	Mr. William Hindman	Port Graham	Mr. Charles Crain
Homer Flex	Mr. Christopher Brown	Razdolna	Unfilled
Homer High	Mr. Doug Waclawski	Redoubt	Mr. William Withrow
Homer Middle	Ms. Kari Dendurent	River City Academy	Ms. Dawn Edwards-Smith
Hope	Mr. Douglas Hayman	Seward High	Mr. Trevan Walker
K- Beach Elementary	Mr. Janae Van Slyke	Seward Middle	Mr. Trevan Walker
Kachemak Selo	Mr. Michael Wojciak	Skyview Middle School	Mr. Sargeant Truesdell
Kaleidoscope Charter	Ms. Dawn Grimm	Soldotna Elementary	Mr. Austin Stevenson
Kenai Alternative	Mr. Loren Reese	Soldotna High	Mr. Phillip Graham
Kenai Central High	Ms. Briana Randle	Soldotna Montessori	Mr. John DeVolld
Kenai Middle	Mr. Vaughn Dosko	Sterling	Ms. Denise Kelly
Marathon School	Ms. Melissa Linton	Susan B. English	Mr. Jeffrey Ambrosier
McNeil Canyon	Mr. Peter Swanson	Tebughna	Unfilled
Moose Pass	Mr. Douglas Hayman	Tustumena	Mr. Douglas Hayman
Mountain View	Mr. Karl Kircher	Voznesenka	Mr. Michael Wojciak
Nanwalek	Mr. Charles Crain	West Homer Elementary	Mr. Eric Waltenbaugh
Nikiski Middle/Senior	Unfilled	William H. Seward Elem	Mr. Alan Haskins

# 2021-2022 Organizational Chart



#### **Budget Administration and Management**

The District uses the economic resources measurement focus and the accrual basis of accounting. The agency fund accounts for assets and liabilities and, as such, cannot be said to have a measurement focus. Agency funds do, however, use the accrual basis of accounting to recognize receivables and payables. Revenues are recorded when earned and expenses are recorded when a liability is incurred, regardless of the timing of related cash flows. Grants and similar items are recognized as revenue as soon as all eligibility requirements imposed by the provider have been met.

Governmental funds are reported using the *current financial resources measurement focus* and the *modified accrual basis of accounting.* Revenues are recognized as soon as they are both measurable and available. Revenues are considered to be available when they are collectible within the current period or soon enough thereafter to pay liabilities of the current period. Expenditures generally are recorded when a liability is incurred, as under accrual accounting.

All major revenue sources including revenues from the Kenai Peninsula Borough, the State of Alaska and the United States government are considered susceptible to accrual. Entitlements and shared revenues are considered to be susceptible to accrual and so are recognized as revenues of the current fiscal period. Revenue for expenditure-driven grants is recognized when the qualifying expenditures have been incurred and all other grant requirements have been met. All other revenue items are considered to be measurable and available only when cash is received by the School District.

When both restricted and unrestricted resources are available for use, it is the School District's policy to use restricted resources first, then unrestricted resources as they are needed.

The accounts of the School District are organized on the basis of funds. A fund is considered a separate set of self-balancing accounts comprised of assets, liabilities, fund balance, revenues and expenditures for transactions related to certain district functions or activities. Undesignated fund balance represents the excess of assets over liabilities and reserved fund balance.

Funds are classified into three categories: governmental, proprietary and fiduciary. Each category, in turn, is divided into separate fund types.

**Governmental Funds** Governmental fund operations are focused on the measurement of the sources and flow of current financial resources. This measurement is unique in that generally only current expendable financial resources are accounted for in this group. Governmental funds consist of the following fund types:

<u>General Fund</u> - The general School District activities are recorded in the General Fund. The revenues of the General Fund are derived primarily from the Kenai Peninsula Borough and allocations received from the State of Alaska and the United States government. Primary expenditures in the general fund are made for student instruction, operation and maintenance of plant and administration.

The State Board of Education and Early Development adopted a revision to the Uniform Chart of Accounts and Account Code Descriptions for Public School Districts effective July 1, 2012.

<u>Special Revenue Funds</u> - These funds account for revenues from specific revenue sources including food sales, transportation, grants from the State of Alaska and United States government, and transfers from the General Fund designated to finance particular functions and activities.

<u>Capital Projects Fund</u> – This fund is uses to account for the purchase of moveable equipment and furnishings for new and remodeled schools. All costs associated with construction, remodel work and renovation are accounted for by the Kenai Peninsula Borough.

**Proprietary Funds** Proprietary funds are focused on the measurement of the economic resources required for a particular purpose and limitations on the use of net assets rather than on the source of those assets.

<u>Internal Service Fund</u> – The employee compensated leave fund was established effective FY04 to account for the assets required to pay for sick, personal, and annual leave accrued by employees. The health care plan internal service fund was established in FY12 to account for the contributions and other income collected to pay health care plan expenditures for employee and dependent health services and administration.

**Fiduciary Funds** This fund category is used to account for those assets which the District holds on behalf of others as their agent.

<u>Student Activity Fund</u> - The Student Activity Fund accounts for each Kenai Peninsula Borough school's individual activity account which sponsors student activities within the school such as athletics and student clubs. The School Board recognizes money and money management comprise the foundational supports of the entire school program. The board has retained ultimate accountability for the use of public funds and delegated responsibility to the Superintendent for implementing the methodologies.

#### **Budget Supervision and Oversight**

Subsequent to the formal budget adoption, the Board of Education may, by motion, transfer appropriations between major budget classifications or departments. The Superintendent may transfer amounts between line items within a major budget classification. Appropriations on annual budgets lapse at year end.

The Director of Finance, with assistance from the Chief Account, is responsible for oversight and management of the District budgets as approved by the Board of Education. Assisting the Director of Finance are site and department level administrators, who are responsible for their site and/or department budget management and review. These administrators are responsible for ensuring expenditures do not exceed authorized budgeted amounts. They also ensure the revenue is expended for authorized, proper, and legal purposes.

The District's software system maintains account balances; orders require funds be in accounts before expenditures are approved. All budget transfers are reviewed for compliance with the State of Alaska Chart of Accounts and District requirements.

The School District financial system constrains expenditures to accounts controlled by each administrator. As purchases are made, funds are encumbered (obligated) to reduce the budget and to prevent inadvertent over spending. The system will not automatically allow purchase orders to be released if they exceed the available budgeted revenue for the account. Administrators are given limited latitude to transfer funds between accounts in order to meet the changing needs of their particular program or facility. Any budget transfer of \$50,000 or more requires specific board approval.

The budget is revised to reflect the most accurate revenue projections available after the yearly student enrollment counts and review of actual staffing for positions are completed. At this time, expenditure accounts are also refined and balanced to the revenue projection.

The Board is routinely apprised of the District's financial situation through monthly reports regarding the status of revenues and expenditures. After the end of each quarter, the Board is presented with a report of all the budget transfers for the quarter just ended. Finally, the District prepares a Comprehensive Annual Financial Report (CAFR) to report the audited results of district operations for the fiscal year. For the past 30 years, the Kenai Peninsula Borough School District has been the recipient of the Association of School Business Officials International (ASBO) award for excellence in financial reporting.

Page is intentionally left blank.

# FINANCIAL

# **SECTION**

#### Classification of Funds and Account Groups

The Kenai Peninsula Borough School District account components and structure meet the requirements as outlined by the State of Alaska Department of Education Uniform Chart of Accounts for School Districts and Account Code Descriptions.

#### Fund Accounting

The accounts are organized on the basis of funds and account groups. A fund is considered a separate set of self-balancing accounts comprised of assets, liabilities, fund balance, revenues and expenditures for transactions related to certain district functions or activities.

Funds are classified into two categories: governmental and fiduciary. Each category, in turn, is divided into separate fund types.

Governmental Funds - Governmental funds consist of the following fund types:

<u>General Fund</u> - The general School District activities are recorded in the General Fund. The revenues of the General Fund are derived primarily from the Kenai Peninsula Borough and allocations received from the State of Alaska and the United States government. Primary expenditures in the general fund are made for student instruction, administration and operation of plant.

<u>Special Revenue Funds</u> - These funds account for revenues from specific revenue sources including food sales, grants from the State of Alaska and United States government, and transfers from the General Fund which are designated to finance particular functions and activities.

<u>Proprietary Funds</u> – Proprietary funds are focused on the measurement of the economic resources required for a particular purpose and limitations on the use of net assets rather than on the source of those assets.

<u>Internal Service Fund</u> – These funds account for the assets needed to pay for accrued employee compensated leave and the self-funded health care plan.

<u>Fiduciary Funds</u> - This fund category is used to account for those assets which the School District holds on behalf of others as their agent.

<u>Student Activity Fund</u> - The Student Activity Fund accounts for each Kenai Peninsula Borough school's individual activity account that sponsors student activities within the school such as athletics and student clubs.

#### KENAI PENINSULA BOROUGH SCHOOL DISTRICT

#### 2021 - 2022 All Government Funds - Revenue

2017-18 Actual	2018-19 Actual	2019-20 Actual	Revenue Source	Original 2020-21 Budget	Current 2020-21 Budget	Preliminary 2021-22 Budget	Change	% of <u>Chg</u>	
\$ 10,854,635 38,883,797 193,053 719,477 23,650 172,448	\$ 10,854,635 38,883,797 1,153,016 613,575 28,150 141,355	\$ 11,048,424 41,440,829 1,203,960 648,931 26,400 202,056	Borough In-Kind Borough Appropriation Interest E-Rate Rentals Other Local Revenue	\$ 11,048,424 41,728,049 300,000 700,000 30,000 150,000	\$ 11,362,732 38,637,268 300,000 700,000 30,000 150,000	\$ 11,362,732 36,637,268 300,000 700,000 30,000 150,000	\$ - (2,000,000) - - -	- (5) - - -	
50,847,060	51,674,528	54,570,600	Total Local Revenue	53,956,473	51,180,000	49,180,000	(2,000,000)	(4)	
79,312,743 - 737,438 7,664,800 286,790 88,001,771	79,011,273 1,389,955 1,360,827 8,442,963 288,080 90,493,098	78,773,325 2,105,854 1,561,023 9,174,109 286,749 91,901,060	Foundation Program Other State Revenue PERS On-Behalf Payment TRS On-Behalf Payment Quality Schools Total State Revenue	77,652,172 - 1,652,681 8,973,675 285,929 88,564,457	76,181,372 - 1,652,681 8,973,675 290,079 87,097,807	71,118,602 - 1,532,029 9,300,952 272,307 82,223,890	(5,062,770) - (120,652) 327,277 (17,772) (4,873,917)	(7) - (7) 4 (6)	
298,727	195,558	146,948	Medicaid - School Based					-	
298,727	195,558	146,948	Total Federal Revenue					-	
139,147,558	142,363,184	146,618,608	Total General Fund Revenue	142,520,930	138,277,807	131,403,890	(6,873,917)	(5)	
Special Revenue Funds Revenue:									
3,096,895 8,074,746	3,159,876 7,996,818	3,060,187 7,801,442	Food Service Fund Student Transportation Fund	3,229,904 7,848,393	3,229,904 7,848,393	3,229,904 7,848,393	<u> </u>	-	
11,171,641	11,156,694	10,861,629	Total Special Revenue Funds Revenue	11,078,297	11,078,297	11,078,297		-	
\$150,319,199	\$ 153,519,878	\$ 157,480,237	Total Revenues and Other Financing Sources	\$ 153,599,227	\$ 149,356,104	\$142,482,187	\$ (6,873,917)	(5)	

#### KENAI PENINSULA BOROUGH SCHOOL DISTRICT

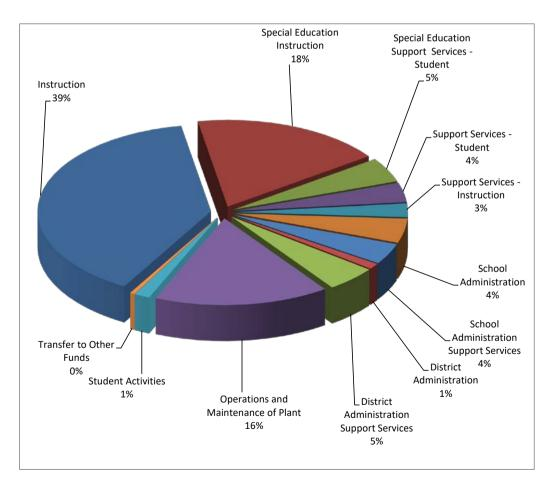
#### 2021 - 2022 All Government Funds - Expenditures

2017-18 Actual	2018-19 Actual	2019-20 Actual	Expenditure Summary by Function	Original 2020-21 Budget	Revised 2020-21 Budget	Preliminary 2021-22 Budget	Change	% of <u>Chg</u>
\$ 62,615,102 20,962,197 5,777,098	\$ 61,912,283 21,128,793 6,000,380	\$ 63,157,217 21,164,305 6,110,763	Instruction Special Education - Instruction Special Education Support Services - Student	\$ 62,684,122 23,574,591 5,921,299	\$ 66,509,316 21,882,711 6,015,089	\$ 52,164,050 23,972,281 6,152,967	\$ (14,345,266) 2,089,570 137,878	(22) 10 2
4,517,746	4,667,500	4,801,293	Support Services - Student	5,975,445	4,681,710	4,913,449	231,739	5
2,953,227 6,354,513	3,441,872 6,285,566	3,634,751 6,675,932	Support Services - Instruction School Administration	3,787,713 6,633,510	3,513,493 6,585,487	3,443,607 6,088,767	(69,886) (496,720)	(2) (8)
5,173,092	5,124,066	5,156,499	School Administration Support Services	5,582,509	5,227,639	5,212,634	(15,005)	(0)
1,290,042	1,352,816	1,277,546	District Administration	1,383,633	1,334,086	1,419,763	85,677	6
5,870,719	6,056,752	6,928,061	District Administration Support Services	6,532,368	6,584,951	6,360,208	(224,743)	(3)
21,062,691	21,519,961	21,746,782	Operations and Maintenance of Plant	20,285,760	21,535,730	21,850,326	314,596	1
2,076,203	1,981,270	1,594,839	Student Activities	2,005,110	1,965,098	1,953,060	(12,038)	(1)
138,652,630	139,471,259	142,247,988	Total General Fund Expenditures	144,366,060	145,835,310	133,531,112	(12,304,198)	(8)
Special Revenu	ie Funds Expend	itures:						
3,798,616	3,596,804	4,077,047	Food Service Fund	3,979,904	4,340,675	4,191,904	(148,771)	(3)
7,776,607	7,964,944	7,985,095	Student Transportation Fund	8,008,282	8,008,282	8,008,282	(140,771)	-
11,575,223	11,561,748	12,062,142	Total Special Revenue Fund Expenditures	11,988,186	12,348,957	12,200,186	(148,771)	(1)
150,227,853	151,033,007	154,310,130	Total Expenditures	156,354,246	158,184,267	145,731,298	(12,452,969)	(8)
			Excess (Deficiency) of Revenues					
			Over Expenditures - General Fund					
494,928	2,891,925	4,370,620	General Fund	(1,845,130)	(7,557,503)	(2,127,222)	5,430,281	(72)
(403,582)	(405,054)	(1,200,513)	Special Revenue	(909,889)	(1,270,660)	(1,121,889)	148,771	(12)
91,346	2,486,871	3,170,107	Total Excess (Deficiency) of Revenues Over Expenditures - All Funds	(2,755,019)	(8,828,163)	(3,249,111)	5,579,052	(63)
Other Financing	Sources/Uses (1	ransfers):						
850,000	750,000	864,420	Transfers to Special Revenue Funds	750,000	750,000	550,000	(200,000)	(27)
(850,000)	(750,000)	(864,420)	Transfers from General Fund Total Other Financing Sources (Uses)	(750,000)	(750,000)	(550,000)	200,000	(27)
(355,072)	2,141,925	3,506,200	Net Change in/Allocation of Fund Balance General Fund	(2,595,130)	(8,307,503)	(2,677,222)	5,630,281	(68)
446,418	344,946	(336,093)	Special Revenue	(159,889)	(520,660)	(571,889)	(51,229)	10
		(000,000)		(100,000)	(0=0,000)		(0:,==0)	
91,346	2,486,871	3,170,107		(2,755,019)	(8,828,163)	(3,249,111)	5,579,052	(63)
			Fund Balance					
			Fund Balance, Beginning of Year					
14,554,926	14,199,854	16,341,779	General Fund	19,847,979	19,847,979	11,540,476	(8,307,503)	(42)
1,669,135	2,115,553	2,460,499	Special Revenue	2,124,406	2,124,406	1,603,746	(520,660)	(25)
16,224,061	16,315,407	18,802,278	Total Fund Balance, Beginning of Year	21,972,385	21,972,385	13,144,222	(8,828,163)	(40)
			Fund Balance, End of Year					
14,199,854	16.341.779	19,847,979	General Fund	17,252,849	11,540,476	8,863,254	(2,677,222)	(23)
2,115,553	2,460,499	2,124,406	Special Revenue	1,964,517	1,603,746	1,031,857	(571,889)	(36)
\$ 16,315,407	\$ 18,802,278	\$ 21,972,385	Fund Balances, End of Year - All Funds	\$ 19,217,366	\$ 13,144,222	\$ 9,895,111	(3,249,111)	(25)

#### KENAI PENINSULA BOROUGH SCHOOL DISTRICT

2021 - 2022 Budget General Fund Expenditure Summary by Function

Expenditure Summary by Function	Current 2020-21 Budget			2021-22 Budget
Instruction	\$	66,509,316	\$	52,164,050
Special Education Instruction		21,882,711		23,972,281
Special Education Support Services - Student		6,015,089		6,152,967
Support Services - Student		4,681,710		4,913,449
Support Services - Instruction		3,513,493		3,443,607
School Administration		6,585,487		6,088,767
School Administration Support Services		5,227,639		5,212,634
District Administration		1,334,086		1,419,763
District Administration Support Services		6,584,951		6,360,208
Operations and Maintenance of Plant		21,535,730		21,850,326
Student Activities		1,965,098		1,953,060
Transfer to Other Funds		750,000		550,000
Total General Fund Expenditures	\$	146,585,310	\$	134,081,112



# **GENERAL FUND**

# Districtwide Budget Summary by Object for Expense Accounts General Fund

Actual	Actual	Actual	Current				Difference Between 2020 -21 and	
Expenditures	Expenditures	Expenditures	Appropriation			Recommended	Revised 2019 -20	
2017-18	2018-19	2019-20	2020-21	Object	Description	2021-22	+(-)	PCT +(-)
\$ 155,000	\$ 169,900	\$ 179,696	\$ 183,290	3110	Superintendent	\$ 183,290	-	-
142,354	144,489	722	147,386	3120 3130	Assistant Superintendent - Certified	150,345	2,959	2.01
4,150,922 830,225	4,081,543 841,370	4,210,507 1,057,984	4,153,633 855,315	3140	Principal/Assistant Principal Director/Coordinator - Certified	3,813,601 756,053	(340,032) (99,262)	(8.19) (11.61)
39,817,146	39,720,796	38,676,699	40,124,814	3150	Teachers	34,671,899	(5,452,915)	(13.59)
630,511	627,557	458,049	687,677	3161	Extra-Duty Compensation Certified	687,677	-	-
126,617	170,479	94,078	52,397	3162	Emolument	33,347	(19,050)	(36.36)
1,575	3,350	4,725		3163	Prep Time		-	-
462,500 65,747	404,282 74,045	266,705 55,941	512,459 28,900	3171 3172	Substitute Certified w/Certificate Temporary Certified w/Certificate	500,045 2,500	(12,414) (26,400)	(2.42) (91.35)
349,936	395,909	414,566	177,820	3173	Long Term Substitute - Certified	175,000	(2,820)	(1.59)
3,632,070	3,670,718	3,818,563	3,759,257	3180	Specialists - Certified	3,830,594	71,337	1.90
209,002	246,973	349,796	236,950	3190	Leave - Certified	233,450	(3,500)	(1.48)
148,489	150,656	157,056	152,589	3211	Assistant Superintendent - Support	-	(152,589)	(100.00)
411,926	426,568 1.165.636	473,217	490,591	3212	Director/Coordinator Support	502,906	12,315	2.51
1,176,246 5,799,911	5,929,404	1,183,574 5,803,008	1,209,390 5,826,321	3220 3230	Specialist - Nurse Tutors/Aides	1,320,341 5,669,434	110,951 (156,887)	9.17 (2.69)
6,023,707	5,874,338	6,024,428	6,109,676	3240	Support Staff	5,711,396	(398,280)	(6.52)
2,938,482	2,871,785	2,824,219	2,978,183	3250	Maintenance/Custodians	2,958,522	(19,661)	(0.66)
4,817	2,378	3,431	-	3272	Activity Bus Driver	-	-	-
301,582	270,123	179,584	378,054	3291	Substitute - Support	366,548	(11,506)	(3.04)
418,132	420,626 46,013	356,076 21,801	342,043 5,000	3292 3293	Extra-Duty Compensation Support Long Term Substitute - Support	342,043 5,000	-	-
23,116 311,701	395,778	329,892	137,980	3293	Temporary Salaries - Support	127,003	(10,977)	(7.96)
126,737	93,870	92,194	40,308	3295	Overtime - Support	40,180	(128)	(0.32)
493,392	526,554	338,496	283,259	3296	Substitute Certified w/o Certificate	257,008	(26,251)	(9.27)
217,976	210,964	305,563	50,000	3300	Leave - Support	50,000	-	-
21,952,489	21,952,377	22,617,317	23,490,754	3511	Health Care Costs	22,201,983	(1,288,771)	(5.49)
114,061	108,559	95,610 66,142	99,155	3512	Life Insurance	91,572	(7,583)	(7.65)
57,698 673,791	40,252 668,885	664,527	98,970 720,101	3520 3541	Unemployment Insurance FICA Medicare (TRS)	91,572 638,246	(7,398) (81,855)	(7.47) (11.37)
1,353,236	1,340,693	1,327,262	1,427,896	3542	FICA Medicare (TRS)	1,373,163	(54,733)	(3.83)
6,177,928	6,198,156	6,053,082	6,276,832	3550	TRS Retirement	5,559,939	(716,893)	(11.42)
-	(626,972)	-	-	3558	TRS DC Forfeiture	-	-	-
7,664,800	8,421,856	9,174,109	8,973,675	3559	TRS On-Behalf	9,300,952	327,277	3.65
3,692,684	3,674,635	3,673,614	3,720,518	3560	PERS Retirement	3,591,775	(128,743)	(3.46)
737,438	(431,853) 1,360,827	1,561,023	- 1,652,681	3568 3569	PERS DC Forfeiture PERS On-Behalf	1,532,029	(120,652)	(7.30)
1,194,195	1,201,858	1,251,637	1,251,637	3631	Worker's Compensation	1,251,637	(120,052)	(7.30)
2,236,080	2,300,192	1,688,129	1,505,009	4100	Professional-Technical Service	1,022,894	(482,115)	(32.03)
63,743	88,527	95,790	97,132	4121	In Kind Professional -Technical Audit	97,132	-	-
69,203	129,208	175,181	100,000	4140	Professional-Technical Legal	100,000	-	-
2,735	2,875	2,015	3,900	4150	Professional -Technical Medical	3,900	-	-
58,738	55,659	33,708	65,322	4201 4202	Travel - Meals	72,025	6,703 11,182	10.26 5.36
193,963 301,467	195,128 282,618	157,764 188,124	208,557 258,784	4202	Travel - Mileage Travel - Other	219,739 313,126	54,342	21.00
318,567	244,349	166,043	152,104	4250	Student Travel	155,050	2,946	1.94
271,083	303,053	268,862	279,845	4310	Water And Sewage	272,313	(7,532)	(2.69)
147,766	149,094	147,958	139,832	4320	Garbage	139,542	(290)	(0.21)
39,139	36,188	39,622	40,226	4331	Postage	40,850	624	1.55
895,170	1,043,912	1,035,581	1,044,979	4332	Telephone	957,325	(87,654)	(8.39)
78,877 3,827,931	73,109 3.894.553	74,070 3,548,568	90,000 3,697,398	4350 4360	In Kind Utilities Electricity	90,000 3,598,377	(99,021)	(2.68)
1,432,540	1,360,728	1,434,931	1,321,488	4370	Natural/Bottled Gas	1,330,260	8,772	0.66
426,895	499,065	430,928	428,009	4380	Fuel For Heating	425,209	(2,800)	(0.65)
22,246	20,580	9,670	11,919	4401	Freight Costs	10,850	(1,069)	(8.97)
548,676	359,393	303,076	947,060	4402	Purchased Service	609,120	(337,940)	(35.68)
116,630	115,665	109,747	122,138	4403	In Kind Custodial	122,138	-	-
7,511,402 102,215	8,064,850 105,958	8,338,586 100,025	7,773,247 79,814	4404 4408	In Kind Maintenance Purchased Service - Copier	7,773,247 68,001	(11,813)	(14.80)
537,821	537,852	545,754	524,000	4410	Rental	527,765	3,765	0.72
434,705	579,592	312,286	421,880	4430	Repair & Maintenance Agreement	519,120	97,240	23.05
1,419,726	1,419,726	1,718,541	2,028,578	4450	Liability Insurance	2,028,578	-	-
	16,663	16,541	15,000	4490	Student Accident Insurance	15,000		-
2,604,697	2,731,696	4,173,621	4,276,242	4501	Supplies	3,548,722	(727,520)	(17.01)
127,030 736,781	126,266 894,632	121,267 898,883	143,970 820,971	4502 4503	Discretional Material Software	120,476 688,522	(23,494) (132,449)	(16.32) (16.13)
27,123	(37,894)	62,732	-	4560	Inventory Adjustment	-	(102,440)	(10.10)
28,495	30,527	22,406	29,625	4580	Gas And Oil	29,625	-	-
33,600	-	-	-	4850	Stipends	-	-	-
121,589	(16,574)	22,269	1,322,716	4901	Other Expenses	195,003	(1,127,713)	(85.26)
146,162	144,720	67,429	210,230	4902	Career Development	208,157	(2,073)	(0.99)
27,994 850	26,388 854	30,096 375	31,745	4903 4904	Professional Dues Physical Exam Reimbursement	27,666	(4,079)	(12.85)
6,000		3,000	6,000	4904	Moving Expenses	6,000	-	-
(265,492)	(287,168)	(259,474)	(380,478)	4950	Indirect Costs	(643,469)	(262,991)	-
83,209	236,840	125,497	65,019	5101	Equipment	17,500	(47,519)	(73.08)
1,329,135	897,058	1,873,543	1,317,538	5102	Equipment-Technology	800,299	(517,239)	(39.26)
850,000 \$ 130,503,630	750,000	864,420	750,000	5500	Transfer To Other	550,000	(200,000)	(26.67)
\$ 139,502,630	\$140,221,259	\$ 143,112,457	\$ 146,585,310		Fund Total	\$ 134,081,112	\$ (12,504,198)	(8.53)

#### Districtwide Budget Summary by Location for Expense Accounts General Fund

Page	Actual	Actual	Actual	Current			Difference Between 2020-21	
2751.661	Expenditures	Expenditures	Expenditures	Appropriation	Description	Recommended	Revised 2019-20	DCT .()
1,056,294								
3.20,84.97 4,040,644 3,851,976 6,506,021 80 Commerciations Program 6,223,167 (282,854) (4) 320,380 319,690 364,016 16,505,083 319,690 6 1,706,156 1,620,024 1,850,983 1,979,062 68 Fireweed Academy 1,756,381 (20,701) (11) 509,427 585,576 633,482 5 634,280 60 Horner Flieb 4,865,558 (233,000) (5) 5,518,283 5,402,267 5,057,819 2,216,280 11 Horner Middle 2,277,228 (44,728) (2) 2,445,1580 2,266,269 2,2616,280 11 Horner Middle 2,277,228 (44,728) (2) 2,445,1580 2,266,269 2,2616,280 11 Horner Middle 2,277,228 (44,728) (2) 2,445,1580 3,242,179 3,251,270 3,245,1580 3,242,179 3,245,1580								. ,
320,380 319,599 364,016 355,653 3C Cooper Landming 374,683 19,610 6 1,200,1247 585,876 633,482 634,208 68 Homer Flax 67,353 33,145 5 5,162,235 5,402,237 5,507,618 2,242,868 2,265,876 2,242,868 2,265,876 2,242,869 2,2					•			
1.706,156 1.620,024 1.850,063 1.979,062 6.814,083 5.904,27 5.855,876 6.33,485 5.518,283 5.402,827 5.657,819 5.207,864 6.81more Flet 6.673,33 3.145 5.518,283 5.402,827 5.657,819 5.207,864 6.81more Flet 6.81,819 4.11,419 4.22,020 4.81,189 4.11,419 4.22,020 4.81,189 4.11,419 4.22,020 4.81,189 4.11,419 4.22,020 4.81,189 4.11,419 4.22,020 4.81,189 4.11,419 4.22,020 4.81,189 4.11,419 4.22,020 4.81,189 4.11,419 4.22,020 4.81,189 4.11,419 4.22,020 4.81,189 4.11,419 4.22,020 4.81,189 4.11,419 4.22,020 4.81,189 4.11,419 4.22,020 4.81,189 4.11,419 4.22,020 4.81,189 4.11,419 4.22,020 4.22,040							, , ,	
590,427								
2.453,580					•		, , ,	
481,189 411,549 452,805 418,092 36 Hope 404,941 (13,151) (3) 361,181 467,786 821,309 776,622 56 Kachemak Selo 755,306 (20,686) (3) 3,441,118 3,422,739 3,531,575 3,743,077 65 Kaledoscope Charter 3,500,131 (242,946) (19) 1,435,003 4,144,108 4,438,409 4,410,682 48 K-Beach 3,732,043 (878,649) (19) 1,282,041 1,582,041 1,582,042 1,582,043 1	5,518,283	5,402,527	5,057,819	5,207,864	06 Homer High	4,968,558	(239,306)	
881,194   867,786   291,309   776,622   56 Kachemak Salo   756,936   (20,886)   (3)   3.441,118   3.422,739   3.531,575   3.743,077   65 Kaleidoscope Charler   3.500,131   (242,946)   (6)   4.135,203   4.144,168   4.434,869   4.610,692   4.610,69	2,453,580	2,666,699	2,614,930		13 Homer Middle		(44,726)	(2)
3.441,118							, , ,	
4,135,203						,	, , ,	
1,283,810 1,310,345 1,328,485 5,765,777 07 Kensi Central 1,376,069 149,915 12 5,683,111 5,552,230 5,585,468 5,765,77 07 Kensi Central 5,315,631 (260,946) (5) 4,042,03 3,767,051 4,285,643 427,600 15 Marathon School 63,932 21,172 50 1,425,014 1,439,041 4,433,65 3,442,014 367,949 330,376 37 Moose Pass 363,022 32,646 10 3,442,046 1,505,500 1,375,514 1,332,466 34 Nainvalak 1,442,324 108,838 4,789,558 4,883,334 4,789,558 4,883,334 4,777,658 10 Nikiski Jri57 4,143,254 (363,832) 1,375,514 3,374,646 3 Nainvalak 1,442,324 108,838 8,4789,558 4,883,334 4,789,558 4,883,334 4,789,558 4,374,44 3,701,516 3,233,015 3,241,514 3,241,516 3,233,015 3,241,514 3,241,516 3,233,015 3,241,514 3,241,516 3,233,015 3,241,514 3,241,516 3,233,015 3,241,514 3,241,516 3,233,015 3,241,514 3,241,516 3,233,015 3,241,514 3,241,516 3,233,015 3,241,514 3,241,516 3,233,015 3,241,514 3,241,516 3,233,015 3,241,516					•			
5.693,111         5,522,230         5,586,688         6,576,677         O'R Kenal Central         5,315,631         (260,946)         (9)           7.03,29         73,053         3,876,051         4,286,434         4,686,377         61 Kenal Middle         4,293,289         2(44,487)         (9)           7.03,29         73,053         26,673         42,760         15 Marathon School         63,932         21,172         50           3.60,239         341,544         367,949         330,376         37 Moose Pass         360,221         32,646         10           1.402,096         5,099,698         5,253,147         50,330,301         53 Monathin We         4,952,118         (80,973)         (2)           4,789,556         4,888,304         4,686,822         4,727,688         10 Nikskii Jufs         4,144,266         (582,832)         (12)           1,148,819         1,143,000         1,011,200         1,011,200         1,011,200         2,011,200         2,011,200         3,011,200         3,011,200         3,011,200         3,011,200         3,011,200         3,011,200         3,011,200         3,011,200         3,011,200         3,011,200         3,011,200         3,011,200         3,011,200         3,011,200         3,011,200         3,011,200 <t< td=""><td></td><td></td><td></td><td></td><td></td><td></td><td></td><td></td></t<>								
4,084,203   3,876,051   4,265,643   4,265,765   11 Kenal Middle   4,239,289   (424,487)   (9)								
70,329							, , ,	
1,425,014								
360,239 341,544 367,949 330,376 37 Moose Pass 363,022 32,646 10 1,402,096 5,508,088 5,505,3147 5,033,091 51 Mountain View 4,952,118 (80,973) (2) 1,402,096 1,508,590 1,375,514 1,332,486 34 Nanwalek 1,442,324 109,838 8 4,888,304 4,696,828 4,776,581 10,148,148 11,448,148 11,448,000 1,101,066 823,412 38,142,144 3,701,512 3,203,013 52 Nikiski Joffs 2,474,342 (469,581) (14) 1,148,819 1,144,000 1,101,066 823,412 38 Nikolaevsk 725,185 (97,957) (12) 1,872,583 (18) 1,148,819 1,144,000 1,101,066 823,142 38 Nikolaevsk 725,185 (97,957) (12) 1,872,583 (18) 1,148,819 1,143,000 1,101,066 823,142 38 Nikolaevsk 725,185 (97,957) (12) 1,872,583 (18) 1,148,819 1,143,000 1,149,971 1,800,725 (2) Ninlichik 1,458,100 (342,625) (19) 1,770,649 682,700 743,994 750,689 40 Port Graham 740,557 (10,132) (1) 1,138,721 1,105,623 1,096,029 1,101,818 49 Razofolna 740,557 (10,132) (1) 3,600,613 3,772,345 4,201,512 4,053,863 3Pet Mark 10,148,819 1,148,910 (32,788) (8) 908,811 876,578 829,420 830,000 16 Rive City Academy 895,478 62,478 8 2,597,800 (2,700,865 2,165,271 2,370,392 (8) Seward High 1,860,461 (509,331) (22,170,101,101,101,101,101,101,101,101,101								
4,92,068 5,069,688 5,265,147 5,033,091 51 Mountain View 4,852,118 (80,973) (2) 1,402,096 1,508,590 1,375,514 1,332,486 34 Nanwalek 1,442,324 109,838 8 4,789,558 4,888,304 4,898,628 4,727,658 10 Nikiski Jn/Fs 4,144,826 (582,832) (12) 1,414,826 1,143,000 1,011,086 823,142 3,033,311 3,342,134 3,701,512 3,203,013 52 Nikiski North Star 2,743,432 (459,881) (14) 1,488,819 1,143,000 1,011,086 823,142 38 Nikolaevsk 725,185 (97,957) (12) 2,786,030 2,810,285 1,149,971 8,007,725 (22) Nillichik 1,468,100 (342,825) (19) 2,786,030 2,810,285 3,117,485 2,958,363 33 Paul Banks 2,996,831 37,468 1 1,705,649 682,700 74,394 750,889 40 Port Graham 740,557 (10,132) (1) 1,138,721 1,105,623 1,096,029 1,100,818 49 Razdolna 1,052,781 (48,037) (4) 1,138,721 1,105,623 1,096,029 1,100,818 49 Razdolna 1,052,781 (48,037) (4) 1,138,721 1,105,623 1,096,029 1,100,818 49 Razdolna 1,052,781 (48,037) (4) 2,577,800 2,700,865 2,652,71 2,370,332 08 Seward High 1,880,461 (509,931) (22) 1,710,316 1,555,599 1,587,771 1,783,525 14 Seward Middle 1,489,807 (203,718) (16) 3,570,815 3,503,862 3,737,422 3,546,621 4 Solidona High 2,389,100 2,486,710 2,517,742 3,546,621 4 Solidona High 2,389,100 2,486,710 2,517,742 3,546,621 4 Solidona High 2,389,100 2,486,710 2,517,742 4,517,742 4,566,816 1,397,839 1,378,122 7,524,67 689,911 733,030 1,378,139 1,398,139 1,398,139 1,378,139 1,3					•			
1,402,096 1,506,590 1,375,514 1,332,486 34 Nanwalek 1,442,324 109,838 8 4,789,558 4,888,304 4,596,628 4,776,568 10,100,100,100,100,100,100,100,100,100,								
3,633,311 3,542,134 3,701,512 3,203,013 52 Nikiski North Star 2,743,432 (459,581) (14) 1,148,819 1,143,000 1,011,006 83,2142 38 Nikolaevsk 7,25,185 (97,557) (12) 1,872,853 1,870,250 1,914,971 1,800,725 02 Ninilohik 1,488,100 (342,625) (19) 2,786,030 2,810,285 3,174,85 2,958,363 33 Paul Banks 2,295,831 37,468 1 705,649 (82,700 743,994 750,689 40 Port Graham 740,557 (10,132) (1) 1,138,721 1,105,623 1,006,029 1,100,818 49 Razoloha 1,052,781 (48,037) (4) 3,680,613 3,772,246 4,201,512 4,053,863 46 Redoubt 3,725,980 (327,883) (8) 908,811 876,578 829,420 833,000 16 River City Academy 895,478 62,478 8 2,557,800 2,700,855 2,155,271 2,370,392 08 Seward High 1,860,461 (509,331) (22) 1,710,316 1,655,569 1,557,771 1,783,525 14 Seward Middle 1,499,807 (293,718) (16) 5,124,940 4,986,275 5,123,356 4,880,83 12 Styrlew Middle 4,404,737 (475,346) (10) 3,520,815 3,503,852 3,737,422 3,546,621 43 Soldotha Eliem 3,425,964 (120,657) (3) 6,876,637 6,922,699 8,019,81 7,999,837 09 Soldotha High 2,393,100 2,486,710 2,664,246 2,517,742 - 175 (304),844 486,254 (245),744 2 - 175 (304),844 486,254 (245),744 2 - 175 (304),844 486,254 (245),744 2 - 175 (304),844 486,254 (245),744 2 - 175 (304),844 486,254 (245),744 2 - 175 (304),844 486,254 (245),845	1,402,096	1,508,590		1,332,486	34 Nanwalek		109,838	
1,148,819	4,789,558	4,888,304	4,698,628	4,727,658	10 Nikiski Jr/Sr	4,144,826	(582,832)	(12)
1,872,853	3,633,311	3,542,134	3,701,512	3,203,013	52 Nikiski North Star	2,743,432	(459,581)	(14)
2,786,030	1,148,819	1,143,000				725,185	(97,957)	
705,649 682,700 743,994 750,689 40 Port Graham 740,557 (10,132) (1) 1,138,721 1,105,623 1,096,029 1,100,818 49 Razdolna 1,052,781 (48,037) (4) 3,680,613 3,772,345 4,201,512 4,053,863 48 Radoubt 3,725,990 (327,883) (8) 908,811 878,578 829,420 833,000 16 River City Academy 895,478 62,478 8 2,597,800 2,700,865 2,165,271 2,370,392 08 Seward High 1,860,461 (509,931) (22) 1,710,316 1,655,569 1,597,771 1,783,525 14 Seward Middle 4,404,737 (475,346) (10) 3,520,815 3,503,852 3,737,422 3,546,621 43 Soldotha Elem 3,425,964 (120,657) (3) 3,520,815 3,503,852 3,737,422 3,546,621 43 Soldotha Elem 3,425,964 (120,657) (3) 2,394,194 2,339,100 2,486,710 2,518,144 64 Soldotha Montessori Charter 2,469,605 (182,209) (7) 2,646,246 2,517,742 - 17 Soldotha Prep			, ,					(19)
1,138,721						, ,		
3,660,613 3,772,345 4,201,512 4,053,863 46 Redoubt 3,725,980 (327,883) (8) 908,811 878,678 829,420 833,000 16 River City Academy 885,478 62,478 8 2,597,800 2,700,865 2,165,271 2,370,392 08 Seward High 1,860,461 (509,931) (22) 1,710,316 1,655,669 1,587,771 1,733,525 14 Seward Middle 1,489,807 (233,718) (16) 5,124,940 4,996,275 5,123,556 4,880,083 12 Skyview Middle 4,404,737 (475,346) (10) 3,520,815 3,503,852 3,737,422 3,546,621 43 Soldotna Elem 3,425,964 (120,657) (3) 6,876,637 6,922,699 8,109,081 7,999,837 09 Soldotna High 7,302,382 (688,455) (9) 2,394,194 2,339,100 2,486,710 2,651,814 64 Soldotna Montessori Charter 2,469,605 (182,209) (7) 2,464,246 2,517,742							, , ,	
908,811 878,578 829,420 833,000 16 River City Academy 895,478 62,478 8 2,597,800 2,709,865 2,165,271 2,370,392 08 Seward High 1,860,461 (509,931) (22) 1,710,316 1,655,569 1,587,771 1,783,525 14 Seward Middle 1,489,807 (293,718) (16) 5,124,940 4,986,275 5,123,356 4,880,083 12 Skyview Middle 4,404,737 (475,346) (10) 3,520,815 3,503,852 3,737,422 3,546,621 43 Soldotna Elem 3,425,964 (120,657) (3) 6,876,637 6,922,699 8,019,081 7,990,837 09 Soldotna High 7,302,382 (688,455) (9) 2,394,194 2,339,100 2,466,710 2,661,814 64 Soldotna Montessori Charter 2,469,605 (182,209) (7) 2,646,246 2,517,742 - 17 Soldotna Prep							, , ,	
2,597,800 2,700,865 2,166,271 2,370,392 08 Seward High 1,860,461 (509,931) (22) 1,710,316 1,655,569 1,587,771 1,783,525 14 Seward Middle 1,489,807 (293,718) (16) 5,124,940 4,996,275 5,123,356 4,880,083 12 Skyrlew Middle 4,404,737 (475,346) (10) 3,520,815 3,503,852 3,737,422 3,546,621 4 Soldotha High 7,302,382 (688,455) (9) 2,394,194 2,339,100 2,486,710 2,651,814 64 Soldotha High 7,302,382 (688,455) (9) 2,394,194 2,339,100 2,486,710 2,651,814 64 Soldotha Mintessori Charter 2,469,605 (182,209) (7) 2,462,462 2,517,742 - 17 Soldotha Prep 2,459,465 2,389,599 2,321,508 2,286,278 44 Sterling 2,084,885 (201,393) (9) 913,094 998,444 836,097 998,087 03 Susan B. English 939,267 31,180 3 791,282 762,457 689,911 733,036 01 Tebughna 656,356 (76,680) (10) 2,143,582 2,054,713 1,978,198 1,937,582 45 Tustumena 1,739,958 (197,624) (10) 1,540,391 1,481,081 1,427,424 1,658,961 53 Voznesenka 1,851,798 192,837 12 3,009,015 3,243,399 3,278,201 3,225,579 50 West Homer 3,138,172 (87,407) (3) 2,902,921 2,918,112 2,825,113 2,795,780 42 William H. Seward Elem 2,736,659 (59,121) (2) 396,110 432,012 475,979 32,385 70 Board of Education 381,781 59,396 18 479,638 492,244 386,383 388,520 71 Superintendent 391,876 3,356 1 1,526,972 1,547,367 1,738,725 1,675,419 72 Asst Supt Instructional Services - (1,675,419) (100) 501,150 552,527 239,066 551,807 303,516 75 Planning and Operations 574,790 271,274 89 336,341 265,039 265,876 303,516 75 Planning and Operations 574,790 271,274 89 336,343 3,987,894 4,220,804 3,963,309 41,159,246 881,511 79 Flenching and Operations 916,429 (201,439,99) 41,159,246 881,511 79 Flenching and Operations 916,429 (201,439,99) 41,159,246 881,511 79 Flenching and Operations 916,429 (201,439,99) 41,159,246 881,511 79 Flenching and Operations 916,429 (207,712,714 89 399,505 644,392 1,159,246 881,511 79 Flenching and Operations 916,429 (207,712,714 89 399,505 644,392 1,159,246 881,511 79 Flenching and Operations 916,421 (481,339) 34,444 (481,339) 34,444 (481,339) 34,444 (481,339) 34,444 (481,339) 34,444 (481,339) 34,								
1,710,316 1,655,569 1,587,771 1,783,525 14 Seward Middle 1,489,807 (293,718) (16) 5,124,940 4,986,275 5,123,356 4,880,083 12 Skyview Middle 4,404,737 (475,346) (10) 3,520,815 3,503,852 3,737,422 3,546,621 43 Soldotna Elem 3,425,964 (120,657) (3) 6,676,637 6,922,699 8,019,081 7,990,837 09 Soldotna High 7,302,382 (688,455) (9) 2,394,194 2,399,100 2,486,710 2,651,814 64 Soldotna Montessori Charter 2,469,605 (182,209) (7) 2,646,246 2,517,742 - 17 Soldotna Montessori Charter 2,469,605 (182,209) (7) 2,646,246 2,517,742 - 17 Soldotna Montessori Charter 2,469,605 (182,209) (7) 2,646,246 2,517,742 - 17 Soldotna Montessori Charter 2,469,605 (182,209) (7) 2,945,946 2,389,599 2,321,508 2,286,278 44 Sterling 2,084,885 (201,393) (9) 913,094 968,444 836,097 998,087 03 Susan B. English 939,267 31,180 3 791,282 762,457 689,911 733,036 11 Tebughna 666,356 (76,680) (10) 1,540,391 1,481,081 1,427,424 1,658,961 53 Voznesenka 1,851,798 192,837 12 3,009,015 3,243,399 3,278,201 3,225,579 50 West Homer 3,138,172 (87,407) (3) 2,902,921 2,918,112 2,255,113 2,795,780 42 William H. Seward Elem 2,736,659 (59,121) (2) 396,110 432,012 475,979 322,385 70 Board of Education 381,781 59,396 18 479,638 492,244 386,383 388,520 71 Superintendent 391,876 3,356 1 1,526,972 1,547,367 1,738,725 1,675,419 77 2,8st Supt Instruction 520,624 (31,181) (6) 865,818 882,104 987,048 864,998 74 71,565,039 285,876 303,516 75 Planning and Operations 574,790 271,274 89 836,345 743,695 823,429 754,901 76 Purchasing/Warehouse 804,890 49,989 7 946,227 976,203 1,051,504 1,334,548 77 Purchasing/Warehouse 804,890 49,989 7 7 77 Purchasing/Warehouse 804,890 49,899 7 7 77 Purchasing/Warehouse 804,890 49,9				,				
5,124,940         4,986,275         5,123,356         4,880,083         12 Skyview Middle         4,404,737         (475,346)         (10)           3,520,816         3,503,852         3,737,422         3,546,621         43 Solotona Elem         3,425,964         (120,657)         (3)           6,876,637         6,922,699         8,019,081         7,990,837         09 Soldotna High         7,302,382         (688,455)         (9)           2,946,246         2,517,742         -         -         17 Soldotna Minetssori Charter         2,469,605         (182,209)         (7)           2,459,465         2,389,599         2,321,508         2,286,278         44 Sterling         2,084,885         (201,393)         (9)           913,094         968,444         336,097         98,087         03 Susan B. English         939,267         31,180         3           2,143,582         2,054,713         1,978,198         1,937,582         45 Tustumena         1,739,958         (19,624)         (10)           2,143,582         2,054,713         1,978,198         1,937,582         45 Tustumena         1,739,958         (19,624)         (10)           2,143,583         1,481,081         1,427,424         1,658,961         53 Voznesenka         1,851,798					•			
3,520,815 3,503,852 3,737,422 3,546,621 43 Soldotna Ellem 3,425,964 (120,657) (3) 6,876,637 6,922,699 8,019,081 7,990,837 09 Soldotna High 7,302,382 (688,455) (9) 2,394,194 2,339,100 2,486,710 2,551,814 64 Soldotna Montessori Charter 2,469,605 (182,209) (7) 2,646,246 2,517,742 - 17 Soldotna Prep - 2 - 2,459,465 2,389,599 2,321,508 2,286,278 44 Sterling 2,084,885 (201,393) (9) 913,094 968,444 836,097 908,087 03 Susan B. English 939,267 31,180 3 791,282 762,457 889,911 733,036 01 Tebughna 656,356 (76,680) (10) 2,143,582 2,054,713 1,978,198 1,937,582 45 Tustumena 1,739,958 (197,624) (10) 1,540,391 1,481,081 1,427,424 1,658,961 53 Voznesenka 1,851,798 192,837 12 3,009,015 3,243,399 3,278,201 3,225,579 50 West Homer 3,138,172 (87,407) (3) 2,902,921 2,918,112 2,825,113 2,795,780 42 William H. Seward Elem 2,736,659 (59,121) (2) 396,110 432,012 475,979 322,385 70 Board of Education 381,781 59,396 18 479,638 492,244 386,383 388,520 71 Superintendent 391,876 3,356 1 1,526,972 1,547,367 1,738,725 1,675,419 72 Asst Supt Instructional Services (1,675,419) 100 501,150 552,527 239,066 551,805 73 Asst Supt Instruction 520,624 (31,181) (6) 865,818 882,104 997,048 864,998 74 Director Fiscal Services 1,130,316 265,318 31 203,411 265,039 285,876 303,516 75 Planning and Operations 574,790 271,274 89 836,345 743,695 823,429 754,901 76 Purchasing/Warehouse 804,890 49,989 7 946,227 976,203 1,051,504 1,334,548 77 Director Human Resources 1,377,407 42,859 3 2,2772,837 2,268,512 2,550,856 2,548,968 78 Director Human Resources 1,377,407 42,859 3 3,987,894 4,220,804 3,963,309 4,121,899 81 Student Support Services 5,582,251 33,283 1 1,566,4700 1,391,516 896,625 1,397,810 84 Curriculum 915,627 493,156 117 (20) 17,565,111 18,208,271 20,773,250 21,130,192 292,514 86 Elementary Education 915,867 493,156 117 (20) 17,565,111 18,208,271 20,773,250 21,130,192 292,514 86 Elementary Education 915,867 493,156 117 44,810,81 42,47,689 330,128 516,548 578,229 87 DW - Health Services 626,902 48,673 8 - 44,873,88 - 44,873,88 - 44,873,88 - 44,873,88 - 44,87							, , ,	
6,876,637 6,922,699 8,019,081 7,990,837 09 Soldotna Hilgh 7,302,382 (688,455) (9) 2,394,194 2,339,100 2,486,710 2,651,814 64 Soldotna Montesori Charter 2,469,605 (182,209) (7) 2,646,246 2,517,742 - 17 Soldotna Prep								
2,384,194								
2,646,246         2,517,742         -         -         17 Soldotha Prep         -         <					•			
913,094 968,444 836,097 908,087 03 Susan B. English 939,267 31,180 3 791,282 762,457 689,911 733,036 01 Tebughna 656,356 (76,680) (10) (2,143,582 2,054,713 1,978,198 1,937,582 45 Tustumena 1,739,958 (197,624) (10) 1,540,391 1,481,081 1,427,424 1,658,961 53 Voznesenka 1,851,798 192,837 12 3,009,015 3,243,399 3,278,201 3,225,579 50 West Homer 3,138,172 (87,407) (3) 2,902,921 2,918,112 2,825,113 2,795,780 42 William H. Seward Elem 2,736,659 (59,121) (2) (2) (3) (479,638 492,244 386,383 388,520 71 Superintendent 391,876 3,356 1 1,526,972 1,547,367 1,738,725 1,675,419 72 Asst Supt Instructional Services - (1,675,419) (100) 501,150 552,527 239,066 551,805 73 Asst Supt Instruction 520,624 (31,181) (6) 865,818 882,104 987,048 864,998 74 Director Fiscal Services 1,130,316 265,318 31 203,411 265,039 285,876 303,516 75 Planning and Operations 574,790 271,274 89 836,345 743,695 823,429 754,901 76 Purchasing/Warehouse 804,890 49,989 7 946,227 976,203 1,051,504 1,334,548 77 Director Human Resources 1,377,407 42,859 3 2,2728,337 2,268,512 2,550,856 2,548,968 78 Director Human Resources 1,377,407 42,859 3 2,272,837 2,268,512 2,550,856 2,548,968 78 Director Human Resources 1,377,407 42,859 3 3,987,894 4,220,804 3,963,309 4,121,899 81 Student Support Services 3,997,607 (124,292) (3) 4,159,546 881,511 79 E-Rate Program 594,299 (287,212) (33) 3,987,894 4,220,804 3,963,309 4,121,899 81 Student Support Services 3,997,607 (124,292) (3) 4,159,546 886,625 1,397,810 84 Curriculum 916,421 (481,389) (34) 623,811 632,995 926,688 415,771 85 Secondary Education 766,223 473,709 162 247,369 330,128 516,548 578,229 87 DW - Health Services 626,902 48,673 8 60 Lnallocated 285,771 (127,847) (31) 61 Lagran 413,618 96 Unallocated 285,771 (127,847) (31)	2,646,246		-	-	17 Soldotna Prep	-	-	-
791,282         762,457         689,911         733,036         01 Tebughna         656,356         (76,680)         (10)           2,143,582         2,054,713         1,978,198         1,937,552         45 Tustumena         1,739,958         (197,624)         (10)           1,540,391         1,481,081         1,427,424         1,668,961         53 Voznesenka         1,851,798         192,837         12           3,009,015         3,243,399         3,278,201         3,225,579         50 West Homer         3,138,172         (87,407)         (3)           2,902,921         2,918,112         2,825,113         2,795,780         42 William H. Seward Elem         2,736,659         (59,121)         (2)           396,110         432,012         475,979         322,385         70 Board of Education         381,781         59,396         18           479,638         492,244         386,383         388,520         71 Superintendent         391,876         3,356         1           1,526,972         1,547,367         1,738,725         1,675,419         72 Asst Supt Instruction         520,624         (31,181)         (6)           865,818         882,104         987,048         864,998         74 Director Fiscal Services         1,130,316         26	2,459,465	2,389,599	2,321,508	2,286,278	44 Sterling	2,084,885	(201,393)	(9)
2,143,582         2,054,713         1,978,198         1,937,582         45 Tustumena         1,739,958         (197,624)         (10)           1,540,391         1,481,081         1,427,424         1,658,961         53 Voznesenka         1,851,798         192,837         12           3,009,015         3,243,399         3,278,201         3,225,579         50 West Homer         3,138,172         (87,407)         (3)           2,902,921         2,918,112         2,825,113         2,795,780         42 William H. Seward Elem         2,736,659         (59,121)         (2)           396,110         432,012         475,979         322,385         70 Board of Education         381,781         59,396         18           479,638         492,244         386,383         388,520         71 Superintendent         391,876         3,356         1           1,526,972         1,547,367         1,738,725         1,675,419         72 Asst Supt Instruction         520,624         (31,181)         (6)           865,818         882,104         987,048         864,998         74 Director Fiscal Services         1,130,316         265,318         31           203,411         265,039         285,876         303,516         75 Planning and Operations         574,790					•		31,180	
1,540,391         1,481,081         1,427,424         1,658,961         53 Voznesenka         1,851,798         192,837         12           3,009,015         3,243,399         3,278,201         3,225,579         50 West Homer         3,138,172         (87,407)         (3)           2,902,921         2,918,112         2,825,113         2,795,780         42 William H. Seward Elem         2,736,659         (59,121)         (2)           396,110         432,012         475,979         322,385         70 Board of Education         381,781         59,396         18           479,638         492,244         368,383         388,520         71 Superintendent         391,876         3,356         1           501,150         552,527         239,066         551,805         73 Asst Supt Instruction         520,624         (31,181)         (6)           865,818         882,104         987,048         864,998         74 Director Fiscal Services         1,130,316         265,318         31           203,411         265,039         285,876         303,516         75 Planning and Operations         574,790         271,274         89           836,345         743,695         823,429         754,901         76 Purchasing/Warehouse         804,890         4					•			
3,009,015 3,243,399 3,278,201 3,225,579 50 West Homer 3,138,172 (87,407) (3) 2,902,921 2,918,112 2,825,113 2,795,780 42 William H. Seward Elem 2,736,659 (59,121) (2)   396,110 432,012 475,979 322,385 70 Board of Education 381,781 59,396 18 479,638 492,244 386,383 388,520 71 Superintendent 391,876 3,356 1 1,526,972 1,547,367 1,738,725 1,675,419 72 Asst Supt Instructional Services - (1,675,419) (100) 501,150 552,527 239,066 551,805 73 Asst Supt Instruction 520,624 (31,181) (6) 865,818 882,104 987,048 864,998 74 Director Fiscal Services 1,130,316 265,318 31 203,411 265,039 285,876 303,516 75 Planning and Operations 574,790 271,274 89 836,345 743,695 823,429 754,901 76 Purchasing/Warehouse 804,890 49,989 7 946,227 976,203 1,051,504 1,334,548 77 Director Human Resources 1,377,407 42,859 3 2,272,837 2,268,512 2,550,856 2,548,968 78 Director Information Services 2,582,251 33,283 1 892,905 644,392 1,159,246 881,511 79 E-Rate Program 594,299 (287,212) (33) 3,987,894 4,220,804 3,963,309 4,121,899 81 Student Support Services 3,997,607 (124,292) (3) 3,987,894 4,220,804 3,963,309 4,121,899 81 Student Support Services 16,960,048 (4,170,144) (20) 1,364,700 1,391,516 896,625 1,397,810 84 Curriculum 916,421 (481,389) (34) 623,811 632,995 926,688 422,711 85 Secondary Education 915,867 493,156 117 648,487 637,990 451,952 292,514 86 Elementary Education 766,223 473,709 162 247,369 330,128 516,548 578,229 87 DW - Health Services 626,902 48,673 8 247,369 330,128 516,548 578,229 87 DW - Health Services 626,902 48,673 8 247,369 330,128 516,548 578,229 87 DW - Health Services 626,902 48,673 8 - 415,618 5 Planning and Decaded 285,771 (127,847) (31)							, , ,	. ,
2,902,921         2,918,112         2,825,113         2,795,780         42 William H. Seward Elem         2,736,659         (59,121)         (2)           396,110         432,012         475,979         322,385         70 Board of Education         381,781         59,396         18           479,638         492,244         386,383         388,520         71 Superintendent         391,876         3,356         1           1,526,972         1,547,367         1,738,725         1,675,419         72 Asst Supt Instructional Services         -         (1,675,419)         (100)           501,150         552,527         239,066         551,805         73 Asst Supt Instruction         520,624         (31,181)         (6)           865,818         882,104         987,048         864,998         74 Director Escal Services         1,130,316         265,318         31           203,411         265,039         285,876         303,516         75 Planning and Operations         574,790         271,274         89           836,345         743,695         823,429         754,901         76 Purchasing/Warehouse         804,890         49,989         7           946,227         976,203         1,051,504         1,334,548         77 Director Human Resources         1,								
396,110 432,012 475,979 322,385 70 Board of Education 381,781 59,396 18 479,638 492,244 386,383 388,520 71 Superintendent 391,876 3,356 1 1,526,972 1,547,367 1,738,725 1,675,419 72 Asst Supt Instructional Services - (1,675,419) (100) 501,150 552,527 239,066 551,805 73 Asst Supt Instruction 520,624 (31,181) (6) 865,818 882,104 987,048 864,998 74 Director Fiscal Services 1,130,316 265,318 31 203,411 265,039 285,876 303,516 75 Planning and Operations 574,790 271,274 89 836,345 743,695 823,429 754,901 76 Purchasing/Warehouse 804,890 49,989 7 946,227 976,203 1,051,504 1,334,548 77 Director Human Resources 1,377,407 42,859 3 2,272,837 2,268,512 2,550,856 2,548,968 78 Director Information Services 2,582,251 33,283 1 892,905 644,392 1,159,246 881,511 79 E-Rate Program 594,299 (287,212) (33) 3,987,894 4,220,804 3,963,309 4,121,899 81 Student Support Services 3,997,607 (124,292) (3) 3,987,894 4,220,804 3,963,309 4,121,899 81 Student Support Services 3,997,607 (124,292) (3) 17,565,111 18,208,271 20,773,250 21,130,192 83 DW - Services 16,960,048 (4,170,144) (20) 1,364,700 1,391,516 896,625 1,397,810 84 Curriculum 916,421 (481,389) (34) 623,811 632,995 926,688 422,711 85 Secondary Education 915,867 493,156 117 648,487 637,990 451,952 292,514 86 Elementary Education 766,223 473,709 162 247,369 330,128 516,548 578,229 87 DW - Health Services 626,902 48,673 8 2 413,618 96 Unallocated 285,771 (127,847) (31)								
479,638         492,244         386,383         388,520         71 Superintendent         391,876         3,356         1           1,526,972         1,547,367         1,738,725         1,675,419         72 Asst Supt Instructional Services         -         (1,675,419)         (100)           501,150         552,527         239,066         551,805         73 Asst Supt Instruction         520,624         (31,181)         (6)           865,818         882,104         987,048         864,998         74 Director Fiscal Services         1,130,316         265,318         31           203,411         265,039         285,876         303,516         75 Planning and Operations         574,790         271,274         89           836,345         743,695         823,429         754,901         76 Purchasing/Warehouse         804,890         49,989         7           946,227         976,203         1,051,504         1,334,548         77 Director Human Resources         1,377,407         42,859         3           2,272,837         2,268,512         2,550,856         2,548,968         78 Director Information Services         2,582,251         33,283         1           892,905         644,392         1,159,246         881,511         79 E-Rate Program <td< td=""><td>2,902,921</td><td>2,910,112</td><td>2,023,113</td><td>2,793,760</td><td>42 William H. Seward Elem</td><td>2,730,039</td><td>(59,121)</td><td>(2)</td></td<>	2,902,921	2,910,112	2,023,113	2,793,760	42 William H. Seward Elem	2,730,039	(59,121)	(2)
479,638         492,244         386,383         388,520         71 Superintendent         391,876         3,356         1           1,526,972         1,547,367         1,738,725         1,675,419         72 Asst Supt Instructional Services         -         (1,675,419)         (100)           501,150         552,527         239,066         551,805         73 Asst Supt Instruction         520,624         (31,181)         (6)           865,818         882,104         987,048         864,998         74 Director Fiscal Services         1,130,316         265,318         31           203,411         265,039         285,876         303,516         75 Planning and Operations         574,790         271,274         89           836,345         743,695         823,429         754,901         76 Purchasing/Warehouse         804,890         49,989         7           946,227         976,203         1,051,504         1,334,548         77 Director Human Resources         1,377,407         42,859         3           2,272,837         2,268,512         2,550,856         2,548,968         78 Director Information Services         2,582,251         33,283         1           892,905         644,392         1,159,246         881,511         79 E-Rate Program <td< td=""><td>396 110</td><td>432 012</td><td>475 979</td><td>322 385</td><td>70 Board of Education</td><td>381 781</td><td>59 396</td><td>18</td></td<>	396 110	432 012	475 979	322 385	70 Board of Education	381 781	59 396	18
1,526,972         1,547,367         1,730,725         1,675,419         72 Asst Supt Instructional Services         -         (1,675,419)         (100)           501,150         552,527         239,066         551,805         73 Asst Supt Instruction         520,624         (31,181)         (6)           865,818         882,104         987,048         864,998         74 Director Fiscal Services         1,130,316         265,318         31           203,411         265,039         285,876         303,516         75 Planning and Operations         574,790         271,274         89           836,345         743,695         823,429         754,901         76 Purchasing/Warehouse         804,890         49,989         7           946,227         976,203         1,051,504         1,334,548         77 Director Human Resources         1,377,407         42,859         3           2,272,837         2,268,512         2,550,856         2,548,968         78 Director Information Services         2,582,251         33,283         1           892,905         644,392         1,159,246         881,511         79 E-Rate Program         594,299         (287,212)         (33)           3,987,894         4,220,804         3,963,309         4,121,899         81 Student Support				,				
865,818         882,104         987,048         864,998         74 Director Fiscal Services         1,130,316         265,318         31           203,411         265,039         285,876         303,516         75 Planning and Operations         574,790         271,274         89           836,345         743,695         823,429         754,901         76 Purchasing/Warehouse         804,890         49,989         7           946,227         976,203         1,051,504         1,334,548         77 Director Human Resources         1,377,407         42,859         3           2,272,837         2,268,512         2,550,856         2,548,968         78 Director Information Services         2,582,251         33,283         1           892,905         644,392         1,159,246         881,511         79 E-Rate Program         594,299         (287,212)         (33)           3,987,894         4,220,804         3,963,309         4,121,899         81 Student Support Services         3,997,607         (124,292)         (3)           17,565,111         18,208,271         20,773,250         21,130,192         83 DW - Services         16,960,048         (4,170,144)         (20)           1,364,700         1,391,516         896,625         1,397,810         84 Curriculum<		,				-		
203,411     265,039     285,876     303,516     75 Planning and Operations     574,790     271,274     89       836,345     743,695     823,429     754,901     76 Purchasing/Warehouse     804,890     49,989     7       946,227     976,203     1,051,504     1,334,548     77 Director Human Resources     1,377,407     42,859     3       2,272,837     2,268,512     2,550,856     2,548,968     78 Director Information Services     2,582,251     33,283     1       892,905     644,392     1,159,246     881,511     79 E-Rate Program     594,299     (287,212)     (33)       3,987,894     4,220,804     3,963,309     4,121,889     81 Student Support Services     3,997,607     (124,292)     (3)       -     -     269,668     415,771     82 Schools and Compliance     -     (415,771)     (100)       17,565,111     18,208,271     20,773,250     21,130,192     83 DW - Services     16,960,048     (4,170,144)     (20)       1,364,700     1,391,516     896,625     1,397,810     84 Curriculum     916,421     (481,389)     (34)       623,811     632,995     926,688     422,711     85 Secondary Education     915,867     493,156     117       648,487     637,990     4	501,150	552,527	239,066	551,805	73 Asst Supt Instruction	520,624	(31,181)	(6)
836,345         743,695         823,429         754,901         76 Purchasing/Warehouse         804,890         49,989         7           946,227         976,203         1,051,504         1,334,548         77 Director Human Resources         1,377,407         42,859         3           2,272,837         2,268,512         2,550,856         2,548,968         78 Director Information Services         2,582,251         33,283         1           892,905         644,392         1,159,246         881,511         79 E-Rate Program         594,299         (287,212)         (33)           3,987,894         4,220,804         3,963,309         4,121,899         81 Student Support Services         3,997,607         (124,292)         (3)           -         -         269,668         415,771         82 Schools and Compliance         -         (415,771)         (100)           17,565,111         18,208,271         20,773,250         21,130,192         83 DW - Services         16,960,048         (4,170,144)         (20)           1,364,700         1,391,516         896,625         1,397,810         84 Curriculum         916,421         (481,389)         (34)           623,811         632,995         926,688         422,711         85 Secondary Education	865,818	882,104	987,048	864,998	74 Director Fiscal Services	1,130,316	265,318	31
946,227         976,203         1,051,504         1,334,548         77 Director Human Resources         1,377,407         42,859         3           2,272,837         2,268,512         2,550,856         2,548,968         78 Director Information Services         2,582,251         33,283         1           892,905         644,392         1,159,246         881,511         79 E-Rate Program         594,299         (287,212)         (33)           3,987,894         4,220,804         3,963,309         4,121,899         81 Student Support Services         3,997,607         (124,292)         (3)           -         -         269,668         415,771         82 Schools and Compliance         -         (415,771)         (100)           17,565,111         18,208,271         20,773,250         21,130,192         83 DW - Services         16,960,048         (4,170,144)         (20)           1,364,700         1,391,516         896,625         1,397,810         84 Curriculum         916,421         (481,389)         (34)           623,811         632,995         926,688         422,711         85 Secondary Education         915,867         493,156         117           648,487         637,990         451,952         292,514         86 Elementary Education         <					9 1	574,790		
2,272,837         2,268,512         2,550,856         2,548,968         78 Director Information Services         2,582,251         33,283         1           892,905         644,392         1,159,246         881,511         79 E-Rate Program         594,299         (287,212)         (33)           3,987,894         4,220,804         3,963,309         4,121,899         81 Student Support Services         3,997,607         (124,292)         (3)           -         -         269,668         415,771         82 Schools and Compliance         -         (415,771)         (100)           17,565,111         18,208,271         20,773,250         21,130,192         83 DW - Services         16,960,048         (4,170,144)         (20)           1,364,700         1,391,516         896,625         1,397,810         84 Curriculum         916,421         (481,389)         (34)           623,811         632,995         926,688         422,711         85 Secondary Education         915,867         493,156         117           648,487         637,990         451,952         292,514         86 Elementary Education         766,223         473,709         162           247,369         330,128         516,548         578,229         87 DW - Health Services         626,				,	•			
892,905     644,392     1,159,246     881,511     79 E-Rate Program     594,299     (287,212)     (33)       3,987,894     4,220,804     3,963,309     4,121,899     81 Student Support Services     3,997,607     (124,292)     (3)       -     -     269,668     415,771     82 Schools and Compliance     -     (415,771)     (100)       17,565,111     18,208,271     20,773,250     21,130,192     83 DW - Services     16,960,048     (4,170,144)     (20)       1,364,700     1,391,516     896,625     1,397,810     84 Curriculum     916,421     (481,389)     (34)       623,811     632,995     926,688     422,711     85 Secondary Education     915,867     493,156     117       648,487     637,990     451,952     292,514     86 Elementary Education     766,223     473,709     162       247,369     330,128     516,548     578,229     87 DW - Health Services     626,902     48,673     8       -     -     195,172     200,668     88 Communications     205,805     5,137     3       -     -     -     413,618     96 Unallocated     285,771     (127,847)     (31)								
3,987,894 4,220,804 3,963,309 4,121,899 81 Student Support Services 3,997,607 (124,292) (3) 269,668 415,771 82 Schools and Compliance - (415,771) (100) 17,565,111 18,208,271 20,773,250 21,130,192 83 DW - Services 16,960,048 (4,170,144) (20) 1,364,700 1,391,516 896,625 1,397,810 84 Curriculum 916,421 (481,389) (34) 623,811 632,995 926,688 422,711 85 Secondary Education 915,867 493,156 117 648,487 637,990 451,952 292,514 86 Elementary Education 766,223 473,709 162 247,369 330,128 516,548 578,229 87 DW - Health Services 626,902 48,673 8 195,172 200,668 88 Communications 205,805 5,137 3 413,618 96 Unallocated 285,771 (127,847) (31)								
- 269,668 415,771 82 Schools and Compliance - (415,771) (100) 17,565,111 18,208,271 20,773,250 21,130,192 83 DW - Services 16,960,048 (4,170,144) (20) 1,364,700 1,391,516 896,625 1,397,810 84 Curriculum 916,421 (481,389) (34) 623,811 632,995 926,688 422,711 85 Secondary Education 915,867 493,156 117 648,487 637,990 451,952 292,514 86 Elementary Education 766,223 473,709 162 247,369 330,128 516,548 578,229 87 DW - Health Services 626,902 48,673 8 - 195,172 200,668 88 Communications 205,805 5,137 3 - 413,618 96 Unallocated 285,771 (127,847) (31)					•			
17,565,111     18,208,271     20,773,250     21,130,192     83 DW - Services     16,960,048     (4,170,144)     (20)       1,364,700     1,391,516     896,625     1,397,810     84 Curriculum     916,421     (481,389)     (34)       623,811     632,995     926,688     422,711     85 Secondary Education     915,867     493,156     117       648,487     637,990     451,952     292,514     86 Elementary Education     766,223     473,709     162       247,369     330,128     516,548     578,229     87 DW - Health Services     626,902     48,673     8       -     -     195,172     200,668     88 Communications     205,805     5,137     3       -     -     -     413,618     96 Unallocated     285,771     (127,847)     (31)	3,907,094	4,220,804				3,997,007		
1,364,700       1,391,516       896,625       1,397,810       84 Curriculum       916,421       (481,389)       (34)         623,811       632,995       926,688       422,711       85 Secondary Education       915,867       493,156       117         648,487       637,990       451,952       292,514       86 Elementary Education       766,223       473,709       162         247,369       330,128       516,548       578,229       87 DW - Health Services       626,902       48,673       8         -       -       195,172       200,668       88 Communications       205,805       5,137       3         -       -       413,618       96 Unallocated       285,771       (127,847)       (31)	17 565 111	- 18 208 271			·	- 16 960 049		
623,811 632,995 926,688 422,711 85 Secondary Education 915,867 493,156 117 648,487 637,990 451,952 292,514 86 Elementary Education 766,223 473,709 162 247,369 330,128 516,548 578,229 87 DW - Health Services 626,902 48,673 8 195,172 200,668 88 Communications 205,805 5,137 3 413,618 96 Unallocated 285,771 (127,847) (31)		, ,	, ,			, ,		
648,487 637,990 451,952 292,514 86 Elementary Education 766,223 473,709 162 247,369 330,128 516,548 578,229 87 DW - Health Services 626,902 48,673 8 195,172 200,668 88 Communications 205,805 5,137 3 11,000 1 11	, ,		,					
247,369     330,128     516,548     578,229     87 DW - Health Services     626,902     48,673     8       -     -     195,172     200,668     88 Communications     205,805     5,137     3       -     -     -     413,618     96 Unallocated     285,771     (127,847)     (31)					•			
195,172 200,668 88 Communications 205,805 5,137 3 413,618 96 Unallocated 285,771 (127,847) (31)					•			
	-	-			88 Communications		5,137	3
\$\\\\\\\\\\\\\\\\\\\\\\\\\\\\\\\\\\\\\								
	\$ 139,502,630	\$ 140,221,259	\$ 143,112,457	\$ 146,585,310	Fund Total	\$ 134,081,112	\$ (12,504,198)	(9)

#### Kenai Peninsula Borough School District 2021 - 2022 Budget Summary of Function Codes by Fund/Location

Fund - 100 General Fund

LOCATION		4100 Regular <u>Instruction</u>	4200 Special Ed <u>Instruction</u>	4220 Special Serv Students	4300 Support Serv <u>Pupils</u>	4350 Support Serv Instruction	4400 School Administration	4450 School <u>Admin Support</u>
65	Aurora Borealis Charter	\$ 1,477,285	\$ 116,361	\$ 17,781	\$ 26,571	\$ -	\$ 158,441	\$ 160,166
31	Chapman Elem	999,325	283,784	69,832	64,153	27,724	122,889	98,041
80	•	5,958,547	241,394	-	-	, -	-	-
32	Cooper Landing Elem/High	198,468	-	-	5,352	-	18,536	84,274
68	Fireweed Academy	987,062	164,793	36,444	38,894	-	149,154	77,732
66	Homer Flex	276,421	84,301	-	21,401	-	148,497	82,161
06	Homer High	1,914,885	943,917	45,221	275,734	100,580	277,683	219,150
13	Homer Middle	1,020,928	692,610	31,384	165,286	30,610	175,316	102,329
35	Hope Elem/High	92,338	97,015	3,222	5,234	-	36,826	78,437
56 63	Kachemak Selo Elem/High Kaleidoscope Charter	398,279 1,914,698	111,095 152,157	- 68,057	10,849 101,947	53,389	34,794 149,436	72,746 177,035
48	K-Beach Elem	1,797,026	862,014	265,350	86,011	95,022	155,447	107,362
67	Kenai Alternative	611,698	335,328	16,531	26,045	-	162,366	80,264
07	Kenai Central High	1,799,301	1,096,459	55,436	413,165	103,621	332,419	254,095
11	Kenai Middle	1,958,499	1,012,209	97,012	240,070	97,556	177,422	144,549
15	Marathon School	60,182	-	-	-	-	-	3,750
47	McNeil Canyon	860,784	188,862	-	300	29,942	87,205	81,582
37	Moose Pass Elem	184,438			5,352	-	18,161	75,666
51	Mountain View Elem	2,055,468	1,681,409	265,563	116,963	142,301	165,961	142,412
34 10	Nanwalek Elem/High Nikiski Middle/Senior	522,165	345,041	104 590	34,127	20 404	112,168	230,356
52		1,779,061 1,238,624	714,390 644,149	194,580 113,383	149,639 103,795	39,404 29,675	189,844 163,865	243,495 92,825
38	Nikolaevsk Elem/High	199,280	176,876	11,306	51,953	300	36,762	81,906
02		402.847	347,834	102,480	550	200	141,348	98,753
33	Paul Banks	1,046,231	1,041,187	275,675	103,395	25,118	165,499	94,920
40	Port Graham Elem/High	216,561	78,895	-	22,850	-	48,108	221,483
49	Razdolna Elem/High	618,245	120,997	-	21,401	300	74,107	81,310
46	Redoubt Elem	1,651,852	1,234,857	186,092	64,103	32,425	161,754	99,893
16	River City Academy	577,017	114,734	11,880	40,990	-	79,322	68,758
80	Seward High	580,993	356,954	18,185	49,724	31,110	97,928	166,728
14	Seward Middle	564,002	286,479	16,276	97,885	32,173	93,174	128,281
12	•	1,938,753	856,011	113,615	316,326	34,898	177,052	131,316
43	Soldotna Elem	1,064,333	1,409,474	281,962	66,680	30,957	174,482	100,042
09	Soldotna High	2,757,034	1,802,878	171,811	572,064	159,296	357,836	309,568
64	Soldotna Montessori	1,337,322	215,006	56,618	37,320	71,251	151,572	74,637
44 03	Sterling Elem Susan B English Elem/High	892,832 325,184	450,630 77,946	123,716	103,495 22,650	26,884 500	160,352 39,902	92,439 84,059
03	Tebughna School	243,637	5,304	-	100	500	34,085	126,160
45	Tustumena Elem	671,880	514,209	53,452	31,891	30,787	102,920	73,648
53	Voznesenka Elem/High	1,169,688	201,590	-	21,551	-	129,153	91,389
50	West Homer Elem	1,181,617	999,672	177,550	78,905	75,747	157,572	79,982
42		1,142,224	599,700	186,441	64,103	149,643	156,026	120,381
			,	,	,	,	,	,
70	Board of Education	-	-	-	-	-	-	-
71	Office of Superintendent	-	-	-	-	-	-	-
72	Asst Supt Instructional Services	-	-	-	-	-	-	-
73	Asst Supt Instruction	148,678	-	-	-	-	-	-
74	Fiscal Services	-	-	-	-	-	-	-
75	Planning & Operations	-	-	-	-	-	-	-
76	•	-	-	-	-	-	-	-
77		704.005	-	-	-	-	-	-
78	Information Services	781,285	-	-	-	-	-	-
79	E-Rate & Technology	594,299	1 424 251	2 505 052	-	40.024	-	-
81 82	Student Support Services Schools & Compliance	9,470	1,434,251	2,505,052	-	48,834	-	-
83	Districtwide Services	2,929,848	1,879,509	581,060	- 457,471	281,406	713,383	278,554
84		612,328		-	+51,+11 -	304,093	- 10,000	-
85		115,357	_	_	170,252	594,605	_	-
86	Elementary Education	,	-	-	,	763,256	-	-
87	Nursing Services	-	-	-	626,902	,	-	-
88	Communications	-	-	-	-	-	-	-
96	Unallocated	285,771						
		_		_	_	_	_	_
		\$ 52,164,050	\$ 23,972,281	\$ 6,152,967	\$ 4,913,449	\$ 3,443,607	\$ 6,088,767	\$ 5,212,634

#### Kenai Peninsula Borough School District 2021 - 2022 Budget Summary of Function Codes by Fund/Location

Fund - 100 General Fund

	LOCATION	4510 District Administration	4550 District Admin - Support	4600 Operation of Plant	4700 Pupil <u>Activities</u>	4900 Transfers to Other Funds	<u>Total</u>
65	Aurora Borealis Charter	\$ -	\$ -	\$ 497,227	\$ -	\$ -	\$ 2,453,832
31	Chapman Elem	-	-	185,260	19,993	-	1,871,001
80	Connections	-	-	19,566	3,660	-	6,223,167
32	Cooper Landing Elem/High	-	-	65,620	2,413	-	374,663
68	Fireweed Academy	-	56,531	247,751	-	-	1,758,361
66	Homer Flex	-	-	52,920	1,652	-	667,353
06	Homer High Homer Middle		-	917,122	274,266	_	4,968,558
13 35	Hope Elem/High		-	318,629 89,421	37,143 2,448	-	2,574,235 404,941
56	Kachemak Selo Elem/High	_	_	125,390	2,783	-	755,936
63	Kaleidoscope Charter	-	-	883,412	-	-	3,500,131
48	K-Beach Elem	-	-	357,615	6,196	-	3,732,043
67	Kenai Alternative	-	-	141,440	2,397	-	1,376,069
07	Kenai Central High	-	-	988,362	272,773	-	5,315,631
11 15	Kenai Middle Marathon School		-	458,224	53,748	-	4,239,289 63,932
47	McNeil Canyon		-	177,192	3,540	-	1,429,407
37	Moose Pass Elem	-	-	78,285	1,120	-	363,022
51	Mountain View Elem	-	-	375,080	6,961	-	4,952,118
34	Nanwalek Elem/High	-	-	187,515	10,952	-	1,442,324
10	Nikiski Middle/Senior	-	-	619,408	215,005	-	4,144,826
52		-	-	351,589	5,527	-	2,743,432
38	Nikolaevsk Elem/High	-	-	135,840	30,962	-	725,185
	Ninilchik Elem/High Paul Banks	-	-	322,275 241,049	41,813 2,757	-	1,458,100 2,995,831
40		_	_	145,013	7,647	-	740,557
49	Razdolna Elem/High	-	-	133,306	3,115	-	1,052,781
46	Redoubt Elem	-	-	288,939	6,065	-	3,725,980
16	River City Academy	-	-	1,100	1,677	-	895,478
80	Seward High	-	-	409,468	149,371	-	1,860,461
14	Seward Middle	-	-	246,982	24,555	-	1,489,807
12	Skyview Middle	-	-	776,727	60,039	-	4,404,737
43	Soldotna Elem	-	-	291,872	6,162	-	3,425,964
09 64	Soldotna High Soldotna Montessori	-	-	891,153	280,742	-	7,302,382
44	Sterling Elem		-	525,879 230,036	4,501	-	2,469,605 2,084,885
03	Susan B English Elem/High	_	_	382,857	6,169	_	939,267
01	Tebughna School	_	_	242,690	4,380	_	656,356
45	Tustumena Elem	-	-	256,848	4,323	-	1,739,958
53	Voznesenka Elem/High	-	-	231,680	6,747	-	1,851,798
50	West Homer Elem	-	-	381,237	5,890	-	3,138,172
42	William H. Seward Elem	-	-	312,397	5,744	-	2,736,659
70	Board of Education	381,781	-	-	-	-	381,781
71 72	Office of Superintendent Asst Supt Instructional Services	391,876	-	-	-	-	391,876
73	Asst Supt Instruction	355,913	_	_	16,033	_	520,624
74	Fiscal Services	-	1,130,316	_	-	_	1,130,316
75	Planning & Operations	-	289,484	285,306	-	-	574,790
76	Purchasing & Warehouse	-	697,520	107,370	-	-	804,890
77	Human Resources	-	1,128,199	249,208	-	-	1,377,407
78	Information Services	-	1,800,966	-	-	-	2,582,251
79	E-Rate & Technology	-	-	-	-	-	594,299
81	Student Support Services	-	-	-	-	-	3,997,607
82	Schools & Compliance	- 04 200	1 257 102	7 604 000	200.400	- FF0 000	16,000,040
83 84	Districtwide Services Curriculum	84,388	1,257,192	7,621,099	326,138	550,000	16,960,048 916,421
85	Secondary Education	-	-	-	35,653	-	915,867
86	Elementary Education	-	-	2,967	-	_	766,223
87	Nursing Services	-	-	-,007	-	-	626,902
88	Communications	205,805	-	-	-	-	205,805
96	Unallocated						285,771
		\$ 1,419,763	\$ 6,360,208	\$ 21,850,326	\$ 1,953,060	\$ 550,000	\$ 134,081,112

#### Summary Of Object Codes By Fund/Function/Location

FUND - 100 - General Fund FUNCTION - 4100 Instruction

Location		3100 3200 3500 Certified Non-Certified Employee Salaries Salaries Benefits		4100 Pro-Tech <u>Services</u>	4200 Staff <u>Travel</u>	4250 Student Travel	4300 Utility Services	4350 Energy <u>Services</u>	4400 Purchased <u>Services</u>	4500 Supplies & Materials	4900 Other <u>Expenses</u>	5100 Equipment	<u>Total</u>	
		<u> </u>	· · · · · · · · · · · · · · · · · · ·	<u> </u>		· · · · · · · · · · · · · · · · · · ·			·	· · · · · · · · · · · · · · · · · · ·		· · · · · · · · · · · · · · · · · · ·	· <u></u> -	<u> </u>
65	Aurora Borealis Charter	\$ 979,941	\$ 28,526	\$ 509,073	\$ -	\$ -	\$ -	\$ -	\$ -	\$ -	\$ (45,774)	\$ 5,519	\$ -	\$ 1,477,285
31	Chapman Elem.	633,274	4,471	349,801			-		-	1,545	10,234			999,325
80	Connections	1,683,754	357,292	1,173,343	50,000	32,687	-	70,320	-	507,691	1,901,246	1,214	181,000	5,958,547
32	Cooper Landing Elem.	95,409	27,511	74,326	-	-	-	-	-	125	1,097	-	-	198,468
68	Fireweed Academy	428,189	52,591	296,954	-	-	-	-	-	-	205,373	3,955	-	987,062
66	Homer Flex	174,925	1,186	96,495	-	-	-	-	-	313	3,502	- 047	-	276,421
06	Homer High	1,202,482	51,604	622,144	-	-	-	-	-	5,008	33,330	317	-	1,914,885
13	Homer Middle	643,953	22,484	341,826	-	-	-	-	-	2,014	10,651	-	-	1,020,928
35 56	Hope Elem./High	52,587	840	35,554	-	10.000	-	-	-	313 574	2,981	63	-	92,338 398,279
63	Kachemak Selo Elem./High	157,564	64,058	153,263	-	19,800	-	-	-	574 170	3,020	7,873	-	
48	Kaleidoscope Charter K-Beach Elem.	1,144,388 1,215,311	105,636 7,869	691,776 552,127	-	-	-	-	-	3,153	(35,145) 18,436	130	-	1,914,698 1,797,026
46 67	K-beach Elem. Kenai Alternative	379,926	2,383	180,473	40,000	-	-	-	-	679	8,237	130	-	611,698
07	Kenai Central High	1,101,369	66,194	595,199	40,000	-	-	-	-	6,227	29,562	750	-	1,799,301
11	Kenai Middle	1,269,335	26,294	633,860	-	-	-	-	-	3.852	24,753	405	-	1,958,499
15	Marathon	27,620	26,294	31,973	-	-	-	-	-	3,852	24,753 225	405	-	60,182
47	McNeil Canyon Elem.	559,667	3,084	288,815	-	-	-	-	-	1,107	8,111	-	-	860,784
37	Moose Pass Elem.	81,232	27,529	73,700	-	-	-	-	-	1,107	1,789	-	-	184,438
51	Mountain View Elem.	1,350,091	10,224	669,506	-	-	-	-	-	3,779	21,658	210	-	2,055,468
34		318,703	2,318	187,110	-	1,000	-	-	-	5,408	7,526	100	-	522,165
34 10	Nanwalek Elem/High Nikiski Mid./Sr.	1,163,974	2,318	566,085	-	1,000	-	-	-	4,632	22,174	90	-	1,779,061
52	Nikiski North Star Elem.	806,753	5,804	409,585	-	-	-	-	-	4,632 1,921	14,306	255	-	1,779,061
38	Nikolaevsk Elem./High	134,580	812	61,297	-	-	-	-	-	553	2,038	200	-	199,280
02	Ninilchik Elem./High	,		122,584	-	-	-	-	-	1.585	6,993	-	-	402,847
		268,591	3,094		-	-	-	-	-	,		1 000	-	
33	Paul Banks Elem.	670,899	5,771	355,170	-	4 000	-	-	-	1,608	11,783	1,000	-	1,046,231
40	Port Graham Elem./High	134,283	821	75,264	-	1,000	-	-	-	2,115	2,978	100	-	216,561
49	Razdolna Elem./High	269,134	97,325	241,818	-	-	-	-	-	1,169	8,799	-	-	618,245
46	Redoubt Elem.	1,103,844	7,464 2,552	522,164 187,665	-	-	-	-	-	2,401 1,597	15,979 13,500	110	-	1,651,852
16 08	River City Academy	371,593	,		-	-	-	-	-			110	-	577,017
14	Seward High	324,209	61,172	182,741	-	-	-	-	-	1,995	10,876	400	-	580,993
	Seward Middle	354,259	14,751	184,264	-	-	-	-	-	1,409	9,219	100	-	564,002
12 43	Skyview Middle Soldotna Elem.	1,249,937	31,577	631,840	-	-	-	-	-	3,466 2,213	21,733	200 440	-	1,938,753
09		697,857 1,746,124	7,957 60,334	342,240 886,522	-	-	-	-	-	2,213 8,670	13,626	175	-	1,064,333 2,757,034
64	Soldotna High Soldotna Montessori Charter	727,289	126,159	509,983	-	-	-	-	-	8,670	55,209 (31,664)	5,555	-	1,337,322
44	Sterling Elem.	570,092	4,344	305,706	-	-	-	-	-	1,545	11,145	5,555	-	892,832
03	Susan B English	202,158	1,354	113,032	-	-	-	-	-	3,622	4,393	625	-	325,184
03	Tebughna School	158,724	748	78,761	_	1,000	_		_	1,771	2,633	023		243,637
45	Tustumena Elem.	429,017	3,796	229,473	-	1,000	-	-	-	1,771	2,033 8,268	-	-	671,880
53	Voznesenka Elem./High	627,844	95,831	432,313	-	-	-	-	-	1,763	11,937	-	-	1,169,688
50	West Homer Elem.	779,713	7,019	377,759	-	-	-	-	-	2,088	14,988	50	-	1,181,617
42	William H. Seward Elem.	742,218	6,479	379,395	_		_		_	1,942	12,090	100		1,142,224
42	William II. Seward Liem.	742,210	0,479	313,333						1,542	12,090	100		1,142,224
73	Asst Supt Instruction	4,200	_	321	_	9,000	_	_	_	_	3,000	132,157	_	148,678
78	Information Services	4,200	280,810	195,419	_	37,900	_	194,175	_	57,981	15,000	132,137		781,285
76 79	E- Rate & Technology	-	200,010	199,419	-	37,500	-	134,173	-	37,301	13,000	-	594,299	594,299
81	Student Support Services	-	-	-	-	7,470	1,000	-	-	-	1,000	-	J34,233 -	9,470
83	Districtwide Services	(307,512)	(310,439)	3,537,799	-	7,470	1,000	-	-	<u>-</u>	1,000	10,000	-	2,929,848
84	Curriculum	25,000	10,000	2,678	10,000	9,500	-	-	-	150	555,000	10,000	-	612,328
85	Secondary Education	41,631	2,921	20,190	10,000	3,300	-	362	-	130	50,253	<u>-</u>	-	115,357
96	Unallocated	253,208	۱ ۲۵٫۷	32,563	-	-	-	302	-	-	50,255	-	-	285,771
30	Strationaled	200,200		52,505										200,171
		\$27,049,339	\$1,412,916	\$18,541,949	\$ 100,000	\$ 119,357	\$ 1,000	\$ 264,857	\$ -	\$ 649,772	\$3,078,068	\$ 171,493	\$ 775,299	\$52,164,050

FUND - 100 - General Fund FUNCTION - 4200 Special Education - Instruction

	<u>Location</u>	3100 Certified <u>Salaries</u>	3200 Non-Certified <u>Salaries</u>	3500 Employee <u>Benefits</u>	4100 Pro-Tech <u>Services</u>	4200 Staff <u>Travel</u>	4250 Student <u>Travel</u>	4300 Utility <u>Services</u>	4400 Purchased <u>Services</u>	4500 Supplies <u>&amp; Materials</u>	4900 Other <u>Expenses</u>	5100 <u>Equipment</u>	<u>Total</u>
					_	_	_	_		_		_	
65	Auora Borealis	\$ 1,703	\$ 54,833	\$ 59,818	\$ -	\$ -	\$ -	\$ -	\$ -	\$ 7	\$ -	\$ -	\$ 116,361
31	Chapman Elem.	145,151	28,175	109,908	-	-	-	-	-	550	-	-	283,784
80	Connections	160,967	840	79,137	-	-	-	-	-	450	-	-	241,394
68	Fireweed Academy	64,568	29,305	70,695	-	-	-	-	-	225	-	-	164,793
66	Homer Flex	34,934	13,839	35,415	-	-	-	-	-	113	-	-	84,301
06	Homer High	354,966	192,084	395,542	-	-	-	-	-	1,325	-	-	943,917
13	Homer Middle	228,667	172,451	289,628	-	-	-	-	-	1,864	-	-	692,610
35	Hope	20,431	31,294	45,222	-	-	-	-	-	68	-	-	97,015
56	Kachemak Selo Elem./High	23,703	37,078	50,224	-	-	-	-	-	90	-	-	111,095
63	Kaleidoscope	55,719	27,058	68,755	-	-	-	-	-	625	-	-	152,157
48	K-Beach Elem.	283,015	213,753	363,596	-	-	-	-	-	1,650	-	-	862,014
67	Kenai Alternative	132,447	68,371	134,143	-	-	-	-	-	367	-	-	335,328
07	Kenai Central High	409,190	220,553	464,366	-	-	-	-	-	2,350	-	-	1,096,459
11	Kenai Middle	436,042	169,220	403,797	-	-	-	-	-	3,150	-	=	1,012,209
47	McNeil Canyon Elem.	95,044	26,485	67,108	-	-	-	-	-	225	-	=	188,862
37	Moose Pass Elem.	-	-	-	-	-	-	-	-	-	-	-	-
51	Mountain View Elem.	527,484	430,687	719,363	-	-	-	-	-	3,875	-	-	1,681,409
34	Nanwalek Elem/High	80,482	97,513	166,821	-	-	-	-	-	225	-	-	345,041
10	Nikiski Mid./Sr.	269,066	148,212	292,912	-	-	-	-	-	4,200	-	-	714,390
52	Nikiski North Star Elem.	139,744	215,698	287,757	-	-	-	-	-	950	-	-	644,149
38	Nikolaevsk Elem./High	71,642	32,411	72,498	-	-	-	-	-	325	-	-	176,876
02	Ninilchik Elem./High	128,905	74,155	144,335	-	-	-	-	-	439	-	-	347,834
33	Paul Banks Elem.	320,820	280,632	438,135	-	-	-	-	-	1,600	-	-	1,041,187
40	Port Graham Elem./High	4,182	37,078	37,624	-	-	-	-	-	11	-	-	78,895
49	Razdolna Elem./High	35,555	29,925	55,382	-	-	-	-	-	135	-	-	120,997
46	Redoubt Elem.	367,245	338,040	528,447	-	-	-	-	-	1,125	-	-	1,234,857
16	River City Academy	75,663	-	38,846	-	-	-	-	-	225	-	-	114,734
80	Seward High	150,356	61,218	144,930	-	-	-	-	-	450	-	-	356,954
14	Seward Middle	141,511	33,634	110,884	-	-	-	-	-	450	-	-	286,479
12	Skyview Middle	328,131	165,604	359,251	-	-	-	-	-	3,025	-	-	856,011
43	Soldotna Elem.	551,751	284,561	570,187	-	-	-	-	-	2,975	-	-	1,409,474
09	Soldotna High	558,064	479,390	762,849	-	-	-	-	-	2,575	-	-	1,802,878
64	Soldotna Montessori Charter	55,719	62,329	96,733	-	-	-	-	-	225	-	-	215,006
44	Sterling Elem.	153,996	111,233	184,951	-	-	-	-	-	450	-	-	450,630
03	Susan B English	3,759	36,458	37,518	-	-	-	-	-	211	-	-	77,946
01	Tebughna School	3,405	· -	1,888	-	-	-	-	-	11	-	-	5,304
45	Tustumena Elem.	152,122	142,766	218,646	-	-	-	-	-	675	-	-	514,209
53	Voznesenka Elem./High	88,043	37,078	76,244	-	-	-	-	-	225	-	-	201,590
50	West Homer Elem.	241,627	299,707	457,038	-	-	_	_	-	1,300	-	-	999,672
42	William H. Seward Elem.	297,762	73,972	225,766	-	-	-	-	-	2,200	-	-	599,700
81	Student Support Services	613,306	80,706	336,104	223,894	34,367	1,550	-	3,200	110,124	31,000	-	1,434,251
83	Districtwide Services			1,879,509									1,879,509
		\$ 7,806,887	\$ 280,810	\$ 195,419	\$ 223,894	\$ 34,367	\$ 1,550	\$ 194,175	\$ 3,200	\$ 57,981	\$ 15,000	\$ -	\$ 23,972,281

FUND - 100 - General Fund FUNCTION - 4220 Special Education Support Services - Student

	<u>Location</u>	3100 Certified <u>Salaries</u>	3200 Non-Certified <u>Salaries</u>	3500 Employee <u>Benefits</u>	4100 Pro-Tech <u>Services</u>	4200 Staff <u>Travel</u>	4300 Utility Services	4400 Purchased <u>Services</u>	4500 Supplies & Materials	4900 Other <u>Expenses</u>	5100  Equipment	<u>Total</u>
65	Aurora Borealis Charter	\$ 11,106	\$ -	\$ 6,634	\$ -	\$ -	\$ -	\$ -	\$ 41	\$ -	\$ -	\$ 17,781
31	Chapman Elem.	37,095	6,358	26,266	-	-	-	-	113	-	-	69,832
80	Connections	-	-	-	-	-	-	-	-	-	-	-
68	Fireweed Academy	24,222	-	12,152	-	-	-	-	70	-	-	36,444
66	Homer Flex		-	45 455	-	-	-	-	-	-	-	45.004
06	Homer High	29,676	-	15,455	-	-	-	-	90	-	-	45,221
13	Homer Middle	20,042	4 647	11,274	-	-	-	-	68	-	-	31,384
35	Hope	-	1,617	1,605	-	-	-	-	-	-	-	3,222
56 63	Kachemak Selo Elem./High Kaleidoscope Charter	43,126	-	24,385	-	-	-	-	- 546	-	-	68,057
	Kaleidoscope Chartei K-Beach Elem.		40.004	,	-	-	-	-		-	-	
48 67	K-Beach Elem. Kenai Alternative	129,233 9,520	40,004	95,762 6,966	-	-	-	-	351 45	-	-	265,350 16,531
07	Kenai Central High	38,612	-	16,734	-	-	-	-	90	-	-	55,436
11	Kenai Middle	67,571	-	29,283	-	-	-	-	158	-	-	97,012
47	McNeil Canyon Elem.	07,571	-	29,203	-	-	-	-	130	-	-	97,012
37	Moose Pass Elem.	-	-	-	-	-	-	-	-	-	-	-
51	Mountain View Elem.	179,607	1,818	83,687	-	-	-	-	- 451	-	-	265,563
34	Nanwalek	179,007	1,010	03,007	-	-	-	-	451	-	-	205,505
10	Nikiski Mid./Sr.	76,174	46,364	71,862	-	-	-	-	180	-	-	194,580
52	Nikiski North Star Elem.	37,912	31,192	44,189	-	-	-	-	90	-	-	113,383
38	Nikolaevsk	7,419	31,192	3,864	-	-	-	-	23	-	-	11,306
02	Ninilchik	69,883		32,417	-	-	-	-	180	-	-	102,480
33	Paul Banks Elem.	167,228	12,716	95,267	-	-	-	-	464	-	-	275,675
49	Razdolna	107,220	12,710	95,207	-		-	-	404	-	-	275,075
46	Redoubt Elem.	101,809	14,583	69,374				_	326			186,092
16	River City	8,169	14,303	3,691					20			11,880
08	Seward High	9,453	2,426	6,283				_	23			18,185
14	Seward High	9,653	1,213	5,387					23			16,276
12	Skyview Middle	77,401	1,213	36,013	_	_	_	_	201	_	_	113,615
43	Soldotna Elem.	106,110	68,239	107,354	_	_	_	_	259	_	_	281,962
09	Soldotna High	117,686	00,239	53,828	_	_	_	_	297	_	_	171,811
64	Soldotna Montessori Charter	39,646	_	16,882	_	_	_	_	90	_	_	56,618
44	Sterling Elem.	85,990	_	37,523	_	_	_	_	203	_	_	123,716
01	Tebughna School	-	_	07,020	_	_	_	_	200	_	_	120,710
45	Tustumena Elem.	36,877	_	16,485	_	_	_	_	90	_	_	53,452
53	Voznesenka		_	10,100	_	_	_	_	-	_	_	-
50	West Homer Elem.	101,896	12,716	62,663	_	_	_	_	275	_	_	177,550
42	William H. Seward Elem.	79,772	35,177	71,267	_	_	_	_	225	_	_	186,441
	William Fi. Coward Elem.	10,112	00,177	71,207					ZZO			100,111
81	Student Support Services	1,137,029	154,180	629,936	438,400	78,255	5,000	3,575	45,737	10,440	2,500	2,505,052
83	Districtwide Services	-,101,020	-	581,060	-	,	-	-,			_,000	581,060
									-		·	
		\$ 2,859,917	\$ 428,603	\$2,275,548	\$ 438,400	\$ 78,255	\$ 5,000	\$ 3,575	\$ 50,729	\$ 10,440	\$ 2,500	\$ 6,152,967

FUND - 100 - General Fund FUNCTION - 4300 Support Services - Student

	<u>Location</u>	3100 Certified <u>Salaries</u>	3200 Non-Certified <u>Salaries</u>	3500 Employee <u>Benefits</u>	4100 Pro-Tech <u>Services</u>	4200 Staff <u>Travel</u>	4250 Staff <u>Travel</u>	4300 Utility <u>Services</u>	4400 Purchased <u>Services</u>	4500 Supplies <u>&amp; Materials</u>	4900 Other Expenses	5100  Equipment	<u>Total</u>
65	Aurora Borealis Charter	\$ -	\$ 13,331	\$ 13,240	\$ -	\$ -	\$ -	\$ -	\$ -	\$ -	\$ -	\$ -	26,571
31	Chapman Elem.	-	30,148	33,455	-	-	-	-	-	550	-	-	64,153
32	Cooper Landing Elem.	-	3,032	2,295	-	-	-	-	-	25	-	-	5,352
68	Fireweed Academy	-	23,469	15,425	-	-	-	-	-	-	-	-	38,894
66	Homer Flex	13,691	-	7,565	-	-	-	-	-	145	-	-	21,401
06	Homer High	92,680	76,090	102,661	-	-	-	-	-	4,225	78	-	275,734
13	Homer Middle	41,526	60,500	62,497	-	-	-	-	-	763	-	-	165,286
35	Hope Elem./High	-	3,020	2,014	-	-	-	-	-	200	-	-	5,234
56	Kachemak Selo Elem./High	6,845	-	3,781	-	-	-	-	-	223	-	-	10,849
63	Kaleidoscope	-	59,194	42,253	-	-	-	-	-	500	-	-	101,947
48	K-Beach Elem.	-	44,059	40,952	-	-	-	-	-	1,000	-	-	86,011
67	Kenai Alternative	17,842	· -	8,158	-	-	-	-	-	45	-	-	26,045
07	Kenai Central High	144,947	102,399	163,069	-	-	-	-	-	2,750	-	-	413,165
11	Kenai Middle	70,276	70,747	97,622	-	_	_	-	-	1,425	-	-	240,070
47	McNeil Canyon Elem.	, <u>-</u>	· -	· -	-	-	-	-	-	300	-	-	300
37	Moose Pass Elem.	_	3,032	2,295	_	_	_	_	_	25	_	-	5,352
51	Mountain View Elem.	_	67,800	48,063	_	_	_	_	_	1,100	_	_	116,963
34	Nanwalek Elem/High	22,179	-	11,580	_	_	_	_	_	368	_	_	34,127
10	Nikiski Mid./Sr.	2,186	82,787	63,466	_	_	_	_	_	1,200	_	_	149,639
52	Nikiski North Star Elem.	2,.00	60,500	42,545	_	_	_	_	_	750	_	_	103,795
38	Nikolaevsk Elem./High	22,179	9.949	19,557	_	_	_	_	_	268	_	_	51,953
02	Ninilchik Elem./High	22,170		-	_	_	_	_	_	550	_	_	550
33	Paul Banks Elem.	_	60,500	42,545	_	_	_	_	_	350	_	_	103,395
40	Port Graham Elem./High	14,786	-	7,719	_	_	_	_	_	345	_	_	22,850
49	Razdolna Elem./High	13,691	_	7,565	_	_	_	_	_	145	_	_	21,401
46	Redoubt Elem.	10,001	30.148	33,455	_	_	_	_	_	500	_	_	64,103
16	River City Academy	19,615	6,986	14,144	_	_	_		_	245	_	_	40,990
08	Seward High	1,321	27,218	19,165	_	_	_	_	_	1,500	520	_	49,724
14	Seward Middle	36,964	24,197	36,261			_	_	_	463	320	_	97,885
12	Skyview Middle	98,077	94,522	122,652	_	=	-	_	=	1,075	-	-	316,326
43	Soldotna Elem.	90,077	38,716	27,139	-	-	-	-		825	-	-	66,680
09	Soldotna High	257,765	107,851	203,418	-	-	-	-	-	3,030	-	-	572,064
64	Soldotna Montessori Charter	237,703	21,905	15,415	-	-	-	-	_	3,030	-	-	37,320
44	Sterling Elem.	-	60.500	42.545	-	-	-	-	-	450	-	-	103,495
	Susan B English	14 706	,	42,545 7,719	-	-	-	-	-	145	-	-	22,650
03	•	14,786	-	7,719	-	-	-	-	-		-	-	,
01	Tebughna School	-		44757	-	-	-	-	-	100	-	-	100
45	Tustumena Elem.	40.004	16,834	14,757 7,565	-	-	-	-	-	300 295	-	-	31,891
53	Voznesenka Elem./High	13,691	40.004		-	-	-	-	-		-	-	21,551
50	West Homer Elem.	-	46,024	32,381	-	-	-	-	-	500	-	-	78,905
42	William H. Seward Elem.	-	30,148	33,455	-	-	-	-	-	500	-	-	64,103
83	Districtwide Services	-	-	457,471	-	-	-	-	-	-	-	-	457,471
85	Secondary Education	91,903	462	44,009	-	-	25,380	2,500	4,500	1,498	-	-	170,252
87	Nursing Services		304,500	252,792		36,100		810	2,200	24,000	6,500		626,902
		\$ 996,950	\$1,580,568	\$2,204,665	\$ -	\$ 36,100	\$ 25,380	\$ 3,310	\$ 6,700	\$ 52,678	\$ 7,098	\$ -	\$ 4,913,449

FUND - 100 - General Fund FUNCTION - 4350 Support Services - Instruction

	3100 Certifie <u>Location</u> Salaries		3200 Non-Certified <u>Salaries</u>	3500 Employee <u>Benefits</u>	4100 Pro-Tech <u>Services</u>	4200 Staff <u>Travel</u>	4250 Student <u>Travel</u>	4300 Utility <u>Services</u>	4400 Purchased <u>Services</u>	4500 Supplies <u>&amp; Materials</u>	4900 Other <u>Expenses</u>	5100 <u>Equipment</u>	<u>Total</u>	
31	Chapman Elem.	\$ -	\$ 12,571	\$ 14,353	\$ -	\$ -	\$ -	\$ -	\$ -	\$ 800	\$ -	\$ -	\$ 27,724	
68	Fireweed Academy	-	-	-	-	-	-	-	-	-	-	-	-	
66	Homer Flex	-	-	-	-	-	-	-	-	-	-	-	-	
06	Homer High	43,204	16,784	37,479	-	-	-	-	-	3,113	-	-	100,580	
13	Homer Middle	-	12,582	16,028	-	-	-	-	-	2,000	-	-	30,610	
63	Kaleidoscope Charter	-	24,605	28,384	-	-	-	-	-	400	-	-	53,389	
48	K-Beach Elem.	42,429	13,573	36,407	-	-	-	-	-	2,613	-	-	95,022	
07	Kenai Central High	41,128	15,510	36,870	-	-	-	-	-	10,113	-	-	103,621	
11	Kenai Middle	41,128	14,844	36,671	-	-	-	-	-	4,913	-	-	97,556	
47	McNeil Canyon Elem.	-	14,389	14,898	-	-	-	-	-	655	-	-	29,942	
51	Mountain View Elem.	69,869	15,720	54,987	-	-	-	-	-	1,725	-	-	142,301	
10	Nikiski Mid./Sr.	-	17,162	17,242	-	-	-	-	-	5,000	-	-	39,404	
52	Nikiski North Star Elem.	-	14,496	14,929	-	-	-	-	-	250	-	-	29,675	
38	Nikolaevsk Elem./High	-	-	-	-	-	-	-	-	300	-	-	300	
02	Ninilchik Elem./High	-	-	-	-	-	-	-	-	200	-	-	200	
33	Paul Banks Elem.	-	10,796	13,822	-	-	_	-	_	500	-	-	25,118	
49	Razdolna Elem./High	-	, -	· -	-	-	-	-	-	300	-	-	300	
46	Redoubt Elem.	-	14,496	14,929	-	-	-	-	-	3,000	-	-	32,425	
80	Seward High	-	12,582	16,028	-	-	-	-	-	2,500	-	-	31,110	
14	Seward Middle	-	14,986	16,687	-	-	-	-	-	500	-	-	32,173	
12	Skyview Middle	-	13,573	16,325	-	-	_	-	-	5,000	-	-	34,898	
43	Soldotna Elem.	-	13,900	15,307	-	-	-	-	-	1,750	-	-	30,957	
09	Soldotna High	78,714	16,524	56,333	-	-	_	-	-	7,725	-	-	159,296	
64	Soldotna Montessori Charter	· -	31,543	39,708	-	-	_	-	-	· -	-	-	71,251	
44	Sterling Elem.	-	12,155	14,229	-	-	-	-	-	500	-	-	26,884	
03	Susan B English	-	-		-	-	_	-	-	500	-	-	500	
45	Tustumena Elem.	-	14,389	14,898	-	-	_	-	-	1,500	-	-	30,787	
53	Voznesenka Elem./High	-	, <u>-</u>	· -	-	-	-	-	-	· -	-	-	, <u>-</u>	
50	West Homer Elem.	28,345	12,669	34,120	-	-	-	-	-	613	-	-	75,747	
42	William H. Seward Elem.	82,255	12,530	54,133	-	-	-	-	-	725	-	-	149,643	
		. ,	,	,									-,-	
73	Asst Supt Instruction	-	-	-	-	-	-	-	-	-	-	-	-	
81	Special Services	11,768	63	5,889	25,000	1,750	-	-	-	1,364	3,000	-	48,834	
82	Schools & Compliance	-	-	-,	-	-	-	-	-	-	-	-	-,	
83	Districtwide Services	-	-	276,406	_	-	_	-	5,000	_	-	-	281,406	
84	Curriculum	-	-	-,	15,000	47,475	-	4,000	2,250	228,373	6,995	-	304,093	
85	Secondary Education	240,403	59,642	137,981	-	17,854	-	9,650	3,350	119,225	6,500	-	594,605	
86	Elementary Education	418,712	43,195	247,652	_	,	_	31		53,666	-,	-	763,256	
	,	\$ 379,926	\$ 2,383	\$ 180,473	\$ 40,000	\$ 67,079	\$ -	\$ 13,681	\$ 10,600	\$ 679	\$ 8,237	\$ -	\$ 3,443,607	

FUND - 100 - General Fund FUNCTION - 4400 School Administration

	Location	3100 Certified Salaries	3200 Non-Certified Salaries	3500 Employee Benefits	4100 Pro-Tech Services	4200 Staff Travel	4300 Utility Services	4500 Supplies & Materials	4900 Other Expenses	5100 Equipment	Total
	Location	Salaries	<u>Jaiaries</u>	<u>Derients</u>	<u>Services</u>	<u>ITAVEI</u>	Services	& Materials	LXperises	Lquipment	<u>Total</u>
65	Aurora Borealis Charter	\$ 113,897	\$ -	\$ 44,319	\$ -	\$ -	\$ -	\$ 225	\$ -	\$ -	158,441
31	Chapman Elem.	86,033	336	34,515	-	1,125	-	180	700	-	122,889
32	Cooper Landing Elem.	12,485	42	4,496	-	1,350	-	23	140	-	18,536
68	Fireweed Academy	105,772	-	43,157	-	-	-	225	-	-	149,154
66	Homer Flex	103,273	420	42,515	-	1,350	-	225	714	-	148,497
06	Homer High	196,474	630	69,149	-	8,550	-	838	2,042	-	277,683
13	Homer Middle	126,920	420	45,687	-	1,350	-	225	714	-	175,316
35	Hope Elem./High	24,052	84	8,975	-	2,970	-	45	700	-	36,826
56	Kachemak Selo Elem./High	24,243	84	8,787	_	935	-	45	700	-	34,794
63	Kaleidoscope Charter	105,915	-	43,096	_	-	-	425	-	-	149,436
48	K-Beach Elem.	109,483	420	43,190	-	1,350	_	225	779	-	155,447
67	Kenai Alternative	115,996	420	44,336	_	675	-	225	714	-	162,366
07	Kenai Central High	234,521	840	89,180	_	5,850	-	600	1,428	-	332,419
11	Kenai Middle	129.604	420	45.784	-	675	-	225	714	-	177,422
47	McNeil Canyon Elem.	62,268	210	22,564	-	1,350	-	113	700	-	87,205
37	Moose Pass Elem.	12.335	42	4.496	-	1,125	-	23	140	-	18,161
51	Mountain View Elem.	118,826	420	44,671	-	900	-	225	919	-	165,961
34	Nanwalek Elem/High	76.934	294	30,482	_	3.600	_	158	700	_	112,168
10	Nikiski Mid./Sr.	137,376	420	46,609	_	4,500	_	225	714	_	189,844
52	Nikiski North Star Elem.	117,185	420	44,435	_	900	_	225	700	_	163,865
38	Nikolaevsk Elem./High	23,917	84	8,742	_	3,150	_	155	714	_	36,762
02	Ninilchik Elem./High	100.843	336	36,350	_	2.925	_	180	714	_	141,348
33	Paul Banks Elem.	118,095	420	44,709	_	1,350	_	225	700	_	165,499
40	Port Graham Elem./High	31,231	126	12,733	_	3,600	_	68	350	_	48.108
49	Razdolna Elem./High	51,136	210	21,259	_	675	_	113	714	_	74.107
46	Redoubt Elem.	114,945	420	44,114	_	1,350	_	225	700	_	161,754
16	River City Academy	56,674	210	21,550	_	675	_	113	100	_	79,322
08	Seward High	69,130	210	23,261	_	4,500	_	113	714	_	97,928
14	Seward Middle	68,130	210	23,261	_	900	_	113	560	_	93.174
12	Skyview Middle	129,104	420	45,784		675		225	844		177,052
43	Soldotna Elem.	126,205	420	45.582	_	1.350	_	225	700		174,482
09	Soldotna High	257,697	840	91,352		5.850		450	1,647		357,836
64	Soldotna Montessori Charter	107.888	040	43.459	_	3,030	-	225	1,047		151,572
44	Sterling Elem.	113.965	420	43,439	-	1.350	-	225	560	-	160,352
03	Susan B English	25,836	84	9,087	_	4,500		45	350		39,902
01	Tebughna School	20,254	84	8.502	_	4,500	_	45	700	-	34,085
45	Tustumena Elem.	73,507	252	26,976	-	1,350	-	135	700	-	102,920
53	Voznesenka Elem./High	90,972	336	35,151	-	1,800	-	180	714	-	129,153
53 50	West Homer Elem.	90,972 111,285	420	43,592	-	1,800	-	225	714	-	129,153
		,		,		,	-			-	,
42	Williams H. Seward Elem.	109,808	420	43,523	-	1,350	-	225	700	-	156,026
83	Districtwide Services			713,383							713,383
		\$ 3,814,214	\$ 11,844	\$2,146,645	\$ -	\$ 81,755	\$ -	\$ 8,210	\$ 26,099	\$ -	\$ 6,088,767

FUND - 100 - General Fund FUNCTION - 4450 School Administration Support Services

<u>Location</u>		3200 3500 Non-Certified Employee Salaries Benefits		4100 Pro-Tech <u>Services</u>	4200 Staff <u>Travel</u>	4300 Utility <u>Services</u>	4400 Purchased <u>Services</u>	4500 Supplies & Materials	4900 Other Expenses	5100 Equipment	<u>Total</u>
65	Aurora Borealis Charter	\$ 82,715	\$ 77,451	\$ -	\$ -	\$ -	\$ -	\$ -	\$ -	\$ -	160,166
31	Chapman Elem.	52,723	43,653	· -	-	1,000	· -	200	465	-	98,041
32	Cooper Landing Elem.	30,285	33,589	-	-	20,200	-	200	-	-	84,274
68	Fireweed Academy	38,255	39,477	_	_	-	_	-	_	-	77,732
66	Homer Flex	38,251	35,975	-	-	7,050	250	635	-	-	82,161
06	Homer High	99,858	99,565	_	_	18,700		650	377	_	219,150
13	Homer Middle	53,753	43,963	_	_	1,000	_	3,000	613	-	102,329
35	Hope Elem./High	30,285	33,589	_	_	14,450	_	50	63	-	78,437
56	Kachemak Selo Elem./High	31,475	33,946	_	1,800	5,250	_	200	75	_	72,746
63	Kaleidoscope Charter	91,360	81,275	_	-,000	1,900	_	2,500	-	_	177,035
48	K-Beach Elem.	50,673	43,039	_	_	10,250	_	3,400	_	_	107,362
67	Kenai Alternative	33,263	37,826	_	_	8,750	_	275	150	_	80,264
07	Kenai Central High	121,793	106,134	_	_	18,900	_	4,350	2,918	_	254,095
11	Kenai Middle	75,609	64,440	_	_	2,500	_	1,250	750	_	144,549
15	Marathon School			_	_	3,750	_	.,200	-	_	3,750
47	McNeil Canyon Elem.	36,144	38,688	_	_	6,050	_	700	_	_	81,582
37	Moose Pass Elem.	30,323	29,980	_	_	15,200	_	50	113	_	75,666
51	Mountain View Elem.	73,857	63,914	_	_	1,500	_	3,064	77	_	142,412
34	Nanwalek Elem/High	38,251	35,975	_	_	150,200	_	1,250	4,680	_	230,356
10	Nikiski Mid./Sr.	121,903	106,167	_	_	11,500	_	1,000	2,925	_	243,495
52	Nikiski North Star Elem.	41,464	40,281	_	_	10,300	_	600	180	_	92,825
38	Nikolaevsk Elem./High	39,007	36,203	_	_	5,500	_	413	783	_	81,906
02	Ninilchik Elem./High	52,723	43,653	_	_	1,700	_	200	477	_	98,753
33	Paul Banks Elem.	45,236	41,412	_	_	7,700	_	500	72	_	94,920
40	Port Graham Elem./High	34,093	34,730	_	_	150,200	_	900	1,560	_	221,483
49	Razdolna Elem./High	39,007	36,203	_	_	5,500	_	600	1,500	_	81,310
46	Redoubt Elem.	53,489	43.883	_	_	1,000	_	1,000	521	_	99,893
16	River City Academy	32,917	34,377	_	_	200	_	1,000	264	_	68,758
08	Seward High	57,355	58,972	_	_	48,000	_	1,000	1.401	_	166,728
14	Seward Middle	47,038	38,608			40,500		500	1,635		128,281
12	Skyview Middle	74,424	50,153			3,500	_	2,500	739	_	131,316
43	Soldotna Elem.	53,753	43,963			1,500	_	750	76		100,042
09	Soldotna High	156,558	144,410	_	_	4,500	_	3,500	600	_	309,568
64	Soldotna Montessori Charter	36,559	38.078			4,300	_	3,300	-		74,637
44	Sterling Elem.	44,575	41,214	_	-	5,500	-	1,000	150		92,439
03	Susan B English	35,381	35.116	-	-	10.700	_	500	2,362	=	84,059
03	Tebughna School	39,007	36,203	_	-	45,550	-	500	4,900		126,160
45	Tustumena Elem.	33,263	37,826	-	-	1,500	_	750	309	-	73,648
53	Voznesenka Elem./High	44,575	37,626 41,214	-	-	5,300		300	309	-	91,389
50	West Homer Elem.	38,172	39,295	-	-	1,500	-		-	-	79,982
42				-	-		-	1,015	265	-	
42	William H. Seward Elem.	53,753	43,963	-	-	20,300	-	2,000	365	-	120,381
83	DistictWide Services		278,554								278,554
		\$ 2,183,125	\$2,286,957	\$ -	\$ 1,800	\$ 668,600	\$ 250	\$ 194,175	\$ 29,600	\$ 57,981	\$ 5,212,634

#### Summary Of Object Codes By Fund/Function/Location

FUND - 100 - General Fund FUNCTION - 4510 District Administration

	<u>Location</u>		3100 Certified Salaries	3200 Non-Certified <u>Salaries</u>	3500 Employee Benefits	Pr	4100 o-Tech ervices	4200 Staff <u>Travel</u>	ι	1300 Jtility ervices	4400 urchased ervices	4500 Supplies <u>Materials</u>	4900 Other <u>cpenses</u>	51 <u>Equip</u>		<u>Total</u>
70	Board Of Education	\$	-	\$ 70,643	\$ 119,048	\$	100,000	\$ 38,595	\$	200	\$ 18,800	\$ 5,595	\$ 28,900	\$	-	\$ 381,781
71	Office Of Superintendent		196,790	39,043	79,868		15,000	19,575		15,750	6,050	15,800	4,000		-	391,876
73	Asst Supt Instruction		150,345	70,701	98,567		-	9,000		2,750	19,550	5,000	-		-	355,913
83	DistictWide Services		-	-	84,388		-	-		-	-	-	-		-	84,388
88	Communications/Relations		-	119,495	63,810		-	8,000		-	1,000	10,000	3,500		-	205,805
		\$	347,135	\$ 299,882	\$ 445,681	\$	115,000	\$ 75,170	\$	18,700	\$ 45,400	\$ 36,395	\$ 36,400	\$	-	\$ 1,419,763

#### Summary Of Object Codes By Fund/Function/Location

FUND - 100 - General Fund FUNCTION - 4550 District Administration Support Services

	Location	3100 Certified Salaries	3200 Non-Certified Salaries	3500 Employee Benefits	4100 Pro-Tech <u>Services</u>	4200 Staff Travel	4300 Utility Services	4400 Purchased Services	4450 Insurance Premiums	4500 Supplies & Materials	4900 Other Expenses	4950 Indirect <u>Costs</u>	5100 Equipment	<u>Total</u>
65	Aurora Borealis Charter	\$ -	\$ -	\$ -	\$ -	\$ -	\$ -	\$ -	\$ -	\$ -	\$ -	\$ -	\$ -	\$ -
68	Fireweed Academy	-	-	-	-	-	-	-	-	-	-	56,531	-	56,531
63	Kaleidoscope Charter	-	-	-	-	-	-	-	-	-	-	-	-	-
64	Soldotna Montessori Charter	-	-	-	-	-	-	-	-	-	-	-	-	-
72	Asst Supt Instructional Srvs	_	_	_	_	_	_	_	_	_	_	_	_	_
74	Fiscal Services	_	713,609	464,622	97,132	17,170	14,000	10,050	_	8,233	5,500	(200,000)	_	1,130,316
75	Planning & Operations	_	164,033	105,011	3,500	6,540	300	600	-	6,500	3,000	(200,000)	_	289,484
76	Purchasing & Warehouse	-	469,878	356,656	-	5,922	1.464	12,050	_	46,450	1,100	(200,000)	4,000	697,520
77	Human Resources	136,323	422,523	339,049	202,000	37,845	7,100	22,550	_	13,309	44,500	(100,000)	3,000	1,128,199
78	Information Services	3,500	861,380	508,823	4,000	7,100	5,100	431,844	-	144,919	3,300	(200,000)	31,000	1,800,966
79	E- Rate & Technology	-	-	-	· -	-	-	-	-	-	-	-	-	-
83	Districtwide Services			246,326				1,010,866						1,257,192
		\$ 139,823	\$2,631,423	\$2,020,487	\$ 306,632	\$ 74,577	\$ 27,964	\$1,487,960	\$ -	\$ 219,411	\$ 57,400	\$ (643,469)	\$ 38,000	\$ 6,360,208

#### Summary Of Object Codes By Fund/Function/Location

FUND - 100 - General Fund FUNCTION - 4600 Operations and Maintenance of Plant

	<u>Location</u>	3200 Non-Certified <u>Salaries</u>	3500 Employee Benefits	4200 Staff <u>Travel</u>	4300 Utility <u>Services</u>	4350 Energy	4400 Purchased <u>Services</u>	4450 Insurance <u>Premiums</u>	4500 Supplies <u>&amp; Materials</u>	4900 Other <u>Expenses</u>	5100 Equipment	<u>Total</u>
65	Aurora Borealis Charter	\$ 21,119	\$ 34,390	\$ -	\$ -	\$ -	\$ 441,718	\$ -	\$ -	\$ -	\$ -	497,227
31	Chapman Elem.	46,708	41,852	-	11,237	82,513	250	· -	2,700		-	185,260
80	Connections	9,311	9,755	-	-	- ,	-	-	500	-	_	19,566
32	Cooper Landing Elem.	14,823	18,372	-	4,881	26,194	250	-	1,100	-	-	65,620
68	Fireweed Academy	14,098	13,917	-	-	-	219,736	_	-	-	-	247,751
66	Homer Flex	20,873	20,184	_	2,276	8,462	25	_	1,100	_	_	52,920
06	Homer High	204,451	186,613	_	50,927	448,208	1,000	_	25,923	_	_	917,122
13	Homer Middle	93,750	83,805	-	8,458	124,434	250	_	7,932	_	_	318,629
35	Hope Elem./High	16,704	18,935	_	6	52,189	250	_	1,337	_	_	89,421
56	Kachemak Selo Elem./High	25,056	28,402	_	2,579	18,073	50,180	_	1,100	_	_	125,390
63	Kaleidoscope Charter	90,066	82,659	_	2,000	68,455	632,232	_	8,000	_	_	883,412
48	K-Beach Elem.	114,623	103,987	_	4,142	129,586	250	_	5,027	_	_	357,615
67	Kenai Alternative	36,531	35,461	_	2,851	64,872	250	_	1,475	_	_	141,440
07	Kenai Central High	209,860	216,095	_	32,976	495,766	1,000	_	32,665	_	_	988,362
11	Kenai Middle	124,967	121,016		10,491	191,041	250	_	10,459			458,224
47	McNeil Canyon Elem.	46,708	41,852	_	2,727	82,413	250	=	3,242	-	-	177,192
37	Moose Pass Elem.	14,823	18,372	-	6,053	37,687	250		1,100	-	-	78,285
51	Mountain View Elem.	114,623	103,987	-	11,136	139,849	250	_	5,235		-	375,080
34	Nanwalek Elem/High	14,823	18,372	500	8,242	115,339	28.396	-	1.843	-	-	187,515
10	Nikiski Mid./Sr.		,	500	,	,	-,	-	,	-	-	619,408
52		139,524	125,373	-	10,582	325,179	1,000	_	17,750	-	-	,
	Nikiski North Star Elem.	84,458	81,022	-	6,882	173,227	1,050 500	-	4,950	-	-	351,589
38	Nikolaevsk Elem./High	22,854	34,707	-	3,535	71,106		-	2,938	200	-	135,840
02	Ninilchik Elem./High	87,258	81,860	-	2,267	142,235	750	-	7,905	-	-	322,275
33	Paul Banks Elem.	68,049	62,174	-	9,488	97,495	250	-	3,593	-	-	241,049
40	Port Graham Elem./High	15,379	18,538	-	2,633	105,969	575	-	1,919	-	-	145,013
49	Razdolna Elem./High	23,986	28,081	-	2,002	24,000	54,137	-	1,100	-	-	133,306
46	Redoubt Elem.	89,874	82,644	-	7,096	104,363	250	-	4,712	-	-	288,939
16	River City Academy							-	1,100	-	-	1,100
80	Seward High	70,333	77,099	250	69,081	178,727	1,000	-	12,978	-	-	409,468
14	Seward Middle	52,004	43,438	400	6,111	140,241	250	-	4,538	-	-	246,982
12	Skyview Middle	180,527	165,520	-	11,162	402,523	250	-	16,745	-	-	776,727
43	Soldotna Elem.	93,750	83,805	-	5,709	102,994	250	-	5,364	-	-	291,872
09	Soldotna High	217,212	204,365	-	25,107	415,307	1,000	-	28,162	-	-	891,153
64	Soldotna Montessori Charter	36,524	38,789	-	1,000	10,507	439,059	-	-	-	-	525,879
44	Sterling Elem.	63,431	60,793	-	3,196	98,825	250	-	3,541	-	-	230,036
03	Susan B English	71,048	70,040	-	19,809	212,168	950	-	8,842	-	-	382,857
01	Tebughna School	46,708	41,852	-	28,785	121,023	750	-	3,572	-	-	242,690
45	Tustumena Elem.	62,347	60,468	-	3,942	125,220	250	-	4,621	-	-	256,848
53	Voznesenka Elem./High	57,008	62,491	-	3,339	24,475	83,267	-	1,100	-	-	231,680
50	West Homer Elem.	109,389	102,418	-	9,240	154,742	250	-	5,198	-	-	381,237
42	William H. Seward Elem.	84,458	81,022	500	11,774	129,225	250	-	5,168	-	-	312,397
72	Asst Supt Instructional Srvs	-	-	_	-	-	-	-	-	-	-	-
75	Planning & Operations	947	1,119	6,400	50	9,990	241,000	-	23,800	-	2,000	285,306
76	Purchasing & Warehouse	_	, <u>-</u>	-	6,646	99,224	-	-	1,500	-	, <u>.</u>	107,370
77	Human Resources	210,783	38,425	-	-,		-	_	-,	-	_	249,208
83	Districtwide Services	-,	308,812	-	-	90,000	6,204,575	1,017,712	-	-	-	7,621,099
86	Elementary Education	2,284	683									2,967
		\$3,124,052	\$3,153,564	\$ 8,050	\$ 410,418	\$ 5,443,846	\$ 8,408,650	\$ 1,017,712	\$ 281,834	\$ 200	\$ 2,000	\$21,850,326

#### Summary Of Object Codes By Fund/Function/Location

FUND - 100 - General Fund FUNCTION - 4700 Student Activities

	<u>Location</u>	3100 Certified <u>Salaries</u>	3200 Non-Certified <u>Salaries</u>	3500 Employee <u>Benefits</u>	4100 Pro-Tech <u>Services</u>	4200 Staff <u>Travel</u>	4250 Student <u>Travel</u>	4300 Utility <u>Services</u>	4400 Purchased <u>Services</u>	4500 Supplies & Materials	4900 Other Expenses	<u>Total</u>
65	Aurora Borealis Charter	\$ -	\$ -	\$ -	\$ -	\$ -	\$ -	\$ -	\$ -	\$ -	\$ -	\$ -
31	Chapman Elem.	16,480	1,158	2,355	-	-	-	-	-	-	-	19,993
80	Connections	-	-	-	-	-	-	-	-	-	3,660	3,660
32	Cooper Landing Elem.	1,315	539	221	-	-	-	-	-	-	338	2,413
66	Homer Flex	955	179	135	-	-	-	-	-	-	383	1,652
06	Homer High	128,641	91,002	41,751	-	500	-	-	5,000	1,235	6,137	274,266
13	Homer Middle	23,203	10,115	3,825	-	-	-	-	-	-	-	37,143
35	Hope Elem./High	1,871	127	263	-	-	-	-	-	-	187	2,448
56	Kachemak Selo Elem./High	1,909	165	269	-	-	-	-	-	-	440	2,783
48	K-Beach Elem.	4,382	1,186	628	-	-	-	-	-	-	-	6,196
67	Kenai Alternative	1,135	359	163	-	-	-	-	-	-	740	2,397
07	Kenai Central High	173,645	44,426	41,619	-	1,000	-	-	5,000	113	6,970	272,773
11	Kenai Middle	37,480	10,528	5,740	-		-	-	-	-	_	53,748
47	McNeil Canyon Elem.	2,693	465	382	-	-	-	-	-	-	-	3,540
37	Moose Pass Elem.	930	58	132	-	-	-	-	-	-	-	1,120
51	Mountain View Elem.	4,737	1,541	683	-	-	-	-	-	-	-	6,961
34	Nanwalek Elem/High	8,105	1,125	1,199	-	-	-	-	-	-	523	10,952
10	Nikiski Mid./Sr.	133,563	40,483	35,741	-	500	-	-	-	313	4,405	215,005
52	Nikiski North Star Elem.	4,071	875	581	-	-	-	-	-	-	-	5,527
38	Nikolaevsk Elem./High	21,154	5,738	3,375	-	-	-	-	-	-	695	30,962
02	Ninilchik Elem./High	16,847	20,337	3,855	-	-	-	-	-	-	774	41,813
33	Paul Banks Elem.	1,646	870	241	-	-	-	-	-	-	-	2,757
40	Port Graham Elem./High	6,232	124	874	-	-	-	-	-	-	417	7,647
49	Razdolna Elem./High	2,063	319	293	-	-	-	-	-	-	440	3,115
46	Redoubt Elem.	4,321	1,125	619	-	-	-	-	-	-	-	6,065
16	River City Academy	776	108	793	-	-	-	-	-	-	-	1,677
80	Seward High	85,754	36,532	21,798	-	2,000	-	-	-	56	3,231	149,371
14	Seward Middle	11,255	10,967	2,333	-		-	-	-	-	-	24,555
12	Skyview Middle	39,097	14,570	6,372	-	-	-	-	-	-	-	60,039
43	Soldotna Elem.	3,427	2,167	568	-	-	-	-	-	-	-	6,162
09	Soldotna High	147,485	78,997	39,559	-	500	-	-	5,000	113	9,088	280,742
44	Sterling Elem.	3,367	655	479	-	-	-	-	-	-	-	4,501
03	Susan B English	2,683	2,491	538	-	-	-	-	-	-	457	6,169
01	Tebughna School	2,729	985	451	-	-	-	-	-	-	215	4,380
45	Tustumena Elem.	3,284	572	467	-	-	-	-	-	-	-	4,323
53	Voznesenka Elem./High	4,341	1,045	653	-	-	-	-	-	-	708	6,747
50	West Homer Elem.	3,770	1,542	578	-	-	-	-	-	-	-	5,890
42	William H. Seward Elem.	4,172	976	596	-	-	-	-	-	-	-	5,744
												-
73	Asst Supt Instruction	14,063	-	1,970	-	-	-	-	-	-	-	16,033
77	Human Resources	-	-	-	-	-	-	-	-	-	-	-
83	Districtwide Services	-	-	171,138	-	-	145,000	-	-	-	10,000	326,138
85	Secondary Education	2,000		153		3,500			25,000	5,000		35,653
		\$ 925,581	\$ 280,810	\$ 195,419	\$ -	\$ 8,000	\$ 145,000	\$ 194,175	\$ 40,000	\$ 57,981	\$ 15,000	\$ 1,953,060

#### Summary Of Object Codes By Fund/Function/Location

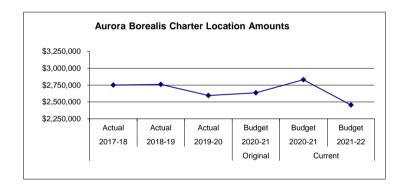
FUND - 100 - General Fund FUNCTION - 4900 Transfer To Other Funds

	<u>Location</u>	Tra	5500 ansfer To Other	<u>Total</u>	
83	Districtwide Services		550,000	550,000	
		\$	550,000	\$ 550,000	

Fund: 100 General Fund - Expenditures Location: 65 Aurora Borealis Charter School

04/05/21

2017-18 Actual	2018-19 Actual	2019-20 Actual	Account Description	Original 2020-21 Budget	Current 2020-21 Budget	2021-22 Budget	Change	% Of Change
\$ 1,048,593 261.534	\$ 1,074,858 241.013	\$ 1,032,696 225,923	3100 Certificated Salaries 3200 Non-Certificated Salaries	\$ 1,067,701 243,203	\$ 1,108,014 212.926	\$ 1,106,647 200,524	\$ (1,367) (12,402)	(0) (6)
643,501	642,774	619,138	3500 Employee Benefits	623,633	639,601	744,925	105,324	16
1,953,628	1,958,645	1,877,757	Subtotal - Personnel Services	1,934,537	1,960,541	2,052,096	91,555	5
-	-	769	4100 Professional and Technical Services	-	-	-	-	-
5,458	1,289	300	4200 Staff Travel	500	-	-	-	#DIV/0!
55,091	32,107	5,138	4250 Student Travel	-	638	-	(638)	(100)
4,919	4,609	4,967	4300 Utility Services	4,300	1,709	-	(1,709)	(100)
39,037	38,688	38,708	4350 Energy	37,500	518	-	(518)	(100)
483,909	467,458	470,159	4400 Other Purchased Services	5,000	446,919	441,718	(5,201)	(1)
102,423	135,257	95,660	4500 Supplies, Materials, and Media	72,706	58,526	(45,501)	(104,027)	(178)
486	1,123	4,930	4900 Other Expenses	5,766	296,562	5,519	(291,043)	(98)
-	-	-	4900 Other Expenses - Additional Allowable	493,164	(13,940)	-	13,940	100
86,426	87,026	80,994	4950 Indirect Costs	82,412	79,400		(79,400)	(100)
777,749	767,557	701,625	Subtotal - Other	701,348	870,332	401,736	(468,596)	(54)
20,285	34,313	16,431	5100 Equipment					#DIV/0!
\$ 2,751,662	\$ 2,760,515	\$ 2,595,813	Location Totals	\$ 2,635,885	\$ 2,830,873	\$ 2,453,832	\$ (377,041)	(13)



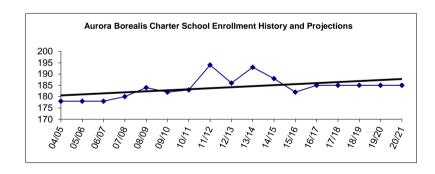
Aurora Borealis Charter School (ABCS), located in Kenai, Alaska, is housed in the former Kenai Elementary building. ABCS endeavors to provide students with a classical education. Programs are spiraling in nature with modifications driven by assessment data. Aurora Borealis has an enrollment of approximately 180 students in grades K-8.

Fund: 100 General Fund - Expenditures Location: 65 Aurora Borealis Charter School Date: 04/05/21

_	2017-18 Actual 197.00	2018-19 Actual 194.00	2019-20 Actual 183.00	Account Description Enrollment in ADM (K-8)	2020-21 Budget 182.00	Current 2020-21 Budget 173.00	2021-22 Budget 172.00
FTE	's Included I	n Current Bud	lget				
	1.00	1.00	1.00	Administrator	1.00	1.00	1.00
	11.75	11.81	11.81	Teacher (Includes Quest)	11.81	12.00	12.00
	0.13	0.20	0.35	Specialist*	0.35	0.20	0.18
	-	0.05	-	Special Ed Teacher**	-	0.10	0.03
	,						
	12.88	13.06	13.16	Certificated Subtotal	13.16	13.30	13.21
	1.75	1.62	1.51	Special Ed Aide	1.51	1.51	1.51
	1.26	1.26	0.88	Aide	0.88	0.88	0.88
	0.53	0.53	0.53	Nurse***	0.53	0.33	0.33
	1.50	1.50	1.88	Support	1.88	1.88	1.88
	1.00	1.00	1.00	Custodian	1.00	1.00	1.00
_	6.04	5.91	5.80	Non-Certificated Subtotal	5.80	5.60	5.60
_	18.92	18.97	18.96	Total	18.96	18.90	18.81

<sup>\* &</sup>quot;Specialists" as defined in the Alaska DEED Chart of Accounts includes: Guidance Counselors, Librarians, Psychologists, Speech Therapists, Occupational Therapists, Physical Therapists and Hearing Specialists who are also certificated employees.

<sup>\*\*\*</sup> Support staffing formula for nurses does not always provide enough coverage to comply with legal requirements, so nurses are staffed at a higher level than the formula.

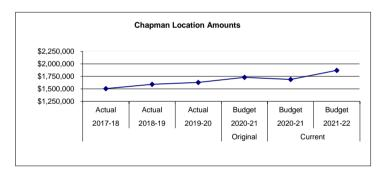


<sup>\*\* &</sup>quot;Special Ed Teachers" refers to all other certificated special ed teachers not listed as specialists.

Fund: 100 General Fund - Expenditures Date: 04/05/21

Location: 31 Chapman

2017-18 2018-19 Actual Actual		2019-20 Actual	Account Description	Original 2020-21 Budget	Current 2020-21 Budget	2021-22 Budget	Change	% Of Change	
\$ 762,284 169,941 452,270	\$ 817,723 173,915 478,918	\$ 791,134 153,373 489,715	3100 Certificated Salaries 3200 Non-Certificated Salaries 3500 Employee Benefits	\$ 839,072 180,639 596,512	\$ 875,486 150,842 545,111	\$ 918,033 182,648 656,158	\$ 42,547 31,806 111,047	5 21 20	
1,384,495	1,470,556	1,434,222	Subtotal - Personnel Services	1,616,223	1,571,439	1,756,839	185,400	12	
246 1,995 12,610 82,379 1,875 21,124 100	423 1,607 12,682 80,920 1,687 22,032 100	1,740 2,013 2,001 12,525 84,239 1,878 90,264 423	4100 Professional and Technical Services 4200 Staff Travel 4250 Student Travel 4300 Utility Services 4350 Energy 4400 Other Purchased Services 4500 Supplies, Materials, and Media 4900 Other Expenses	1,125 - 12,262 82,694 1,857 15,745 1,165	1,125 1,813 12,262 82,694 1,857 16,981 1,165	1,125 - 12,237 82,513 1,795 15,327 1,165	(1,813) (25) (181) (62) (1,654)	(100) (0) (0) (3) (10)	
120,329	119,451	195,083	Subtotal - Other	114,848	117,897	114,162	(3,735)	(3)	
470	1,647	778	5100 Equipment					#DIV/0!	
\$ 1,505,294	\$ 1,591,654	\$ 1,630,083	Location Totals	\$ 1,731,071	\$ 1,689,336	\$ 1,871,001	\$ 181,665	11	



Chapman Elementary School, located in Anchor Point, Alaska, was originally constructed in 1958 with the most recent renovations being completed in 1982. The facility was originally built to house 225 students in grades K-8. The community is located on the Kenai Peninsula at the junction of the Anchor River and its north fork, 16 miles northwest of Homer.

Date: 04/05/21

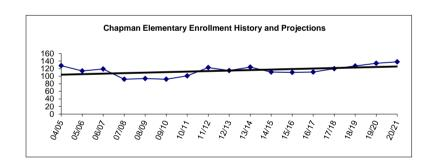
Fund: 100 General Fund - Expenditures

Location: 31 Chapman

-	2017-18 Actual 136.00	2018-19 Actual 136.00	2019-20 Actual 136.00	Account Description Enrollment in ADM (K-8)	2020-21 Budget 130.00	Current 2020-21 Budget 129.00	2021-22 Budget 124.00
<u>F1</u>	E's Included I	n Current Bud	<u>get</u>				
	0.80	0.80	0.80	Administrator	0.80	1.00	0.80
	8.50	9.50	9.20	Teacher (Includes Quest)	9.20	9.00	9.25
	0.70	0.80	0.40	Specialist*	0.40	0.50	0.50
_	1.00	1.00	1.00	Special Ed Teacher**	1.00	2.00	2.00
-	11.00	12.10	11.40	Certificated Subtotal	11.40	12.50	12.55
	_	_	0.88	Special Ed Aide	0.88	1.06	1.06
	0.38	0.38	0.38	Aide	0.38	0.38	0.38
	0.61	0.88	0.88	Nurse***	0.88	0.88	0.88
	1.00	1.00	1.00	Support	1.00	1.00	1.00
	1.00	1.00	1.00	Custodian	1.00	1.00	1.00
-	2.99	3.26	4.14	Non-Certificated Subtotal	4.14	4.32	4.32
_	13.99	15.36	15.54	Total	15.54	16.82	16.87

<sup>\* &</sup>quot;Specialists" as defined in the Alaska DEED Chart of Accounts includes: Guidance Counselors, Librarians, Psychologists, Speech Therapists, Occupational Therapists, Physical Therapists and Hearing Specialists who are also certificated employees.

<sup>\*\*\*</sup> Support staffing formula for nurses does not always provide enough coverage to comply with legal requirements, so nurses are staffed at a higher level than the formula.



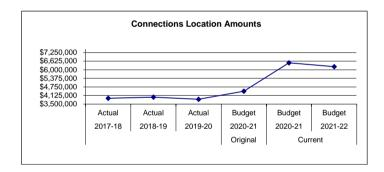
<sup>\*\* &</sup>quot;Special Ed Teachers" refers to all other certificated special ed teachers not listed as specialists.

Fund: 100 General Fund - Expenditures

Date: 04/05/21

Location: 80 Connections

2017-18 Actual	2018-19 Actual	2019-20 Actual	Account Description	Original 2020-21 Budget	Current 2020-21 Budget	2021-22 Budget	Change	% Of Change
\$ 1,221,790 377,401	\$ 1,317,141 357,465	\$ 1,244,480 312,964	3100 Certificated Salaries 3200 Non-Certificated Salaries	\$ 1,384,142 341,303	\$ 1,652,392 354,628	\$ 1,844,721 367,443	\$ 192,329 12,815	12 4
745,366	800,170	749,079	3500 Employee Benefits	965,380	964,411	1,262,235	297,824	31
2,344,557	2,474,776	2,306,523	Subtotal - Personnel Services	2,690,825	2,971,431	3,474,399	502,968	17
56,686	44,955	58,612	4100 Professional and Technical Services	50,000	87,837	50,000	(37,837)	(43)
14,652	13,558	7,207	4200 Staff Travel	27,687	16,437	27,687	11,250	68
4,222	12,251	5,234	4250 Student Travel	5,000	-	5,000	5,000	#DIV/0!
65,117	85,676	73,838	4300 Utility Services	70,426	82,193	70,320	(11,873)	(14)
239,245	227,710	242,405	4400 Other Purchased Services	256,691	811,831	507,691	(304,140)	(37)
913,738	986,634	984,804	4500 Supplies, Materials, and Media	1,150,861	2,128,975	1,902,196	(226,779)	(11)
5,060	6,322	9,594	4900 Other Expenses	4,874	4,874	4,874	-	-
				-		-		
1,298,720	1,377,106	1,381,694	Subtotal - Other	1,565,539	3,132,147	2,567,768	(564,379)	(18)
283,160	152,762	163,759	5100 Equipment	181,000	402,443	181,000	(221,443)	(55)
\$ 3,926,437	\$ 4,004,644	\$ 3,851,976	Location Totals	\$ 4,437,364	\$ 6,506,021	\$ 6,223,167	\$ (282,854)	(4)



Connections is the KPBSD homeschool program. We believe this is a viable educational option for parents who are committed to being involved in the education of their children. Connections and KPBSD provide instructional resources, curriculum counseling, technology, access to local school academics and activities, and funding to support student individual learning plans. Students receive the use of a Dell computer and HP printer for the school year. All students may participate in the District sports programs, as well as take up to two academic classes, including art, music, dance, world languages and/or PE in the local schools. Currently there are over 900 students enrolled, with traditional school students also taking correspondence enrichment courses. Our mission is to provide a variety of educational options to best support the child's total educational plan.

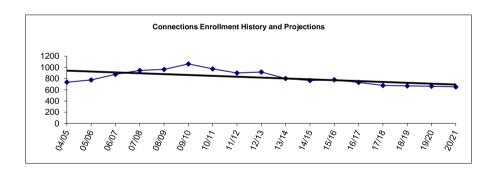
Fund: 100 General Fund - Expenditures **Location: 80 Connections** 

Date: 04/05/21

2017-18 Actual 772.00	2018-19 Actual 805.00	2019-20 Actual 869.00	Account Description Enrollment in ADM (9-12)	2020-21 Budget 810.00	Current 2020-21 Budget 1,803.00	2021-22 Budget 1,289.00
FTE's Included I	n Current Budg	<u>jet</u>				
1.00	1.00	1.00	Administrator	1.00	1.00	1.00
15.00	15.00	15.50	Teacher (Includes Quest)	16.00	20.12	21.00
-	0.01	-	Specialist*	-	-	-
1.00	1.00	1.00	Special Ed Teacher**	1.00	1.00	2.00
17.00	17.01	17.50	Certificated Subtotal	18.00	22.12	24.00
-	0.06	-	Aide	-	-	-
-	-	-	Nurse***	-	-	-
7.50	7.60	6.60	Support	6.60	7.60	7.60
0.25	0.25	0.25	Custodian	0.25	0.25	0.25
7.75	7.91	6.85	Non-Certificated Subtotal	6.85	7.85	7.85
24.75	24.92	24.35	Total	24.85	29.97	31.85

<sup>\* &</sup>quot;Specialists" as defined in the Alaska DEED Chart of Accounts includes: Guidance Counselors, Librarians, Psychologists, Speech Therapists, Occupational Therapists, Physical Therapists and Hearing Specialists who are also certificated employees.

<sup>\*\*\*</sup> Support staffing formula for nurses does not always provide enough coverage to comply with legal requirements, so nurses are staffed at a higher level than the formula.



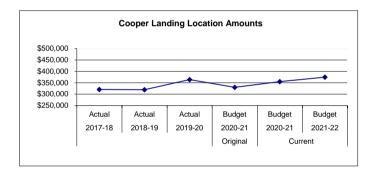
<sup>\*\* &</sup>quot;Special Ed Teachers" refers to all other certificated special ed teachers not listed as specialists.

Fund: 100 General Fund - Expenditures

Date: 04/05/21

Location: 32 Cooper Landing School

2017-18 Actual	2018-19 Actual	2019-20 Actual Account Description		Original 2020-21 Budget	Current 2020-21 Budget	2021-22 Budget	Change	% Of Change
\$ 100,787 69,954 101,386	\$ 103,400 68,397 99,844	\$ 106,385 57,998 101,308	3100 Certificated Salaries 3200 Non-Certificated Salaries 3500 Employee Benefits	\$ 122,700 48,047 105,890	\$ 108,447 72,227 120,504	\$ 109,209 76,232 133,299	\$ 762 4,005 12,795	1 6 11
272,127	271,641	265,691	Subtotal - Personnel Services	276,637	301,178	318,740	17,562	6
-	-	-	4100 Professional and Technical Services	-	-	-	-	-
2,687	1,997	2,580	4200 Staff Travel	1,350	1,350	1,350	-	-
14,714	18,803	31,975	4300 Utility Services	24,123	24,123	25,081	958	4
26,884	23,176	28,520	4350 Energy	24,188	24,188	26,194	2,006	8
709	307	63	4400 Other Purchased Services	396	551	375	(176)	(32)
3,249	3,327	34,839	4500 Supplies, Materials, and Media	2,728	3,185	2,445	(740)	(23)
10	348	348	4900 Other Expenses	478	478	478		-
48,253	47,958	98,325	Subtotal - Other	53,263	53,875	55,923	2,048	4
			5100 Equipment					-
\$ 320,380	\$ 319,599	\$ 364,016	Location Totals	\$ 329,900	\$ 355,053	\$ 374,663	\$ 19,610	6



Cooper Landing Schools serves students in grades K-12, and is located in Cooper Landing, Alaska. Cooper Landing is located on the banks of the Kenai River and Kenai Lake. Kenai Lake feeds into the Kenai River near mile 48 of the Sterling Highway in the heart of Cooper Landing. Desite the school's rural location, students have access to cutting edge technology and participate daily in distance education opportunities. Students have the opportunities to participate in activities that include music, drama, cross country skiing, downhill skiing, soccer and Battle of the Books.

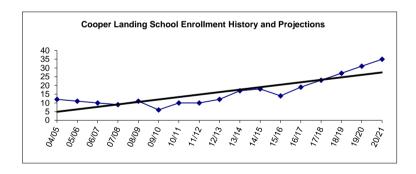
Date: 04/05/21

Fund: 100 General Fund - Expenditures Location: 32 Cooper Landing School

2017-18 Actual 15.00	2018-19 Actual 14.00	2019-20 Actual 13.00	Account Description Enrollment in ADM (K-12)	2020-21 Budget 14.00	Current 2020-21 Budget 11.00	2021-22 Budget 12.00
FTE's Included	In Current B	<u>ludget</u>				
0.10	0.10	0.10	Administrator	0.10	0.10	0.10
1.00	1.00	1.00	Teacher (Includes Quest)	1.00	1.00	1.00
-	-	-	Specialist* Special Ed Teacher**	-	-	-
			Special Ed Teacher		<u> </u>	
1.10	1.10	1.10	Certificated Subtotal	1.10	1.10	1.10
0.88	0.88	0.88	Aide	-	0.88	0.88
0.04	0.04	0.04	Nurse***	0.04	0.05	0.05
0.88	0.88	0.88	Support	0.88	0.88	0.88
0.50	0.50	0.50	Custodian	0.50	0.50	0.50
2.30	2.30	2.30	Non-Certificated Subtotal	1.42	2.31	2.31
2.00	2.00	2.00	Coca.ca Cubiciai	1.72	2.01	2.01
3.40	3.40	3.40	Total	2.52	3.41	3.41

<sup>\* &</sup>quot;Specialists" as defined in the Alaska DEED Chart of Accounts includes: Guidance Counselors, Librarians, Psychologists, Speech Therapists, Occupational Therapists, Physical Therapists and Hearing Specialists who are also certificated employees.

<sup>\*\*\*</sup> Support staffing formula for nurses does not always provide enough coverage to comply with legal requirements, so nurses are staffed at a higher level than the formula.

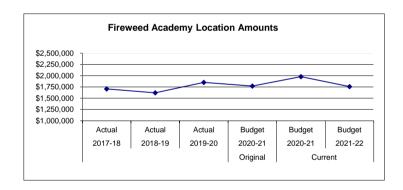


<sup>\*\* &</sup>quot;Special Ed Teachers" refers to all other certificated special ed teachers not listed as specialists.

Fund: 100 General Fund - Expenditures Location: 68 Fireweed Academy Charter

Date:	$\Omega A/$	กร	/21

2017-18 Actual	2018-19 Actual	2019-20 Actual	Account Description	Original 2020-21 Budget	Current 2020-21 Budget	2021-22 Budget	Change	% Of Change
\$ 625,027 169,568	\$ 667,749 170,675	\$ 720,390 187,284	3100 Certificated Salaries 3200 Non-Certificated Salaries	\$ 694,641 175,919	\$ 602,673 153,931	\$ 622,751 157,718	\$ 20,078 3,787	3 2
389,514	431,051	482,702	3500 Employee Benefits	522,263	432,859	491,777	58,918	14
1,184,109	1,269,475	1,390,376	Subtotal - Personnel Services	1,392,823	1,189,463	1,272,246	82,783	7
16,666	2,165	1,305	4100 Professional and Technical Services	-	2,800	-	(2,800)	_
14,640	9,424	15,887	4200 Staff Travel	-	100	-	(100)	(100)
18,394	18	211	4250 Student Travel	-	716	-	(716)	-
6,354	5,985	5,886	4300 Utility Services	-	5,679	-	(5,679)	(100)
44,119	37,116	35,559	4350 Energy	-	35,850	-	(35,850)	(100)
257,592	212,033	248,482	4400 Other Purchased Services	39,935	237,805	219,736	(18,069)	(8)
73,180	23,468	58,805	4500 Supplies, Materials, and Media	2,113	124,665	205,893	81,228	65
100	100	7,440	4900 Other Expenses	3,871	199,572	3,955	(195,617)	100
-	-	-	4900 Other Expenses - Additional Allowable	331,138	123,132	-	(123,132)	(100)
57,257	54,540	62,474	4950 Indirect Costs		55,280	56,531	1,251	2
488,302	344,849	436,049	Subtotal - Other	377,057	785,599	486,115	(299,484)	(38)
33,745	5,700	24,538	5100 Equipment		4,000	-	(4,000)	(100)
\$ 1,706,156	\$ 1,620,024	\$ 1,850,963	Location Totals	\$ 1,769,880	\$ 1,979,062	\$ 1,758,361	\$ (220,701)	(11)



Fireweed Academy, formely know as Homer Charter School, is located in Homer, Alaska, is housed at two sites: West Homer Elementary School and 813 East End Road. Homer is located on the north shore of Kachemak Bay on the southwestern Kenai Peninsula, at the southernmost point of the Sterling Highway. Fireweed Academy enrolls students in grades K-6.

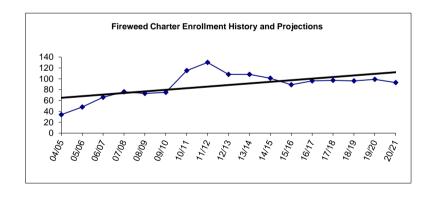
Date: 04/05/21

Fund: 100 General Fund - Expenditures Location: 68 Fireweed Academy Charter

2017-18 Actual 124.00  FTE's Included I	2018-19 Actual 119.00	2019-20 Actual 127.00	Account Description Enrollment in ADM (K-6)	2020-21 <u>Budget</u> 117.00	Current 2020-21 Budget 86.00	2021-22 Budget 112.00
1.00	1.00	1.00	Administrator	1.00	1.00	1.00
6.50	7.00	7.50	Teacher (Includes Quest)	7.00	6.00	6.00
0.60	0.15	0.39	Specialist*	0.39	0.31	0.31
1.00	1.00	1.00	Special Ed Teacher**	1.00	1.00	1.00
9.10	9.15	9.89	Certificated Subtotal	9.39	8.31	8.31
0.88	0.88	0.88	Special Ed Aide	0.88	0.88	0.88
2.10	1.47	1.88	Aide	1.88	1.88	1.88
0.32	0.32	0.32	Nurse***	0.32	0.32	0.32
1.00	1.00	1.00	Support	1.00	1.00	1.00
0.35	0.35	0.35	Custodian	0.35	0.35	0.35
4.65	4.02	4.43	Non-Certificated Subtotal	4.43	4.43	4.43
13.75	13.17	14.32	Total	13.82	12.74	12.74

<sup>\* &</sup>quot;Specialists" as defined in the Alaska DEED Chart of Accounts includes: Guidance Counselors, Librarians, Psychologists, Speech Therapists, Occupational Therapists, Physical Therapists and Hearing Specialists who are also certificated employees.

<sup>\*\*\*</sup> Support staffing formula for nurses does not always provide enough coverage to comply with legal requirements, so nurses are staffed at a higher level than the formula.

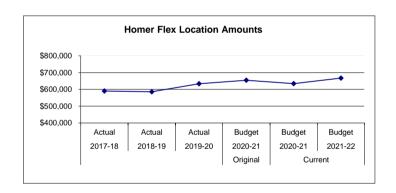


<sup>\*\* &</sup>quot;Special Ed Teachers" refers to all other certificated special ed teachers not listed as specialists.

Fund: 100 General Fund - Expenditures Location: 66 Homer Flex High School

Da	te:	04/	05	12

2017-18 Actual	2018-19 Actual	2019-20 Actual	Account Description	Original 2020-21 Budget	Current 2020-21 Budget	2021-22 Budget	Change	% Of Change
\$ 293,501 79,330	\$ 290,530 75,982	\$ 319,459 76,915	3100 Certificated Salaries 3200 Non-Certificated Salaries	\$ 319,001 77,524	\$ 317,860 71,168	\$ 327,778 74,748	\$ 9,918 3,580	3 5
186,882	190,343	209,179	3500 Employee Benefits	231,045	218,223	238,284	20,061	9
559,713	556,855	605,553	Subtotal - Personnel Services	627,570	607,251	640,810	33,559	6
_	-	-	4100 Professional and Technical Services	-	-	-	-	-
394	689	1,220	4200 Staff Travel	1,350	1,350	1,350	-	-
-	-	-	4250 Student Travel	-	-	-	-	-
3,229	13,924	12,536	4300 Utility Services	9,342	9,342	9,326	(16)	(0)
9,167	8,649	7,573	4350 Energy	8,759	8,759	8,462	(297)	(3)
10,785	540	349	4400 Other Purchased Services	588	588	588	-	-
5,065	3,944	3,842	4500 Supplies, Materials, and Media	5,721	5,821	5,720	(101)	(2)
1,324	1,277	1,174	4900 Other Expenses	1,097	1,097	1,097		-
29,964	29,023	26,694	Subtotal - Other	26,857	26,957	26,543	(414)	(2)
750		1,235	5100 Equipment					-
\$ 590,427	\$ 585,878	\$ 633,482	Location Totals	\$ 654,427	\$ 634,208	\$ 667,353	\$ 33,145	5



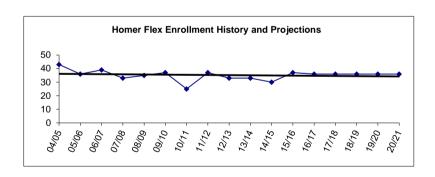
Homer Flex Alternative High School was started in 1990 to serve the needs of young people in grades 9-12 outside the traditional high school setting. The mission of the Flex School is to prepare students for success in the post-secondary world - academically, socially/emotionally, and vocationally. Homer Flex has implemented a standards/performance-based model where students earn their high school diploma through a set of eight standards, where they show the skills and content needed for a successful high school education. Homer Flex respects the students' choice to live an adult life; therefore behavior and standards are based on what is required in that environment. Homer Flex also houses Flexwood, where students design and create rustic furniture from recycled local wood and market it at various craft fairs and galleries. Homer is located on the north shore of Kachemak Bay on the southwestern Kenai Peninsula, at the southern most point of the Sterling Highway.

Fund: 100 General Fund - Expenditures Location: 66 Homer Flex High School

1.00
2.55
0.20
0.50
4.25
0.44
-
0.88
0.50
1.82
6.07

<sup>\* &</sup>quot;Specialists" as defined in the Alaska DEED Chart of Accounts includes: Guidance Counselors, Librarians, Psychologists, Speech Therapists, Occupational Therapists, Physical Therapists and Hearing Specialists who are also certificated employees.

<sup>\*\*\*</sup> Support staffing formula for nurses does not always provide enough coverage to comply with legal requirements, so nurses are staffed at a higher level than the formula.

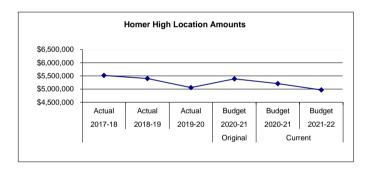


<sup>\*\* &</sup>quot;Special Ed Teachers" refers to all other certificated special ed teachers not listed as specialists.

Fund: 100 General Fund - Expenditures Date: 04/05/21

Location: 06 Homer High

2017-18	2018-19	2019-20	A	Original 2020-21	Current 2020-21	2021-22	0	% Of
Actual	Actual	Actual	Account Description	Budget	Budget	Budget	Change	Change
\$ 2,342,864	\$ 2,288,466	\$ 2,128,604	3100 Certificated Salaries	\$ 2,159,777	\$ 2,146,037	\$ 2,048,123	\$ (97,914)	(5)
917,711	920,771	835,216	3200 Non-Certificated Salaries	853,731	835,042	732,503	(102,539)	(12)
1,510,444	1,522,573	1,479,500	3500 Employee Benefits	1,721,855	1,527,722	1,570,359	42,637	3
4,771,019	4,731,810	4,443,320	Subtotal - Personnel Services	4,735,363	4,508,801	4,350,985	(157,816)	(4)
-	-	-	4100 Professional and Technical Services	-	-	-	-	-
17,518	11,793	12,378	4200 Staff Travel	9,050	9,050	9,050	-	-
37,959	31,170	31,647	4250 Student Travel	-	32,167	-	(32,167)	(100)
74,566	80,232	58,295	4300 Utility Services	75,432	75,432	69,627	(5,805)	(8)
492,059	451,006	402,733	4350 Energy	475,224	475,224	448,208	(27,016)	(6)
18,163	14,118	10,778	4400 Other Purchased Services	11,405	15,415	11,008	(4,407)	(29)
93,281	67,402	72,863	4500 Supplies, Materials, and Media	75,350	82,968	70,729	(12,239)	(15)
7,569	11,060	10,106	4900 Other Expenses	8,951	8,807	8,951	144	2
741,115	666,781	598,800	Subtotal - Other	655,412	699,063	617,573	(81,490)	(12)
6,149	3,936	15,699	5100 Equipment					-
\$ 5,518,283	\$ 5,402,527	\$ 5,057,819	Location Totals	\$ 5,390,775	\$ 5,207,864	\$ 4,968,558	\$ (239,306)	(5)



Homer High School serves students in grades 9-12, and is located in Homer on the north shore of Kachemak Bay on the southwestern Kenai Peninsula. Homer High maintains a comprehensive program focused on career-ready courses such as welding, small engines, and construction, as well as academically rigorous Advance Placement (AP) college preparation courses. Our fine arts and perfroming arts classes provide an opportunity for students to explore and demonstrate their creative talents. The Senior Service Project, required for graduation, encourages students to give back to the community with a minimum of 30 hours of community service.

Date: 04/05/21

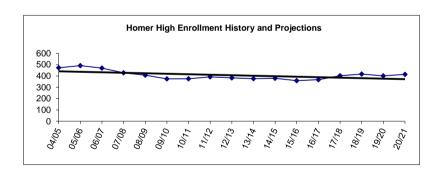
Fund: 100 General Fund - Expenditures

Location: 06 Homer High

2017-18 Actual 390.00	2018-19 Actual 389.00	2019-20 Actual 372.00	Account Description Enrollment in ADM (9-12)	2020-21 Budget 398.00	Current 2020-21 Budget 345.00	2021-22 Budget 360.00
FTE's Included I	n Current Buc	<u>lget</u>				
2.00 20.70 2.90 5.00	2.00 20.20 2.80 5.00	2.00 17.00 2.40 5.00	Administrator Teacher (Includes Quest) Specialist* Special Ed Teacher**	1.50 16.70 2.40 5.00	1.50 17.20 1.90 5.00	1.50 15.20 1.90 5.00
30.60	30.00	26.40	Certificated Subtotal	25.60	25.60	23.60
5.28 0.44 0.88 6.00 4.50	5.28 1.44 0.88 6.00 4.50	5.28 1.44 0.88 5.50 4.50	Special Ed Aide Aide Nurse*** Support Custodian	5.28 1.44 0.88 5.50 4.50	5.28 1.44 0.88 5.50 4.50	5.28 0.44 0.88 4.00 4.50
17.10	18.10	17.60	Non-Certificated Subtotal	17.60	17.60	15.10
47.70	48.10	44.00	Total	43.20	43.20	38.70

<sup>\* &</sup>quot;Specialists" as defined in the Alaska DEED Chart of Accounts includes: Guidance Counselors, Librarians, Psychologists, Speech Therapists, Occupational Therapists, Physical Therapists and Hearing Specialists who are also certificated employees.

<sup>\*\*\*</sup> Support staffing formula for nurses does not always provide enough coverage to comply with legal requirements, so nurses are staffed at a higher level than the formula.



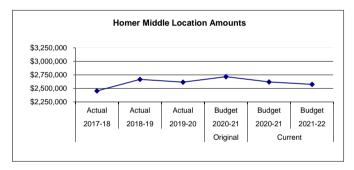
<sup>\*\* &</sup>quot;Special Ed Teachers" refers to all other certificated special ed teachers not listed as specialists.

Date: 04/05/21

Fund: 100 General Fund - Expenditures

Location: 13 Homer Middle School

2017-18 Actual	2018-19 Actual	2019-20 Actual	Account Description	Original 2020-21 Budget	Current 2020-21 Budget	2021-22 Budget	Change	% Of Change
\$ 1,101,593 407,684 774,092	\$ 1,157,937 449,950 878,159	\$ 1,136,906 403,600 892,073	3100 Certificated Salaries 3200 Non-Certificated Salaries 3500 Employee Benefits	\$ 1,184,064 420,401 944,086	\$ 1,131,277 419,044 890,554	\$ 1,084,311 426,055 898,533	\$ (46,966) 7,011 7,979	(4) 2 1
2,283,369	2,486,046	2,432,579	Subtotal - Personnel Services	2,548,551	2,440,875	2,408,899	(31,976)	(1)
1,333 4,390 10,570 122,268 2,615 27,662 714	832 3,536 12,019 131,407 2,213 29,230 1,328	1,561 4,335 8,966 119,629 1,600 29,986 113	4100 Professional and Technical Services 4200 Staff Travel 4250 Student Travel 4300 Utility Services 4350 Energy 4400 Other Purchased Services 4500 Supplies, Materials, and Media 4900 Other Expenses	1,350 - 9,669 124,716 2,400 28,191 1,327	1,350 4,713 9,669 124,716 2,400 33,911 1,327	1,350 - 9,458 124,434 2,264 26,503 1,327	(4,713) (211) (282) (136) (7,408)	(100) (2) (0) (6) (22)
169,552	180,565	166,190	Subtotal - Other	167,653	178,086	165,336	(12,750)	(7)
\$ 2,453,580	\$ 2,666,699	16,161 \$ 2,614,930	5100 Equipment  Location Totals	\$ 2,716,204	\$ 2,618,961	\$ 2,574,235	\$ (44,726)	(2)



Homer Middle School serves students in grades 7-8, and is located in Homer, Alaska. The staff of HMS is committed to maximizing learning opportunities for all students. With a district commitment towards maintaining low student/teacher ratios and via a process of *Continuous Improvement*, the teaching staff works collaboratively and strives for excellence. Homer is situated on the north shore of Kachemak Bay, roughly 218 road miles down the Kenai Peninsula from Anchorage. The community is noted as being at the southern terminus of the Sterling Highway, while providing connection with the Alaska Marine Highway System.

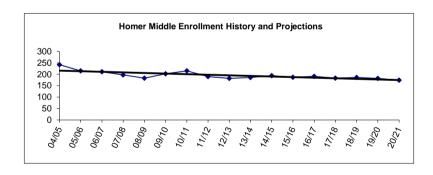
Date: 04/05/21

Fund: 100 General Fund - Expenditures Location: 13 Homer Middle School

					Current	
2017-18	2018-19	2019-20		2020-21	2020-21	2021-22
Actual	Actual	Actual	Account Description	Budget	Budget	Budget
186.00	194.00	175.00	Enrollment in ADM (7-8)	182.00	138.00	169.00
FTE's Included I	In Current Bud	<u>get</u>				
4.00	4.00	4.00	Administrator	4.00	4.00	4.00
1.00	1.00	1.00	Administrator	1.00	1.00	1.00
10.10	11.60	10.80	Teacher (Includes Quest)	10.80	10.30	8.30
1.15	0.70	0.40	Specialist*	0.40	0.85	0.80
3.00	3.00	3.00	Special Ed Teacher**	3.00	2.95	2.95
15.25	16.30	15.20	Certificated Subtotal	15.20	15.10	13.05
5.28	5.28	4.40	Special Ed Aide	4.40	4.40	4.40
0.88	0.88	0.88	Aide	0.88	0.88	0.88
0.73	0.88	0.88	Nurse***	0.88	0.88	0.88
1.00	1.50	1.00	Support	1.00	1.00	1.00
2.00	2.00	2.00	Custodian	2.00	2.00	2.00
9.89	10.54	9.16	Non-Certificated Subtotal	9.16	9.16	9.16
25.14	26.84	24.36	Total	24.36	24.26	22.21

<sup>\* &</sup>quot;Specialists" as defined in the Alaska DEED Chart of Accounts includes: Guidance Counselors, Librarians, Psychologists, Speech Therapists, Occupational Therapists, Physical Therapists and Hearing Specialists who are also certificated employees.

<sup>\*\*\*</sup> Support staffing formula for nurses does not always provide enough coverage to comply with legal requirements, so nurses are staffed at a higher level than the formula.

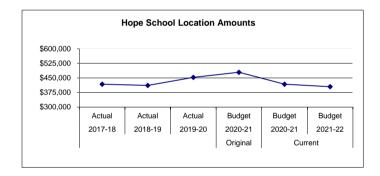


<sup>\*\* &</sup>quot;Special Ed Teachers" refers to all other certificated special ed teachers not listed as specialists.

Fund: 100 General Fund - Expenditures Location: 35 Hope Elementary / High

Date: 04/05/
--------------

2017-18 Actual	2018-19 Actual	2019-20 Actual	Account Description	Original 2020-21 Budget	Current 2020-21 Budget	2021-22 Budget	Change	% Of Change
\$ 109,249 102,967	\$ 107,583 98,687	\$ 120,390 103,442	3100 Certificated Salaries 3200 Non-Certificated Salaries	\$ 145,931 84,973	\$ 137,986 80,223	\$ 98,941 83,971	\$ (39,045) 3,748	(28) 5
117,336	116,841	115,552	3500 Employee Benefits	172,850	123,717	146,157	22,440	18
329,552	323,111	339,384	Subtotal - Personnel Services	403,754	341,926	329,069	(12,857)	(4)
-	-	-	4100 Professional and Technical Services	-	-	-	-	-
1,604	2,347	1,702	4200 Staff Travel	2,970	2,970	2,970	-	-
650	-	-	4250 Student Travel	-	-	-	-	-
25,674	26,831	26,623	4300 Utility Services	14,467	14,467	14,456	(11)	(0)
54,508	53,643	48,417	4350 Energy	53,163	53,163	52,189	(974)	(2)
396	435	305	4400 Other Purchased Services	417	417	563	146	35
5,680	4,985	35,977	4500 Supplies, Materials, and Media	3,524	4,136	4,681	545	13
125	197	227	4900 Other Expenses	1,013	1,013	1,013		-
88,637	88,438	113,251	Subtotal - Other	75,554	76,166	75,872	(294)	(0)
		170	5100 Equipment					-
\$ 418,189	\$ 411,549	\$ 452,805	Location Totals	\$ 479,308	\$ 418,092	\$ 404,941	\$ (13,151)	(3)



Hope School serves students in grades K-12 and is located in Hope, Alaska. Hope lies on the northern end of the Kenai Peninsula, on the south shore of the Turnagain Arm of Cook Inlet. Hope residents who are specialists in science, art and music volunteer at the school and help the teacher to provide a well-rounded education to students in all grades. Activities offered to the students include cross country skiing, downhill skiing, snowboarding, welding, small engine repair and battle of the books. Hope School prides itself on the unique learning environment it provides to students.

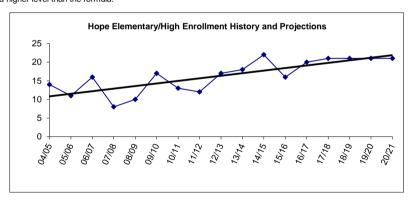
Date: 04/05/21

Fund: 100 General Fund - Expenditures Location: 35 Hope Elementary / High

2017-18 Actual 17.00	2018-19 Actual 17.00 n Current Bud	2019-20 Actual 16.00	Account Description Enrollment in ADM (K-12)	2020-21 Budget 16.00	Current 2020-21 Budget 27.00	2021-22 Budget 30.00
0.10	0.10	0.10	Administrator	0.10	0.10	0.20
1.10	1.10	2.00	Teacher (Includes Quest)	2.00	2.00	1.00
-	-	-	Specialist*	-	-	-
	0.17	0.08	Special Ed Teacher**	0.08	0.30	0.30
1.20	1.37	2.18	Certificated Subtotal	2.18	2.40	1.50
-	-	0.88	Special Ed Aide	0.88	0.92	0.92
0.04	0.04	0.04	Nurse***	0.04	0.04	0.04
0.88	0.88	0.88	Aide	-	-	-
0.88	0.88	0.88	Support	0.88	0.88	0.88
0.50	0.50	0.50	Custodian	0.50	0.50	0.50
2.30	2.30	3.18	Non-Certificated Subtotal	2.30	2.34	2.34
3.50	3.67	5.36	Total	4.48	4.74	3.84

<sup>\* &</sup>quot;Specialists" as defined in the Alaska DEED Chart of Accounts includes: Guidance Counselors, Librarians, Psychologists, Speech Therapists, Occupational Therapists, Physical Therapists and Hearing Specialists who are also certificated employees.

<sup>\*\*\*</sup> Support staffing formula for nurses does not always provide enough coverage to comply with legal requirements, so nurses are staffed at a higher level than the formula.

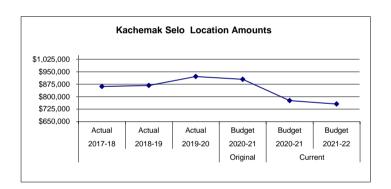


<sup>\*\* &</sup>quot;Special Ed Teachers" refers to all other certificated special ed teachers not listed as specialists.

Fund: 100 General Fund - Expenditures Location: 56 Kachemak Selo Elementary / High

ate	 11	n	= 10	

2017-18 Actual	2018-19 Actual	2019-20 Actual	Account Description	Original 2020-21 Budget	Current 2020-21 Budget	2021-22 Budget	Change	% Of Change
\$ 310,369 155,813 289,265	\$ 307,587 160,423 298,099	\$ 321,535 154,439 314,327	3100 Certificated Salaries 3200 Non-Certificated Salaries 3500 Employee Benefits	\$ 327,876 155,680 314,548	\$ 219,475 160,292 289,569	\$ 214,264 157,916 278,672	\$ (5,211) (2,376) (10,897)	(2) (1) (4)
755,447	766,109	790,301	Subtotal - Personnel Services	798,104	669,336	650,852	(18,484)	(3)
12,890 1,030 7,881 19,195 51,507 12,942 210	12,678 1,507 7,638 17,129 50,243 11,862 620	13,876 235 9,769 17,895 50,075 38,572 586	4100 Professional and Technical Services 4200 Staff Travel 4250 Student Travel 4300 Utility Services 4350 Energy 4400 Other Purchased Services 4500 Supplies, Materials, and Media 4900 Other Expenses	22,535 - 7,962 18,207 50,858 6,053 1,215	22,535 - 7,962 18,207 50,858 6,509 1,215	22,535 - 7,829 18,073 50,754 4,678 1,215	(133) (134) (104) (1,831)	(2) (1) (0) (28)
105,655	101,677	131,008	Subtotal - Other	106,830	107,286	105,084	(2,202)	(2)
82			5100 Equipment					-
\$ 861,184	\$ 867,786	\$ 921,309	Location Totals	\$ 904,934	\$ 776,622	\$ 755,936	\$ (20,686)	(3)



Kachemak Selo School is a K-12 school, and is located 28 miles east of Homer in a remote village. Kachemak Selo is too small to have organized athletic programs by itself. However, we participate in the Homer co-op Hockey program, as well as participate with Razdolna and Vosnesenka in co-op football, wrestling and soccer programs. Our high school students participate each year in construction and welding academies. We have provided a sewing academy for our middle and high school students in the winter months. On even years we organize an Artist in the School residency; odd years our upper elementary school students overnight at the Kasitsna Bay research facility to study plankton and intertidal invertebrates.

Date: 04/05/21

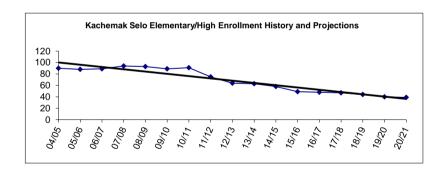
Fund: 100 General Fund - Expenditures

Location: 56 Kachemak Selo Elementary / High

2017-18 Actual 45.00	2018-19 Actual 43.00	2019-20 Actual 38.00	Account Description Enrollment in ADM (K-12)	2020-21 Budget 41.00	Current 2020-21 Budget 32.00	2021-22 Budget 31.00
FTE's Included I	n Current Bud	get				
0.50	0.30	0.30	Administrator	0.20	0.30	0.20
3.50	3.50	3.50	Teacher (Includes Quest)	3.50	2.50	2.50
0.16	0.16	0.16	Specialist*	0.16	0.10	0.10
0.40	0.40	0.40	Special Ed Teacher**	0.40	0.40	0.40
4.56	4.36	4.36	Certificated Subtotal	4.26	3.30	3.20
-	-	0.88	Special Ed Aide	0.88	0.88	0.88
1.50	1.50	1.50	Aide	1.50	1.50	1.50
0.15	-	-	Nurse***	-	-	-
0.88	0.88	0.88	Support	0.88	0.88	0.88
0.75	0.75	0.75	Custodian	0.75	0.75	0.75
3.28	3.13	4.01	Non-Certificated Subtotal	4.01	4.01	4.01
7.84	7.49	8.37	Total	8.27	7.31	7.21

<sup>\* &</sup>quot;Specialists" as defined in the Alaska DEED Chart of Accounts includes: Guidance Counselors, Librarians, Psychologists, Speech Therapists, Occupational Therapists, Physical Therapists and Hearing Specialists who are also certificated employees.

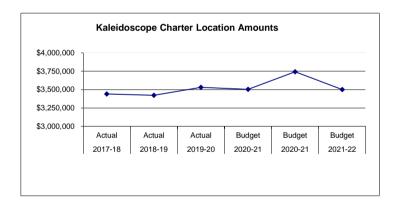
<sup>\*\*\*</sup> Support staffing formula for nurses does not always provide enough coverage to comply with legal requirements, so nurses are staffed at a higher level than the formula.



<sup>\*\* &</sup>quot;Special Ed Teachers" refers to all other certificated special ed teachers not listed as specialists.

Fund: 100 General Fund - Expenditures Location: 63 Kaleidoscope Charter School

2017-18 Actual	2018-19 Actual	2019-20 Actual	Account Description	Original 2020-21 Budget	Current 2020-21 Budget	2021-22 Budget	Change	% Of Change
\$ 1.416.117	\$ 1,316,767	\$ 1,350,504	3100 Certificated Salaries	\$ 1.344.317	\$ 1,324,703	\$ 1,349,148	\$ 24,445	2
322,903	293,235	330,446	3200 Non-Certificated Salaries	357,351	360,027	397,919	37,892	11
830,922	779,252	833,286	3500 Employee Benefits	854,035	893,076	1,062,583	169,507	19
			1.7					
2,569,942	2,389,254	2,514,236	Subtotal - Personnel Services	2,555,703	2,577,806	2,809,650	231,844	9
								#50 //al
35,688	22,595	30,141	4100 Professional and Technical Services	-	-	-	-	#DIV/0!
2,729	28	-	4200 Staff Travel	-	-	-		
-	5,130	1,780	4250 Student Travel	-	700	-	(700)	(100)
7,608	6,537	7,666	4300 Utility Services	6,800	6,800	3,900	(2,900)	(43)
87,914	81,224	78,523	4350 Energy	81,000	81,000	68,455	(12,545)	(15)
581,791	571,462	602,355	4400 Other Purchased Services	4,695	608,415	632,402	23,987	4
48,587	186,350	138,286	4500 Supplies, Materials, and Media	82,410	65,563	(22,149)	(87,712)	(134)
220	275	220	4900 Other Expenses	7,663	311,179	7,873	(303,306)	(97)
-	-	-	4900 Other Expenses - Additional Allowable	655,444	(18,454)	-	18,454	100
106,539	108,287	109,168	4950 Indirect Costs	109,531	108,968	-	(108,968)	(100)
871,076	981,888	968,139	Subtotal - Other	947,543	1,164,171	690,481	(473,690)	(41)
99	51,597	49,200	5100 Equipment		1,100		(1,100)	(100)
\$ 3,441,117	\$ 3,422,739	\$ 3,531,575	Location Totals	\$ 3,503,246	\$ 3,743,077	\$ 3,500,131	\$ (242,946)	(6)



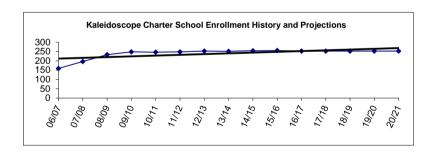
Kaleidoscope School of Arts and Science is a charter school opened in the fall of 2004 and serves grades K-6 students. The arts and sciences are integrated into the core curriculum using thematic instruction. Instructional strategies are based upon current brain research and emphasize the inquiry method of instruction. Positive behavior and student responsibility are enhanced by teaching and modeling lifelong guidelines and life skills each day. The school mission includes the use of "real life" experiences along with hands-on learning to make the subject matter relevant to young children.

Fund: 100 General Fund - Expenditures Location: 63 Kaleidoscope Charter School Date: 04/05/21

Staff in FTE	_	2017-18 Actual 259.00	2018-19 Actual 258.00	2019-20 Actual 260.00	Account Description Enrollment in ADM (K-5)	2020-21 Budget 260.00	Current 2020-21 Budget 220.00	2021-22 Budget 260.00
1.00         1.00         1.00         Administrator         1.00         1.00         1.00         1.00         1.00         1.00         1.00         1.00         1.00         1.00         1.00         1.00         15.00         15.00         15.00         15.00         15.00         15.00         15.00         15.00         15.00         15.00         15.00         15.00         15.00         15.00         16.50         15.00<	FT							
15.75         15.25         15.25         Teacher (Includes Quest)         15.25         15.00         15.00           1.10         -         0.70         Specialist*         0.70         0.70         0.65           1.00         1.00         1.00         1.00         1.00         1.00         1.00           18.85         17.25         17.95         Certificated Subtotal         17.95         17.70         17.65           0.88         0.88         -         Special Ed Aide         -         0.88         0.88           2.88         3.00         4.00         Aide         4.00         3.63         3.63           0.75         0.75         0.94         Nurse***         0.94         0.88         0.88           1.81         1.94         1.94         Support         1.94         1.94         1.94           1.50         1.50         2.00         Custodian         2.00         2.00         2.00           7.82         8.07         8.88         Non-Certificated Subtotal         8.88         9.33         9.33								
1.10         -         0.70         Specialist*         0.70         0.70         0.65           1.00         1.00         1.00         1.00         1.00         1.00         1.00           18.85         17.25         17.95         Certificated Subtotal         17.95         17.70         17.65           0.88         0.88         -         Special Ed Aide         -         0.88         0.88           2.88         3.00         4.00         Aide         4.00         3.63         3.63           0.75         0.75         0.94         Nurse***         0.94         0.88         0.88           1.81         1.94         1.94         Support         1.94         1.94         1.94           1.50         1.50         2.00         Custodian         2.00         2.00         2.00           7.82         8.07         8.88         Non-Certificated Subtotal         8.88         9.33         9.33								
1.00         1.00         1.00         Special Ed Teacher**         1.00         1.00         1.00           18.85         17.25         17.95         Certificated Subtotal         17.95         17.70         17.65           0.88         0.88         -         Special Ed Aide         -         0.88         0.88           2.88         3.00         4.00         Aide         4.00         3.63         3.63           0.75         0.75         0.94         Nurse***         0.94         0.88         0.88           1.81         1.94         1.94         Support         1.94         1.94         1.94           1.50         1.50         2.00         Custodian         2.00         2.00         2.00           7.82         8.07         8.88         Non-Certificated Subtotal         8.88         9.33         9.33			15.25		,			
18.85         17.25         17.95         Certificated Subtotal         17.95         17.70         17.65           0.88         0.88         -         Special Ed Aide         -         0.88         0.88           2.88         3.00         4.00         Aide         4.00         3.63         3.63           0.75         0.75         0.94         Nurse***         0.94         0.88         0.88           1.81         1.94         1.94         Support         1.94         1.94         1.94           1.50         1.50         2.00         Custodian         2.00         2.00         2.00           7.82         8.07         8.88         Non-Certificated Subtotal         8.88         9.33         9.33		1.10	-	0.70	Specialist*	0.70	0.70	0.65
0.88         0.88         -         Special Ed Aide         -         0.88         0.88           2.88         3.00         4.00         Aide         4.00         3.63         3.63           0.75         0.75         0.94         Nurse***         0.94         0.88         0.88           1.81         1.94         1.94         Support         1.94         1.94         1.94           1.50         1.50         2.00         Custodian         2.00         2.00         2.00           7.82         8.07         8.88         Non-Certificated Subtotal         8.88         9.33         9.33	_	1.00	1.00	1.00	Special Ed Teacher**	1.00	1.00	1.00
2.88       3.00       4.00       Aide       4.00       3.63       3.63         0.75       0.75       0.94       Nurse***       0.94       0.88       0.88         1.81       1.94       1.94       Support       1.94       1.94       1.94         1.50       1.50       2.00       Custodian       2.00       2.00       2.00         7.82       8.07       8.88       Non-Certificated Subtotal       8.88       9.33       9.33	_	18.85	17.25	17.95	Certificated Subtotal	17.95	17.70	17.65
0.75         0.75         0.94         Nurse***         0.94         0.88         0.88           1.81         1.94         1.94         Support         1.94         1.94         1.94           1.50         1.50         2.00         Custodian         2.00         2.00         2.00           7.82         8.07         8.88         Non-Certificated Subtotal         8.88         9.33         9.33		0.88	0.88	-	Special Ed Aide	-	0.88	0.88
1.81     1.94     1.94     Support     1.94     1.94     1.94       1.50     1.50     2.00     Custodian     2.00     2.00     2.00       7.82     8.07     8.88     Non-Certificated Subtotal     8.88     9.33     9.33		2.88	3.00	4.00	Aide	4.00	3.63	3.63
1.50         1.50         2.00         Custodian         2.00         2.00         2.00           7.82         8.07         8.88         Non-Certificated Subtotal         8.88         9.33         9.33		0.75	0.75	0.94	Nurse***	0.94	0.88	0.88
1.50         1.50         2.00         Custodian         2.00         2.00         2.00           7.82         8.07         8.88         Non-Certificated Subtotal         8.88         9.33         9.33		1.81	1.94	1.94	Support	1.94	1.94	1.94
		1.50	1.50	2.00	• •	2.00	2.00	2.00
<u>26.67</u> <u>25.32</u> <u>26.83</u> Total <u>26.83</u> <u>27.03</u> <u>26.98</u>	_	7.82	8.07	8.88	Non-Certificated Subtotal	8.88	9.33	9.33
	=	26.67	25.32	26.83	Total	26.83	27.03	26.98

<sup>\* &</sup>quot;Specialists" as defined in the Alaska DEED Chart of Accounts includes: Guidance Counselors, Librarians, Psychologists, Speech Therapists, Occupational Therapists, Physical Therapists and Hearing Specialists who are also certificated employees.

#### Charter school staffing is not determined by district staffing formulae



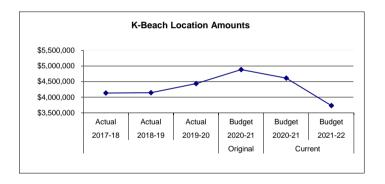
<sup>\*\* &</sup>quot;Special Ed Teachers" refers to all other certificated special ed teachers not listed as specialists.

<sup>\*\*\*</sup> Support staffing formula for nurses does not always provide enough coverage to comply with legal requirements, so nurses are staffed at a higher level than the formula.

Fund: 100 General Fund - Expenditures Location: 48 K-Beach Elementary

Dat		

2017-18 Actual	2018-19 Actual	2019-20 Actual	Account Description	Original 2020-21 Budget	Current 2020-21 Budget	2021-22 Budget	Change	% Of Change
\$ 2,152,327 490,730 1,276,718	\$ 2,204,770 488,464 1,191,369	\$ 2,284,842 493,384 1,314,605	3100 Certificated Salaries 3200 Non-Certificated Salaries 3500 Employee Benefits	\$ 2,495,502 515,205 1,679,953	\$ 2,435,464 517,000 1,458,923	\$ 1,783,853 486,160 1,279,688	\$ (651,611) (30,840) (179,235)	(27) (6) (12)
3,919,775	3,884,603	4,092,831	Subtotal - Personnel Services	4,690,660	4,411,387	3,549,701	(861,686)	(20)
- - 20 12,857	39,389 98 - 13,547	- 507 - 14,483	4100 Professional and Technical Services 4200 Staff Travel 4250 Student Travel 4300 Utility Services	- 1,350 - 14,345	900 - 14,416	1,350 - 14,392	- 450 (24)	50
12,057	130,348	135,120	4350 Energy	125,878	125,878	129,586	3,708	(0) 3
4,157	4,500	4,219	4400 Other Purchased Services	4,948	5,069	3,403	(1,666)	(33)
65,618 100	70,886 700	186,309 1,400	4500 Supplies, Materials, and Media 4900 Other Expenses	46,286 1,609	51,013 1,609	32,702 909	(18,311) (700)	(36) 100
206,041	259,468	342,038	Subtotal - Other	194,416	198,885	182,342	(16,543)	(8)
9,387	97		5100 Equipment		420		(420)	-
\$ 4,135,203	\$ 4,144,168	\$ 4,434,869	Location Totals	\$ 4,885,076	\$ 4,610,692	\$ 3,732,043	\$ (878,649)	(19)



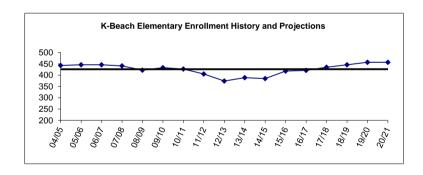
K-Beach Elementary School serves grades K-6, and is located in Soldotna, is one of the larger elementary schools in the Kenai Peninsula Borough School District. Our highly qualified staff, motivated students, supportive parents and involved community members collaborate to ensure our students succeed both academically and socially. Our dedication to providing effective instruction to all our students has shown in the progress of our students. It is K-Beach Elementary School's mission to provide every student with a caring and safe environment, where every student counts and their potential as students and citizens can be realized.

Fund: 100 General Fund - Expenditures Location: 48 K-Beach Elementary

TET's Included In Current Budget	_	2017-18 Actual 395.00	2018-19 Actual 414.00	2019-20 Actual 444.00	Account Description Enrollment in ADM (K-6)	2020-21 Budget 450.00	Current 2020-21 Budget 281.00	2021-22 Budget 302.00
22.00         22.00         23.50         Teacher (Includes Quest)         23.50         22.50         13.50           2.28         2.26         1.98         Specialist*         1.98         2.06         2.06           3.00         3.00         3.00         Special Ed Teacher**         4.00         4.00         4.00           28.28         28.26         29.98         Certificated Subtotal         31.48         30.56         20.56           6.04         6.89         6.01         Special Ed Aide         6.01         6.05         6.05           0.44         0.44         0.44         Aide         0.44         0.44         0.44           0.88         0.88         1.00         Nurse***         1.00         1.00         1.00           1.50         1.50         1.50         Support         1.50         1.50         1.50           3.00         3.00         3.00         Custodian         3.00         3.00         2.50	<u>F1</u>	E's Included I	n Current Bud	get				
2.28         2.26         1.98         Specialist*         1.98         2.06         2.06           3.00         3.00         3.00         Special Ed Teacher**         4.00         4.00         4.00           28.28         28.26         29.98         Certificated Subtotal         31.48         30.56         20.56           6.04         6.89         6.01         Special Ed Aide         6.01         6.05         6.05           0.44         0.44         0.44         Aide         0.44         0.44         0.44           0.88         0.88         1.00         Nurse***         1.00         1.00         1.00           1.50         1.50         1.50         Support         1.50         1.50         1.00           3.00         3.00         3.00         Custodian         3.00         3.00         2.50           11.86         12.71         11.95         Non-Certificated Subtotal         11.95         11.99         10.99		1.00	1.00	1.50	Administrator	2.00	2.00	1.00
3.00         3.00         3.00         Special Ed Teacher**         4.00         4.00         4.00           28.28         28.26         29.98         Certificated Subtotal         31.48         30.56         20.56           6.04         6.89         6.01         Special Ed Aide         6.01         6.05         6.05           0.44         0.44         0.44         0.44         0.44         0.44         0.44         0.44         0.44         0.44         0.44         0.00         1.00         1.00         1.00         1.00         1.00         1.00         1.00         1.00         1.00         1.00         3.00         3.00         3.00         2.50         2.50         11.86         12.71         11.95         Non-Certificated Subtotal         11.95         11.99         10.99		22.00	22.00	23.50	Teacher (Includes Quest)	23.50	22.50	13.50
28.28         28.26         29.98         Certificated Subtotal         31.48         30.56         20.56           6.04         6.89         6.01         Special Ed Aide         6.01         6.05         6.05           0.44         0.44         0.44         0.44         0.44         0.44         0.44         0.44           0.88         0.88         1.00         Nurse***         1.00         1.00         1.00           1.50         1.50         1.50         Support         1.50         1.50         1.50           3.00         3.00         3.00         Custodian         3.00         3.00         2.50           11.86         12.71         11.95         Non-Certificated Subtotal         11.95         11.99         10.99		2.28	2.26	1.98	Specialist*	1.98	2.06	2.06
6.04         6.89         6.01         Special Ed Aide         6.01         6.05         6.05           0.44         0.44         0.44         Aide         0.44         0.44         0.44           0.88         0.88         1.00         Nurse***         1.00         1.00         1.00           1.50         1.50         1.50         Support         1.50         1.50         1.00           3.00         3.00         3.00         Custodian         3.00         3.00         2.50           11.86         12.71         11.95         Non-Certificated Subtotal         11.95         11.99         10.99		3.00	3.00	3.00	Special Ed Teacher**	4.00	4.00	4.00
0.44         0.44         0.44         Aide         0.44 <td< td=""><td>-</td><td>28.28</td><td>28.26</td><td>29.98</td><td>Certificated Subtotal</td><td>31.48</td><td>30.56</td><td>20.56</td></td<>	-	28.28	28.26	29.98	Certificated Subtotal	31.48	30.56	20.56
0.44         0.44         0.44         Aide         0.44 <td< td=""><td></td><td>6.04</td><td>6.89</td><td>6.01</td><td>Special Ed Aide</td><td>6.01</td><td>6.05</td><td>6.05</td></td<>		6.04	6.89	6.01	Special Ed Aide	6.01	6.05	6.05
1.50     1.50     1.50     Support     1.50     1.50     1.00       3.00     3.00     3.00     Custodian     3.00     3.00     2.50       11.86     12.71     11.95     Non-Certificated Subtotal     11.95     11.99     10.99		0.44			•	0.44	0.44	0.44
3.00         3.00         3.00         Custodian         3.00         3.00         2.50           11.86         12.71         11.95         Non-Certificated Subtotal         11.95         11.99         10.99		0.88	0.88	1.00	Nurse***	1.00	1.00	1.00
3.00         3.00         3.00         Custodian         3.00         3.00         2.50           11.86         12.71         11.95         Non-Certificated Subtotal         11.95         11.99         10.99		1.50	1.50	1.50	Support	1.50	1.50	1.00
		3.00	3.00	3.00	• •	3.00	3.00	2.50
40.14 40.97 41.93 Total 43.43 42.55 31.55	-	11.86	12.71	11.95	Non-Certificated Subtotal	11.95	11.99	10.99
	-	40.14	40.97	41.93	Total	43.43	42.55	31.55

<sup>\* &</sup>quot;Specialists" as defined in the Alaska DEED Chart of Accounts includes: Guidance Counselors, Librarians, Psychologists, Speech Therapists, Occupational Therapists, Physical Therapists and Hearing Specialists who are also certificated employees.

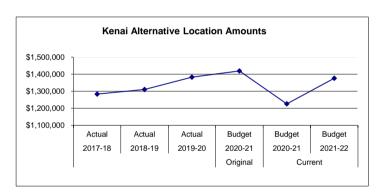
<sup>\*\*\*</sup> Support staffing formula for nurses does not always provide enough coverage to comply with legal requirements, so nurses are staffed at a higher level than the formula.



<sup>\*\* &</sup>quot;Special Ed Teachers" refers to all other certificated special ed teachers not listed as specialists.

Fund: 100 General Fund - Expenditures Location: 67 Kenai Alternative High School Date: 04/05/21

2017-18 Actual	2018-19 Actual	2019-20 Actual	Account Description	Original 2020-21 Budget	Current 2020-21 Budget	2021-22 Budget	Change	% Of Change
\$ 637,985 151,604	\$ 643,118 148,314	\$ 676,061 148,273	3100 Certificated Salaries 3200 Non-Certificated Salaries	\$ 686,378 155,600	\$ 609,529 135,781	\$ 656,866 141,327	\$ 47,337 5,546	8 4
371,767	391,119	429,720	3500 Employee Benefits	446,692	349,355	447,526	98,171	28
1,161,356	1,182,551	1,254,054	Subtotal - Personnel Services	1,288,670	1,094,665	1,245,719	151,054	14
40,000	38,000	40,000	4100 Professional and Technical Services	40,000	40,000	40,000	-	-
-	-	-	4200 Staff Travel	675	675	675	-	-
-	-	-	4250 Student Travel	-	-	-	-	-
3,462	14,749	13,871	4300 Utility Services	11,660	11,660	11,601	(59)	(1)
61,444	66,661	66,513	4350 Energy	66,760	66,760	64,872	(1,888)	(3)
10,640	275	362	4400 Other Purchased Services	793	793	929	136	17
5,489	6,655	6,573	4500 Supplies, Materials, and Media	9,197	9,997	10,669	672	7
1,419	1,454	1,472	4900 Other Expenses	1,604	1,604	1,604	-	-
								-
122,454	127,794	128,791	Subtotal - Other	130,689	131,489	130,350	(1,139)	(1)
			5100 Equipment					-
\$ 1,283,810	\$ 1,310,345	\$ 1,382,845	Location Totals	\$ 1,419,359	\$ 1,226,154	\$ 1,376,069	\$ 149,915	12



Kenai Alternative High School, is housed in the old Kenai Elementary building in downtown Kenai, sharing the building with Aurora Borealis Charter School and the Boys and Girls Club. Original construction of the building was in 1949 with the most recent renovations being completed in 1999. Kenai is located on the western coast of the Kenai Peninsula, fronting Cook Inlet. It lies on the western boundary of the Kenai National Wildlife Refuge, on the Kenai Spur Highway. Kenai Alternative High School enrolls about 85 students in grades 9 - 12.

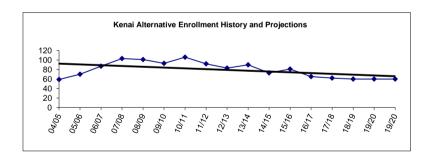
Fund: 100 General Fund - Expenditures Location: 67 Kenai Alternative High School

Date: 04/05/21

2017-18 Actual 82.00	2018-19 Actual 74.00	2019-20 Actual 67.00	Account Description Enrollment in ADM (9-12)	2020-21 Budget 52.00	Current 2020-21 Budget 40.00	2021-22 Budget 65.00
FTE's Included I	n Current Bud	get				
1.00	1.00	1.00	Administrator	1.00	1.00	1.00
4.50	4.50	4.50	Teacher (Includes Quest)	4.55	4.00	4.50
0.41	0.39	0.60	Specialist*	0.60	0.40	0.40
1.50	1.50	1.50	Special Ed Teacher**	1.50	1.50	1.63
7.41	7.39	7.60	Certificated Subtotal	7.65	6.90	7.53
1.82	1.84	1.76	Special Ed Aide	1.76	1.76	1.76
0.18	-	-	Nurse***	-	-	-
1.00	1.00	1.00	Support	1.00	1.00	1.00
0.88	0.88	0.88	Custodian	0.88	0.88	0.88
3.88	3.72	3.64	Non-Certificated Subtotal	3.64	3.64	3.64
11.29	11.11	11.24	Total	11.29	10.54	11.17

<sup>\* &</sup>quot;Specialists" as defined in the Alaska DEED Chart of Accounts includes: Guidance Counselors, Librarians, Psychologists, Speech Therapists, Occupational Therapists, Physical Therapists and Hearing Specialists who are also certificated employees.

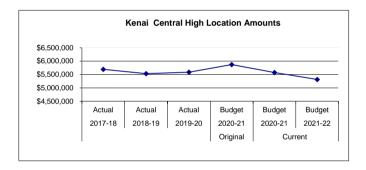
<sup>\*\*\*</sup> Support staffing formula for nurses does not always provide enough coverage to comply with legal requirements, so nurses are staffed at a higher level than the formula.



<sup>\*\* &</sup>quot;Special Ed Teachers" refers to all other certificated special ed teachers not listed as specialists.

Fund: 100 General Fund - Expenditures Location: 07 Kenai Central High

2017-18 Actual	2018-19 Actual	2019-20 Actual	Account Description	Original 2020-21 Budget	Current 2020-21 Budget	2021-22 Budget	Change	% Of Change
\$ 2,722,548 657,179 1,552,542	\$ 2,623,470 673,054 1,545,941	\$ 2,509,243 732,061 1,647,255	3100 Certificated Salaries 3200 Non-Certificated Salaries 3500 Employee Benefits	\$ 2,542,193 774,009 1,879,954	\$ 2,416,404 776,198 1,669,290	\$ 2,143,412 781,575 1,729,266	\$ (272,992) 5,377 59,976	(11) 1 4
4,932,269	4,842,465	4,888,559	Subtotal - Personnel Services	5,196,156	4,861,892	4,654,253	(207,639)	(4)
8,774 30,982 47,585 523,322 18,257 106,707 8,468	7,567 24,511 41,071 483,187 18,474 93,036 11,599	9,125 25,096 38,943 480,788 12,261 108,652 11,644	4100 Professional and Technical Services 4200 Staff Travel 4250 Student Travel 4300 Utility Services 4350 Energy 4400 Other Purchased Services 4500 Supplies, Materials, and Media 4900 Other Expenses	6,850 - 49,472 504,970 12,770 89,426 12,066	6,850 25,482 49,472 504,970 18,871 92,768 12,066	6,850 - 51,876 495,766 12,227 82,593 12,066	(25,482) 2,404 (9,204) (6,644) (10,175)	(100) 5 (2) (35) (11)
744,095	679,445	686,509	Subtotal - Other	675,554	710,479	661,378	(49,101)	(7)
16,747	10,320	10,400	5100 Equipment		4,206		(4,206)	(100)
\$ 5,693,111	\$ 5,532,230	\$ 5,585,468	Location Totals	\$ 5,871,710	\$ 5,576,577	\$ 5,315,631	\$ (260,946)	(5)



Kenai Central High School serves students in grades 9-12, and is located in Kenai, Alaska. Kenai in located on the western coast of the Kenai Peninsula, fronting Cook Inlet. A wide variety of clubs, activities, and athletics provide all students an opportunity to get involved in school life outside of the classroom, which include Caring for the Kenai, National Honor Society, Leadership and Student Council. The school has always espoused the values of a solid work ethic, good citizenship, and a sense of morality that suports the community's values. Students are encouraged to develop a sense of responsibilty that enables them to be both self-disciplined and self reliant. Kenai Central High Schols provides all students with a comprehensive system of support ina positive environment where they will develop skills to become productive citizens in a global community.

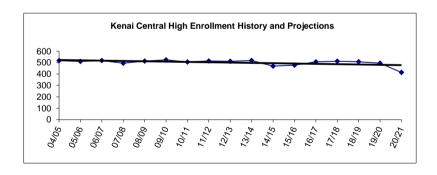
Fund: 100 General Fund - Expenditures Location: 07 Kenai Central High

Data:	

_	2017-18 Actual 450.00	2018-19 Actual 463.00	2019-20 Actual 434.00	Account Description Enrollment in ADM (9-12)	2020-21 Budget 455.00	Current 2020-21 Budget 360.00	2021-22 Budget 403.00
FTE	's Included I	n Current Bud	get				
	2.00	2.00	2.00	Administrator	2.00	2.00	2.00
	25.10	23.90	20.50	Teacher (Includes Quest)	19.50	19.50	14.50
	2.88	2.90	2.90	Specialist*	2.90	2.90	2.90
	5.00	4.60	6.00	Special Ed Teacher**	6.00	6.00	6.00
_	34.98	33.40	31.40	Certificated Subtotal	30.40	30.40	25.40
	0.88	0.88	5.28	Special Ed Aide	5.28	6.16	6.16
	0.44	1.44	1.44	Aide	1.44	1.44	0.44
	1.04	0.60	0.60	Nurse***	0.60	1.00	1.00
	5.00	5.00	5.00	Support	5.00	5.00	4.50
	5.50	5.50	5.50	Custodian	5.50	5.50	5.50
	12.86	13.42	17.82	Non-Certificated Subtotal	17.82	19.10	17.60
_	47.84	46.82	49.22	Total	48.22	49.50	43.00

<sup>\* &</sup>quot;Specialists" as defined in the Alaska DEED Chart of Accounts includes: Guidance Counselors, Librarians, Psychologists, Speech Therapists, Occupational Therapists, Physical Therapists and Hearing Specialists who are also certificated employees.

<sup>\*\*\*</sup> Support staffing formula for nurses does not always provide enough coverage to comply with legal requirements, so nurses are staffed at a higher level than the formula.




<sup>\*\* &</sup>quot;Special Ed Teachers" refers to all other certificated special ed teachers not listed as specialists.

Fund: 100 General Fund - Expenditures Location: 11 Kenai Middle School

I lata.	04/05/21	

2017-18 Actual	2018-19 Actual	2019-20 Actual	Account Description	Original 2020-21 Budget	Current 2020-21 Budget	2021-22 Budget	Change	% Of Change
\$ 2,211,033 387,861 1,215,799	\$ 2,121,997 385,395 1,101,658	\$ 2,255,896 478,960 1,295,715	3100 Certificated Salaries 3200 Non-Certificated Salaries 3500 Employee Benefits	\$ 2,449,246 501,046 1,645,924	\$ 2,447,226 503,199 1,433,520	\$ 2,051,436 492,629 1,438,213	\$ (395,790) (10,570) 4,693	(16) (2) 0
3,814,693	3,609,050	4,030,571	Subtotal - Personnel Services	4,596,216	4,383,945	3,982,278	(401,667)	(9)
563 4,093 12,678 197,488 5,903 46,431 1,579	1,804 3,092 13,420 188,393 7,003 43,575 1,588	1,730 3,702 12,873 187,244 4,745 42,573 2,205	4100 Professional and Technical Services 4200 Staff Travel 4250 Student Travel 4300 Utility Services 4350 Energy 4400 Other Purchased Services 4500 Supplies, Materials, and Media 4900 Other Expenses	675 - 12,951 198,386 4,676 52,287 2,583	675 3,927 12,951 198,386 4,911 56,398 2,583	675 - 12,991 191,041 4,102 46,333 1,869	40 (7,345) (809) (10,065) (714)	- - 0 (4) (16) (18) (28)
268,735	258,875 8,126	255,072	Subtotal - Other 5100 Equipment	271,558	279,831	257,011	(18,893)	(7)
\$ 4,084,202	\$ 3,876,051	\$ 4,285,643	Location Totals	\$ 4,867,774	\$ 4,663,776	\$ 4,239,289	\$ (420,560)	(9)



Kenai Middle School serves students in grades 6-8, and is located in Kenai. Kenai is located on the western coast of the Kenai Peninsula, fronting Cook Inlet. Students' opportunities include academic, extra-curricular activities and electives, such as, choir, yearbook, shop/metals, digital storytelling and robotics. After school activities include a talent show, activity nights, canned food drive, ice fishing and Battle of the Books. The wide variety of activities are offered in hopes that all students will find opportunities to participate and become involved in the school and community,

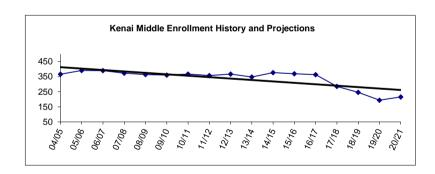
Date: 04/05/21

Fund: 100 General Fund - Expenditures Location: 11 Kenai Middle School

2017-18	2018-19	2019-20		2020-21	Current 2020-21	2021-22
Actual	Actual	Actual	Account Description	Budget	Budget	Budget
344.00	366.00	373.00	Enrollment in ADM (6-8)	400.00	342.00	345.00
s Included I	n Current Bud	<u>get</u>				
1.50	1.50	1.50	Administrator	2.00	2.00	1.00
19.00	18.50	19.00	Teacher (Includes Quest)	21.00	21.00	15.50
2.10	2.28	2.20	Specialist*	2.20	2.20	2.20
5.00	5.40	6.00	Special Ed Teacher**	6.00	6.00	6.00
27.60	27.68	28.70	Certificated Subtotal	31.20	31.20	24.70
2.64	2.64	4.40	Special Ed Aide	4.40	4.40	4.40
0.88	0.88	0.88	Aide (ELL tutor budgeted @ Loc. 92)	0.88	0.88	0.88
0.88	0.88	0.88	Nurse***	0.88	0.88	0.88
2.50	2.00	2.50	Support	2.50	2.50	2.00
3.00	3.00	3.00	Custodian	3.00	3.00	3.00
9.90	9.40	11.66	Non-Certificated Subtotal	11.66	11.66	11.16
37 50	37.08	40.36	Total	42 86	42 86	35.86

<sup>\* &</sup>quot;Specialists" as defined in the Alaska DEED Chart of Accounts includes: Guidance Counselors, Librarians, Psychologists, Speech Therapists, Occupational Therapists, Physical Therapists and Hearing Specialists who are also certificated employees.

<sup>\*\*\*</sup> Support staffing formula for nurses does not always provide enough coverage to comply with legal requirements, so nurses are staffed at a higher level than the formula.



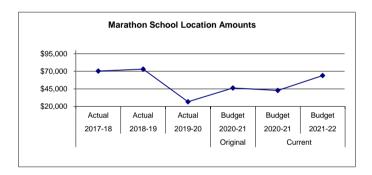
<sup>\*\* &</sup>quot;Special Ed Teachers" refers to all other certificated special ed teachers not listed as specialists.

Fund: 100 General Fund - Expenditures

Date: 04/05/21

Location: 15 Marathon School

2017-18 Actual		2018-19 Actual		2019-20 Actual	Account Description		Original 2020-21 Budget		Current 2020-21 Budget		2021-22 Budget		hange	% Of Change	
\$ 49,626	\$	51,736	\$	17,831	3100 Certificated Salaries	\$	27,218	\$	27,484	\$	27,620	\$	136	0	
-		-		26	3200 Non-Certificated Salaries		260		260		260		-	-	
 16,710		17,596		5,138	3500 Employee Benefits		13,419		9,716		31,973		22,257	229	
 66,336		69,332		22,995	Subtotal - Personnel Services		40,897		37,460		59,853		22,393	60	
150		-		31	4200 Staff Travel		-		-		-		-	-	
3,506		3,574		3,606	4300 Utility Services		3,750		3,750		3,750		-	-	
89		68		41	4400 Other Purchased Services		104		104		104		-	-	
 248		79			4500 Supplies, Materials, and Media		1,446		1,446		225		(1,221)	(84)	
 3,993		3,721		3,678	Subtotal - Other		5,300		5,300		4,079		(1,221)	(23)	
 		-			5100 Equipment		-							-	
\$ 70,329	\$	73,053	\$	26,673	Location Totals	\$	46,197	\$	42,760	\$	63,932	\$	21,172	50	



Marathon School, located within the Kenai Peninsula Youth Facility, provides educational services to youth housed in the facility. The program is supported through a combination of district and federal dollars. Students in the facility receive instruction using district approved curricula and can receive high school credit leading to a diploma. Students at the facility participate in all district and state assessments, including the HSGQE. The program runs year-round, with education services provided during the summer. KPBSD teaching staff works cooperatively with staff from the Department of Health and Social Services to assure that students receive educational opportunities designed to help them acheive a high school diploma.

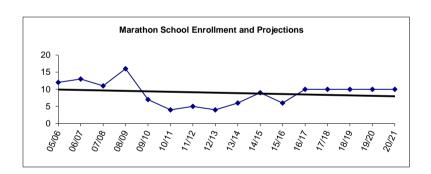
Fund: 100 General Fund - Expenditures Location: 15 Marathon School

Date: 04/05/21

						Current	
	2017-18	2018-19	2019-20		2020-21	2020-21	2021-22
	Actual	Actual	Actual	Account Description	Budget	Budget	Budget
	4.00	12.00	11.00	Enrollment in ADM (7-12)	10.00	4.00	10.00
FTI	E's Included I	n Current Buc	lget				
	-	-	-	Administrator	-	-	-
	1.00	1.00	1.00	Teacher (Includes Quest)	1.00	1.00	1.00
_	-			Special Ed Teacher**			-
_	1.00	1.00	1.00	Certificated Subtotal	1.00	1.00	1.00
_	<u> </u>			Nurse***		<u> </u>	
_	<u>-</u>			Non-Certificated Subtotal		<u> </u>	
_	1.00	1.00	1.00	Totals	1.00	1.00	1.00

<sup>\* &</sup>quot;Specialists" as defined in the Alaska DEED Chart of Accounts includes: Guidance Counselors, Librarians, Psychologists, Speech Therapists, Occupational Therapists, Physical Therapists and Hearing Specialists who are also certificated employees.

<sup>\*\*\*</sup> Support staffing formula for nurses does not always provide enough coverage to comply with legal requirements, so nurses are staffed at a higher level than the formula.

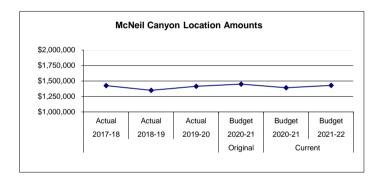


<sup>\*\* &</sup>quot;Special Ed Teachers" refers to all other certificated special ed teachers not listed as specialists.

Fund: 100 General Fund - Expenditures Location: 47 McNeil Canyon Elementary

Date: 04	4/05	/21
----------	------	-----

2017-18 Actual	2018-19 Actual	2019-20 Actual	Account Description	Original 2020-21 Budget	Current 2020-21 Budget	2021-22 Budget	Change	% Of Change
\$ 704,809 175,028	\$ 681,513 141,802	\$ 683,215 121,500	3100 Certificated Salaries 3200 Non-Certificated Salaries	\$ 715,139 141,354	\$ 699,243 125,541	\$ 719,672 127,485	\$ 20,429 1,944	3 2
434,128	402,284	413,396	3500 Employee Benefits	485,820	455,890	474,307	18,417	4
1,313,965	1,225,599	1,218,111	Subtotal - Personnel Services	1,342,313	1,280,674	1,321,464	40,790	3
-	-	-	4100 Professional and Technical Services	-	-	-	-	-
93	888	258	4200 Staff Travel	1,350	945	1,350	405	43
-	-	-	4250 Student Travel	-	-	-	-	-
6,585	6,123	13,722	4300 Utility Services	7,222	7,222	8,777	1,555	22
79,816	91,783	92,415	4350 Energy	81,737	81,737	82,413	676	1
2,095	1,743	1,565	4400 Other Purchased Services	1,524	1,679	1,357	(322)	(19)
20,093	22,187	86,766	4500 Supplies, Materials, and Media	14,635	17,443	13,346	(4,097)	(23)
718	718	718	4900 Other Expenses	700	700	700		-
109,400	123,442	195,444	Subtotal - Others	107,168	109,726	107,943	(1,783)	(2)
1,649			5100 Equipment					-
\$ 1,425,014	\$ 1,349,041	\$ 1,413,555	Location Totals	\$ 1,449,481	\$ 1,390,400	\$ 1,429,407	\$ 39,007	3



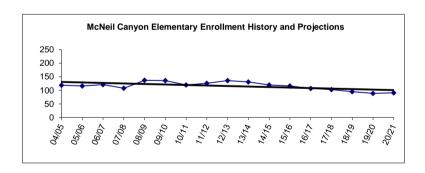
McNeil Canyon Elementary School serves grades K-6, and is located 12 miles east of Homer, Alaska, was constructed in 1983. McNeil Canyon Elementary has a reputation for having an innovative approach to education with a particular emphasis in the Arts, with strong community support and a very capable and experienced staff. In fact, McNeil was chosen as a 2004 National No Child Left Behind Blue Ribbon School. McNeil Canyon also has the distinction of having a population of Russian Old Believer students, that account for 24 percent of the enrollment. The relatively high altitude, 1350 feet, of the school site provides lots of snow and ice so students are able to skate and ski for almost half of the school year.

Fund: 100 General Fund - Expenditures Location: 47 McNeil Canyon Elementary

-	2017-18 Actual 124.00	2018-19 Actual 117.00	2019-20 Actual 122.00	Account Description Enrollment in ADM (K-6)	2020-21 Budget 122.00	Current 2020-21 Budget 96.00	2021-22 Budget 106.00
FT	E's Included I	n Current Bud	lget				
	0.50	0.50	0.50	Administrator	0.50	0.50	0.50
	7.50	7.50	7.50	Teacher (Includes Quest)	7.50	7.50	7.45
	0.10	0.10	-	Specialist*	-	-	-
_	1.00	1.00	1.00	Special Ed Teacher**	1.00	1.00	1.00
-	9.10	9.10	9.00	Certificated Subtotal	9.00	9.00	8.95
	0.63	0.63	0.63	Special Ed Aide	0.63	0.63	0.63
	0.38	0.38	0.38	Aide	0.38	0.38	0.38
	0.35	0.35	-	Nurse***	-	-	-
	1.00	1.00	1.00	Support	1.00	1.00	1.00
	1.50	1.00	1.00	Custodian	1.50	1.00	1.00
-	3.86	3.36	3.01	Non-Certificated Subtotal	3.51	3.01	3.01
=	12.96	12.46	12.01	Total	12.51	12.01	11.96
_							

<sup>\* &</sup>quot;Specialists" as defined in the Alaska DEED Chart of Accounts includes: Guidance Counselors, Librarians, Psychologists, Speech Therapists, Occupational Therapists, Physical Therapists and Hearing Specialists who are also certificated employees.

<sup>\*\*\*</sup> Support staffing formula for nurses does not always provide enough coverage to comply with legal requirements, so nurses are staffed at a higher level than the formula.

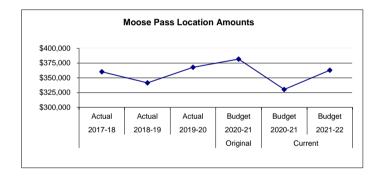


<sup>\*\* &</sup>quot;Special Ed Teachers" refers to all other certificated special ed teachers not listed as specialists.

Fund: 100 General Fund - Expenditures
Location: 37 Moose Pass Elementary

Date:	04/05/21
Date.	04/03/21

2017-18 Actual	2018-19 2019-20 Actual Actual		Account Description	Original 2020-21 Budget	Current 2020-21 Budget	2021-22 Budget	Change	% Of Change
\$ 100,496 77,924 121,567	\$ 91,181 76,735 113,230	\$ 87,394 76,756 103,985	3100 Certificated Salaries 3200 Non-Certificated Salaries 3500 Employee Benefits	\$ 107,180 78,533 134,589	\$ 91,993 78,218 98,085	\$ 94,497 75,807 128,975	\$ 2,504 (2,411) 30,890	3 (3) 31
299,987	281,146	268,135	Subtotal - Personnel Services	320,302	268,296	299,279	30,983	12
1,434 17,020 37,849 133 3,655 161	1,894 18,819 35,198 148 4,169	1,996 23,589 40,012 109 34,098	4200 Staff Travel 4300 Utility Services 4350 Energy 4400 Other Purchased Services 4500 Supplies, Materials, and Media 4900 Other Expenses	1,125 20,717 35,882 490 3,055 253	1,125 20,717 35,882 591 3,512 253	1,125 21,253 37,687 438 2,987 253	536 1,805 (153) (525)	3 5 (26) (15)
60,252	60,398	99,814	Subtotal - Other	61,522	62,080	63,743	1,663	3
			5100 Equipment					-
\$ 360,239	\$ 341,544	\$ 367,949	Location Totals	\$ 381,824	\$ 330,376	\$ 363,022	\$ 32,646	10



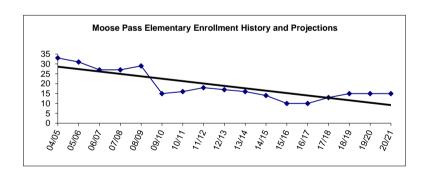
Moose Pass School serves students in grades K-8, and is located in Moose Pass, Alaska. Moose Pass is located 100 miles south of Anchorage, and 30 miles north of Seward on the Seward Highway along Upper Trail Lake. Students enjoy a well-rounded education in a multi-age/multi-grade setting as well as activities such as cross country and downhill skiing, cooperative activities with other small schools, and community supported sports and service projects. The Moose Pass School has a Site-Based decision making committee that is a highly active, helping to provide Moose Pass students with a variety of school, as well as community, based learning opportunities.

Fund: 100 General Fund - Expenditures Location: 37 Moose Pass Elementary

_	2017-18 Actual	2018-19 Actual	2019-20 Actual	Account Description	2020-21 Budget	Current 2020-21 Budget	2021-22 Budget		
	14.00	17.00	21.00	Enrollment in ADM (K-8)	23.00	18.00	18.00		
FTE's Included in Current Budget									
	0.10	0.10	0.10	Administrator	0.10	0.10	0.10		
	1.10	1.00	1.05	Teachers (includes Quest)	1.05	1.05	1.05		
	0.04	-	-	Specialists*	-	-	-		
	-	0.10	-	Special Ed Teachers**	-	-	-		
		<u></u>							
	1.24	1.20	1.15	Certificated Subtotal	1.15	1.15	1.15		
	-	-	-	Special Ed Aides	-	-	-		
	0.88	0.88	0.88	Aide	0.88	0.88	0.88		
	0.05	0.05	0.05	Nurse***	0.05	0.05	0.05		
	0.75	0.75	0.75	Support	0.75	0.75	0.75		
	0.50	0.50	0.50	Custodians	0.50	0.50	0.50		
		<u></u>							
_	2.18	2.18	2.18	Non-Certificated Subtotal	2.18	2.18	2.18		
						<u>.                                      </u>			
	3.42	3.38	3.33	Total	3.33	3.33	3.33		
-									

<sup>\* &</sup>quot;Specialists" as defined in the Alaska DEED Chart of Accounts includes: Guidance Counselors, Librarians, Psychologists, Speech Therapists, Occupational Therapists, Physical Therapists and Hearing Specialists who are also certificated employees.

<sup>\*\*\*</sup> Support staffing formula for nurses does not always provide enough coverage to comply with legal requirements, so nurses are staffed at a higher level than the formula.



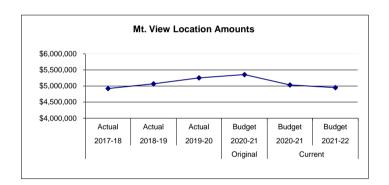
<sup>\*\* &</sup>quot;Special Ed Teachers" refers to all other certificated special ed teachers not listed as specialists.

Fund: 100 General Fund - Expenditures

Location: 51 Mountain View Elementary

04/05/21

2017-18 Actual	2018-19 Actual	2019-20 Actual	Account Description	Original 2020-21 Budget	Current 2020-21 Budget	2021-22 Budget	Change	% Of Change
\$ 2,414,890 685.633	\$ 2,507,508 703,841	\$ 2,510,270 701.443	3100 Certificated Salaries 3200 Non-Certificated Salaries	\$ 2,483,464 727,998	\$ 2,427,127 739,417	\$ 2,250,614 716,690	\$ (176,513) (22,727)	(7) (3)
1,588,359	1,624,490	1,688,867	3500 Employee Benefits	1,938,711	1,657,520	1,788,861	131,341	8
4,688,882	4,835,839	4,900,580	Subtotal - Personnel Services	5,150,173	4,824,064	4,756,165	(67,899)	(1)
-	-	826	4100 Professional and Technical Services	-	-	-		
-	-	16	4200 Staff Travel	900	900	900	-	100
20	-	19	4250 Student Travel	-	-	-	-	-
13,715	12,599	13,074	4300 Utility Services	13,070	13,070	12,636	(434)	(3)
143,249	135,729	140,568	4350 Energy	140,901	140,901	139,849	(1,052)	(1)
6,806	6,925	5,518	4400 Other Purchased Services	4,791	5,258	4,029	(1,229)	(23)
67,166	75,597	189,674	4500 Supplies, Materials, and Media	43,838	46,992	37,333	(9,659)	(21)
1,138	1,536	1,536	4900 Other Expenses	1,906	1,906	1,206	(700)	(37)
232,094	232,386	351,231	Subtotal - Other	205,406	209,027	195,953	(13,074)	(6)
1,092	1,473	1,336	5100 Equipment					-
\$ 4,922,068	\$ 5,069,698	\$ 5,253,147	Location Totals	\$ 5,355,579	\$ 5,033,091	\$ 4,952,118	\$ (80,973)	(2)



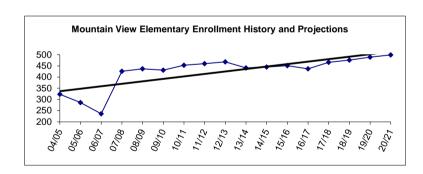
Mountain View Elementary School is located in Kenai, Alaska and serves approximately 450 students in grades PreK-5. The school was constructed in 1987 and built to house 440 students. Mountain View Elementary school, in cooperation with its partners Peninsula Community Health Services and Nakenu Family Services, provides multiple supports for struggling learners and families. Academic supports at Mountain View elementary include Title I, Title VII and Intervention supports. Student activities include forensics, Battle of the Books, and band.

Fund: 100 General Fund - Expenditures
Location: 51 Mountain View Elementary

-	2017-18 Actual 484.00	2018-19 Actual 488.00	2019-20 Actual 439.00	Account Description Enrollment in ADM (K-5)	2020-21 Budget 411.00	Current 2020-21 Budget 299.00	2021-22 Budget 338.00		
FTE's Included In Current Budget									
	1.50	2.00	2.00	Administrator	2.00	1.50	1.00		
	24.00	24.50	23.50	Teacher (Includes Quest)	21.00	20.50	17.00		
	3.00	2.98	2.80	Specialist *	2.80	3.01	4.01		
	6.00	6.00	6.00	Special Ed Teacher **	7.00	7.00	7.00		
-	34.50	35.48	34.30	Certificated Subtotal	32.80	32.01	29.01		
	12.32	12.32	11.44	Special Ed Aide	11.44	11.48	11.48		
	0.44	0.44	0.44	Aide	0.44	0.44	0.44		
	0.88	1.00	1.00	Nurse ***	1.00	1.00	1.00		
	2.00	2.00	2.00	Support	2.00	2.00	1.50		
	3.00	3.00	3.00	Custodian	3.00	3.00	2.50		
-	18.64	18.76	17.88	Non-Certificated Subtotal	17.88	17.92	16.92		
_	53.14	54.24	52.18	Total	50.68	49.93	45.93		
-									

<sup>\* &</sup>quot;Specialists" as defined in the Alaska DEED Chart of Accounts includes: Guidance Counselors, Librarians, Psychologists, Speech Therapists, Occupational Therapists, Physical Therapists and Hearing Specialists who are also certificated employees.

<sup>\*\*\*</sup> Support staffing formula for nurses does not always provide enough coverage to comply with legal requirements, so nurses are staffed at a higher level than the formula.

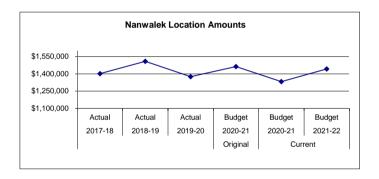


<sup>\*\* &</sup>quot;Special Ed Teachers" refers to all other certificated special ed teachers not listed as specialists.

Fund: 100 General Fund - Expenditures Location: 34 Nanwalek Elementary / High

	05/2

2017-18 Actual	2018-19 Actual	2019-20 Actual	Account Description	Original 2020-21 Budget	Current 2020-21 Budget	2021-22 Budget	Change	% Of Change
\$ 531,804 170,585 366,025	\$ 528,231 149,833 363,370	\$ 441,655 145,343 319,227	3100 Certificated Salaries 3200 Non-Certificated Salaries 3500 Employee Benefits	\$ 516,584 189,467 427,902	\$ 490,604 161,747 339,561	\$ 506,403 154,324 451,539	\$ 15,799 (7,423) 111,978	3 (5) 33
1,068,414	1,041,434	906,225	Subtotal - Personnel Services	1,133,953	991,912	1,112,266	120,354	12
3,463 3,600 157,475 97,085 43,337 20,947 7,093	90,765 3,325 2,900 160,840 143,388 42,772 15,235 7,797	95,232 3,876 2,900 161,876 102,778 35,297 50,236 7,598	4100 Professional and Technical Services 4200 Staff Travel 4250 Student Travel 4300 Utility Services 4350 Energy 4400 Other Purchased Services 4500 Supplies, Materials, and Media 4900 Other Expenses	5,100 - 159,202 113,633 33,835 11,837 6,003	2,544 5,100 2,900 159,202 113,633 33,835 15,747 6,003	5,100 - 158,442 115,339 33,804 11,370 6,003	(2,544) (2,900) (760) 1,706 (31) (4,377)	(100) - (100) (0) 2 (0) (28)
333,000	467,022	459,793	Subtotal - Other	329,610	338,964	330,058	(8,906)	(3)
682	134	9,496	5100 Equipment		1,610		(1,610)	-
\$ 1,402,096	\$ 1,508,590	\$ 1,375,514	Location Totals	\$ 1,463,563	\$ 1,332,486	\$ 1,442,324	\$ 109,838	8



Nanwalek School serves students in grades K-12. Nanwalek is an Alaska Native village and is located at the southern tip of the Kenai Peninsula, 10 miles southwest of Seldovia and west of Port Graham, and can only be reached by air or water. The Sug'piak culture is supported in the school through an active Sugs'stun bilingual program. The school works in partnership with Chugachmiut Corporation to provide culture and language education, and with Project Grad to provide academic, cultural, and family support. Popular sports are Native Youth Olympics, basketball, and volleyball.

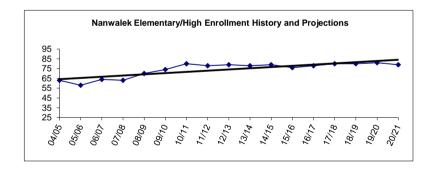
Fund: 100 General Fund - Expenditures

Location: 34 Nanwalek Elementary / High

-	2017-18 Actual	2018-19 Actual	2019-20 Actual	Account Description	2020-21 Budget	Current 2020-21 Budget	2021-22 Budget				
	76.00	75.00	78.00	Enrollment in ADM (K-12)	78.00	70.00	75.00				
<u>F1</u>	FTE's Included In Current Budget										
	0.80	0.50	0.75	Adminstrator	0.75	0.75	0.70				
	5.50	6.00	5.00	Teacher (Includes Quest)	5.00	5.00	5.05				
	0.40	0.20	0.20	Specialist*	0.20	0.30	0.30				
	1.20	1.20	0.60	Special Ed Teacher**	1.00	1.00	1.00				
-	7.90	7.90	6.55	Certificated Subtotal	6.95	7.05	7.05				
	1.76	1.76	3.52	Special Ed Aide	3.52	3.52	3.52				
	0.20	-	-	Nurse***	-	-	-				
	-	-	-	Aide	-	-	-				
	0.88	0.88	0.88	Support	0.88	0.88	0.88				
_	1.00	1.00	0.50	Custodian	1.00	1.00	0.50				
-	3.84	3.64	4.90	Non-Certificated Subtotal	5.40	5.40	4.90				
-	11.74	11.54	11.45	Total	12.35	12.45	11.95				

<sup>\* &</sup>quot;Specialists" as defined in the Alaska DEED Chart of Accounts includes: Guidance Counselors, Librarians, Psychologists, Speech Therapists, Occupational Therapists, Physical Therapists and Hearing Specialists who are also certificated employees.

<sup>\*\*\*</sup> Support staffing formula for nurses does not always provide enough coverage to comply with legal requirements, so nurses are staffed at a higher level than the formula.

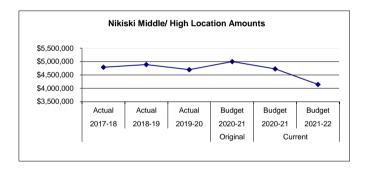


<sup>\*\* &</sup>quot;Special Ed Teachers" refers to all other certificated special ed teachers not listed as specialists.

Fund: 100 General Fund - Expenditures Location: 10 Nikiski Middle / Senior High

Date: 0	4/05	/2
---------	------	----

2017-18 Actual	2018-19 Actual	2019-20 Actual	Account Description	Original 2020-21 Budget	Current 2020-21 Budget	2021-22 Budget	Change	% Of Change
\$ 2,262,910 663,745 1,367,445	\$ 2,338,621 674,219 1,413,101	\$ 2,187,596 656,642 1,404,379	3100 Certificated Salaries 3200 Non-Certificated Salaries 3500 Employee Benefits	\$ 2,287,236 646,748 1,639,508	\$ 2,174,364 648,975 1,430,921	\$ 1,782,339 618,961 1,325,457	\$ (392,025) (30,014) (105,464)	(18) (5) (7)
4,294,100	4,425,941	4,248,617	Subtotal - Personnel Services	4,573,492	4,254,260	3,726,757	(527,503)	(12)
5,968 18,449 22,884 321,596 10,641 71,289 5,562	688 5,490 14,941 23,016 327,491 15,829 59,040 8,385	1,050 2,870 14,542 21,768 326,452 4,653 58,629 7,885	4100 Professional and Technical Services 4200 Staff Travel 4250 Student Travel 4300 Utility Services 4350 Energy 4400 Other Purchased Services 4500 Supplies, Materials, and Media 4900 Other Expenses	5,000 - 22,100 326,618 6,154 58,334 8,848	5,000 13,479 22,100 326,618 8,028 64,814 8,668	5,000 - 22,082 325,179 5,632 52,042 8,134	(13,479) (18) (1,439) (2,396) (12,772) (534)	(100) (0) (0) (30) (20) (6)
456,389	454,880	437,849	Subtotal - Other	427,054	448,707	418,069	(30,638)	(7)
39,069	7,483	12,163	5100 Equipment		24,691		(24,691)	-
\$ 4,789,558	\$ 4,888,304	\$ 4,698,629	Location Totals	\$ 5,000,546	\$ 4,727,658	\$ 4,144,826	\$ (582,832)	(12)



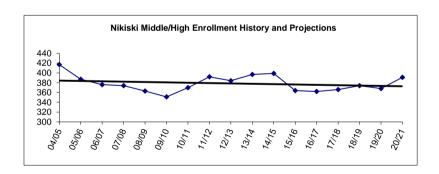
Nikiski Middle/High School serves students in grades 6-12, and is located in Nikiski, Alaska. Nikiski is located 17 miles north of the city of Kenai along the Cook Inlet. Along with strong academic programs, Nikiski offers state-recognized activities such as Drama/Debate, Dance Performance and a wide variety of sports. Since it is a smaller community, any student who wants fo participate is afforded that opportunity. Nikiski Middle/High School is truly a diverse location that is the best kept secret on the Kenai Peninsula.

Fund: 100 General Fund - Expenditures Location: 10 Nikiski Middle / Senior High

2017-18 Actual 358.00	2018-19 Actual 359.00	2019-20 Actual 338.00	Account Description Enrollment in ADM (6-12)	2020-21 Budget 350.00	Current 2020-21 Budget 255.00	2021-22 Budget 300.00
FTE's Included In	n Current Bud	<u>lget</u>				
1.50	1.50	1.50	Administrator	1.50	1.50	1.00
21.50	21.70	19.50	Teacher (Includes Quest)	19.40	19.50	14.15
1.67	1.72	1.70	Specialist*	1.70	1.80	0.80
5.00	5.00	5.00	Special Ed Teacher**	5.00	4.25	4.00
29.67	29.92	27.70	Certificated Subtotal	27.60	27.05	19.95
29.07	29.92	21.10	Certificated Subtotal	27.00	27.03	19.95
5.28	5.28	4.40	Special Ed Aide	4.40	4.40	4.40
0.88	1.88	1.88	Aide	1.88	1.88	0.88
0.88	0.88	0.88	Nurse***	0.88	0.88	0.88
3.00	3.00	3.00	Support	3.00	3.00	3.00
3.50	3.50	3.50	Custodian	3.50	3.50	3.00
13.54	14.54	13.66	Non-Certificated Subtotal	13.66	13.66	12.16
43.21	44.46	41.36	Total	41.26	40.71	32.11

<sup>\* &</sup>quot;Specialists" as defined in the Alaska DEED Chart of Accounts includes: Guidance Counselors, Librarians, Psychologists, Speech Therapists, Occupational Therapists, Physical Therapists and Hearing Specialists who are also certificated employees.

<sup>\*\*\*</sup> Support staffing formula for nurses does not always provide enough coverage to comply with legal requirements, so nurses are staffed at a higher level than the formula.

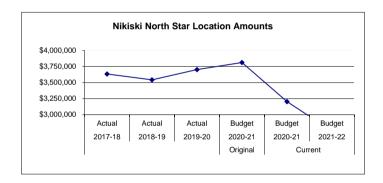


<sup>\*\* &</sup>quot;Special Ed Teachers" refers to all other certificated special ed teachers not listed as specialists.

Fund: 100 General Fund - Expenditures Location: 52 Nikiski North Star Elementary

Date:	04/	05	12
-------	-----	----	----

2017-18 Actual	2018-19 Actual	2019-20 Actual	Account Description	Original 2020-21 Budget	Current 2020-21 Budget	2021-22 Budget	Change	% Of Change
\$ 1,805,618	\$ 1,713,217	\$ 1,695,098	3100 Certificated Salaries	\$ 1,758,832	\$ 1,421,810	\$ 1,105,665	\$ (316,145)	(22)
466,332 1,122,016	462,756 1,108,901	485,407 1,152,963	3200 Non-Certificated Salaries 3500 Employee Benefits	502,311 1,327,729	479,474 1,074,650	454,907 965,324	(24,567) (109,326)	(5) (10)
3,393,966	3,284,874	3,333,468	Subtotal - Personnel Services	3,588,872	2,975,934	2,525,896	(450,038)	(15)
-	-	3,374	4100 Professional and Technical Services	-	-	-	-	-
1,214	-	250	4200 Staff Travel	900	900	900	-	-
20	50	-	4250 Student Travel	-	-	-	-	-
15,987	16,300	16,448	4300 Utility Services	17,151	17,151	17,182	31	0
155,270	172,807	191,603	4350 Energy	165,572	165,572	173,227	7,655	5
5,618	8,424	4,156	4400 Other Purchased Services	4,307	4,462	2,971	(1,491)	(33)
57,418	58,681	148,850	4500 Supplies, Materials, and Media	34,017	37,859	22,121	(15,738)	(42)
396	998	1,103	4900 Other Expenses	1,135	1,135	1,135		-
235,923	257,260	365,784	Subtotal - Other	223,082	227,079	217,536	(9,543)	(4)
3,422		2,260	5100 Equipment					-
\$ 3,633,311	\$ 3,542,134	\$ 3,701,512	Location Totals	\$ 3,811,954	\$ 3,203,013	\$ 2,743,432	\$ (459,581)	(14)



Nikiski North Star Elementary School serves grades pre-school - 6, and is located in Nikiski, Alaska on the Kenai Peninsula. In 2004 the two Nikiski elementary schools consolidated into one, with the new name of Nikiski North Star Elementary (NNS). The school is characterized by strong parental and community support. NNS is proud to be considered a CHARACTER COUNTS! school. Academics, specifically reading comprehension and mathematics, continue to be the main focus of the school. Additional support within the school is provided by Title I, the Boys and Girls Club, Central Peninsula Counseling Services, NAKENU and the Salamatof Native Corporation. In addition, NNS offers a morning and afternoon pre-kindergarten class for local four year olds.

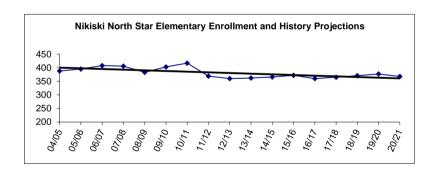
Fund: 100 General Fund - Expenditures

Location: 52 Nikiski North Star Elementary

_	2017-18 Actual 367.00	2018-19 Actual 337.00	2019-20 Actual 342.00	Account Description Enrollment in ADM (K-5)	2020-21 Budget 312.00	Current 2020-21 Budget 199.00	2021-22 Budget 184.00
FT	E's Included I	n Current Bud	<u>get</u>				
	1.00	1.00	1.00	Administrator	1.00	1.00	1.00
	20.00	17.50	16.50	Teacher (Includes Quest)	16.50	16.50	10.50
	1.50	1.50	1.50	Specialist*	1.50	0.40	1.40
	3.00	4.00	4.00	Special Ed Teacher**	4.00	2.00	2.00
-	25.50	24.00	23.00	Certificated Subtotal	23.00	19.90	14.90
	4.17	4.17	5.93	Special Ed Aide	5.93	5.93	5.93
	0.44	0.44	0.44	Aide	0.44	0.44	0.38
	0.88	0.88	0.88	Nurse***	0.88	0.88	0.88
	1.75	1.75	1.50	Support	1.50	1.50	1.00
	2.50	2.50	2.50	Custodian	2.50	2.50	2.00
=	9.74	9.74	11.25	Non-Certificated Subtotal	11.25	11.25	10.19
	35.24	33.74	34.25	Total	34.25	31.15	25.09
					·	· · · · · · · · · · · · · · · · · · ·	· · · · · · · · · · · · · · · · · · ·

<sup>\* &</sup>quot;Specialists" as defined in the Alaska DEED Chart of Accounts includes: Guidance Counselors, Librarians, Psychologists, Speech Therapists, Occupational Therapists, Physical Therapists and Hearing Specialists who are also certificated employees.

<sup>\*\*\*</sup> Support staffing formula for nurses does not always provide enough coverage to comply with legal requirements, so nurses are staffed at a higher level than the formula.

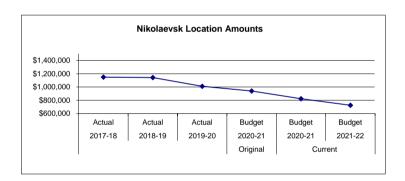


<sup>\*\* &</sup>quot;Special Ed Teachers" refers to all other certificated special ed teachers not listed as specialists.

Fund: 100 General Fund - Expenditures Location: 38 Nikolaevsk Elementary / High

			5/21

2017-18 Actual	2018-19 Actual	2019-20 Actual	Account Description	Original 2020-21 Budget	Current 2020-21 Budget	2021-22 Budget	Change	% Of Change
\$ 531,562 169,414 338,331	\$ 518,803 163,432 354,455	\$ 448,244 127,629 306,546	3100 Certificated Salaries 3200 Non-Certificated Salaries 3500 Employee Benefits	\$ 400,476 144,494 300,299	\$ 350,933 109,782 262,441	\$ 280,891 110,855 240,243	\$ (70,042) 1,073 (22,198)	(20) 1 (8)
1,039,307	1,036,690	882,419	Subtotal - Personnel Services	845,269	723,156	631,989	(91,167)	(13)
1,735 4,464 10,095 74,553 957 16,268 1,439	1,527 3,596 10,150 70,125 817 16,905 1,409	1,973 3,638 6,656 68,640 3,671 41,658 1,592	4100 Professional and Technical Services 4200 Staff Travel 4250 Student Travel 4300 Utility Services 4350 Energy 4400 Other Purchased Services 4500 Supplies, Materials, and Media 4900 Other Expenses	3,150 - 9,615 71,072 1,168 7,940 2,392	3,150 3,792 9,615 71,072 1,218 8,747 2,392	3,150 - 9,035 71,106 1,053 6,460 2,392	(3,792) (580) 34 (165) (2,287)	(100) (6) 0 (14) (26)
109,511	104,529	127,828	Subtotal - Other	95,337	99,986	93,196	(6,790)	(7)
	1,781	839	5100 Equipment					-
\$ 1,148,818	\$ 1,143,000	\$ 1,011,086	Location Totals	\$ 940,606	\$ 823,142	\$ 725,185	\$ (97,957)	(12)



Nikolaevsk School serves students in grades K-12 and is located in Nikolaevsk, Alaska. Nikolaevsk is located on the Kenai Peninsula via the North Fork Road, which junctions with the Sterling Highway 9 miles from Anchor Point. Students enjoy different activities which include cross country running, basketball, volleyball and battle of the books. The community of Nikolaevsk was founded as a Russian Old Believer community in 1968; however, demographics of the community are changing as more non-Russian families and retirees are moving into the community and enjoying the slower pace and quieter life style that the community has to offer.

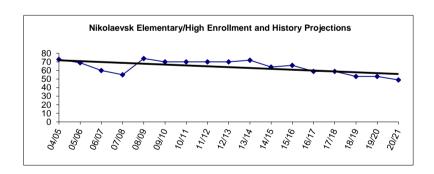
Date: 04/05/21

Fund: 100 General Fund - Expenditures
Location: 38 Nikolaevsk Elementary / High

2017-18 Actual 76.00	2018-19 Actual 77.00 n Current Bud	2019-20 Actual 48.00	Account Description Enrollment in ADM (K-12)	2020-21 Budget 40.00	Current 2020-21 Budget 21.00	2021-22 Budget 29.00
0.50	0.50	0.50	Administrator	0.20	0.20	0.20
5.00	5.00	3.50	Teacher (Includes Quest)	3.00	2.80	1.50
0.40	0.40	0.40	Specialist*	0.40	0.40	0.40
1.00	1.00	1.00	Special Ed Teacher**	1.00	1.00	1.00
6.90	6.90	5.40	Certificated Subtotal	4.60	4.40	3.10
0.88	0.88	0.88	Special Ed Aide	0.88	0.88	0.88
-	-	-	Aide	-	-	-
0.18	0.18	0.18	Nurse***	0.18	0.18	0.18
0.88	0.88	0.88	Support	0.88	0.88	0.88
1.00	1.00	1.00	Custodian	1.00	1.00	1.00
2.94	2.94	2.94	Non-Certificated Subtotal	2.94	2.94	2.94
9.84	9.84	8.34	Total	7.54	7.34	6.04

<sup>\* &</sup>quot;Specialists" as defined in the Alaska DEED Chart of Accounts includes: Guidance Counselors, Librarians, Psychologists, Speech Therapists, Occupational Therapists, Physical Therapists and Hearing Specialists who are also certificated employees.

<sup>\*\*\*</sup> Support staffing formula for nurses does not always provide enough coverage to comply with legal requirements, so nurses are staffed at a higher level than the formula.

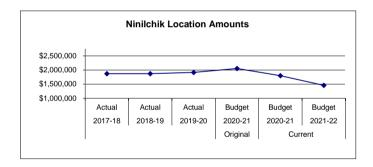


<sup>\*\* &</sup>quot;Special Ed Teachers" refers to all other certificated special ed teachers not listed as specialists.

Fund: 100 General Fund - Expenditures Location: 02 Ninilchik Elementary / High

Date:		

2017-18 Actual	2018-19 Actual	2019-20 Actual	Account Description	Original 2020-21 Budget	Current 2020-21 Budget	2021-22 Budget	Change	% Of Change
\$ 856,141 299,940	\$ 808,440 313,301	\$ 806,778 312,756	3100 Certificated Salaries 3200 Non-Certificated Salaries	\$ 882,010 322,331	\$ 766,174 293,429	\$ 585,069 237,903	\$ (181,105) (55,526)	(24) (19)
539,466	554,961	579,871	3500 Employee Benefits	672,574	556,326	465,054	(91,272)	(16)
1,695,547	1,676,702	1,699,405	Subtotal - Personnel Services	1,876,915	1,615,929	1,288,026	(327,903)	(20)
-	5,000	4,656	4100 Professional and Technical Services	-	2,544	-	(2,544)	(100)
2,554	2,525	1,439	4200 Staff Travel	2,925	2,925	2,925	-	
5,580	4,495	4,214	4250 Student Travel	-	4,377	-	(4,377)	(100)
3,697	3,839	3,904	4300 Utility Services	4,142	4,142	3,967	(175)	(4)
141,945	149,078	135,682	4350 Energy	144,666	144,666	142,235	(2,431)	(2)
2,223	1,932	7,812	4400 Other Purchased Services	2,659	2,659	2,335	(324)	(12)
18,908	22,457	50,407	4500 Supplies, Materials, and Media	20,329	21,518	16,647	(4,871)	(23)
2,399	4,167	3,933	4900 Other Expenses	1,965	1,965	1,965		-
177,306	193,493	212,047	Subtotal - Other	176,686	184,796	170,074	(12,178)	(7)
	55	3,519	5100 Equipment					-
\$ 1,872,853	\$ 1,870,250	\$ 1,914,971	Location Totals	\$ 2,053,601	\$ 1,800,725	\$ 1,458,100	\$ (340,081)	(19)



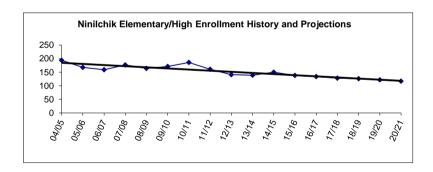
Ninilchik School is a K-12 school, and is located in Ninilchik Alaska. Students travel as much as 30 miles each way to attend school. Ninilchik students are provided opportunities to participate in academic programs and athletic activities. The Ninilchik School is a Project Grad school, which provides the support to strengthen high school academics and to ensure success in college. Other academic programs include Move it Math, Movement & Motion and Positive Behavior incentive programs. Althetic opportunities include basketball, volleyball and track. Ninilchik School continues to be a great place for a wonderful school experience for students.

Fund: 100 General Fund - Expenditures Location: 02 Ninilchik Elementary / High

2017-18 Actual 109.00	2018-19 Actual 114.00	2019-20 Actual 119.00	Account Description Enrollment in ADM (K-12)	2020-21 Budget 111.00	Current 2020-21 Budget 93.00	2021-22 Budget 80.00
FTE's Included	d In Current Bud	<u>lget</u>				
1.00	0.80	0.80	Administrator	0.80	0.80	0.80
7.00	7.00	6.50	Teacher (Includes Quest)	7.00	7.00	3.00
0.80	0.70	0.80	Specialist*	0.80	0.80	0.80
2.00	2.00	2.00	Special Ed Teacher**	2.00	1.95	1.95
10.80	10.50	10.10	Certificated Subtotal	10.60	10.55	6.55
1.76	1.76	1.76	Special Ed Aide	1.76	1.76	1.76
-	-	-	Aide	-	-	-
0.31	0.40	0.40	Nurse***	0.40	-	-
2.00	2.00	2.00	Support	2.00	2.00	1.00
2.00	2.00	2.00	Custodian	2.00	2.00	2.00
6.07	6.16	6.16	Non-Certificated Subtotal	6.16	5.76	4.76
16.87	16.66	16.26	Total	16.76	16.31	11.31

<sup>\* &</sup>quot;Specialists" as defined in the Alaska DEED Chart of Accounts includes: Guidance Counselors, Librarians, Psychologists, Speech Therapists, Occupational Therapists, Physical Therapists and Hearing Specialists who are also certificated employees.

<sup>\*\*\*</sup> Support staffing formula for nurses does not always provide enough coverage to comply with legal requirements, so nurses are staffed at a higher level than the formula.

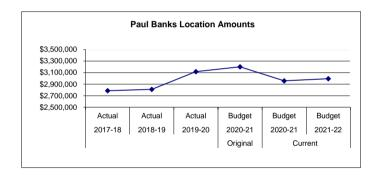


<sup>\*\* &</sup>quot;Special Ed Teachers" refers to all other certificated special ed teachers not listed as specialists.

Fund: 100 General Fund - Expenditures Location: 33 Paul Banks Elementary

Date		

2017-18 Actual	2018-19 Actual	2019-20 Actual	Account Description	Original 2020-21 Budget	Current 2020-21 Budget	2021-22 Budget	Change	% Of Change
\$ 1,269,149	\$ 1,313,582	\$ 1,369,124	3100 Certificated Salaries	\$ 1,372,868	\$ 1,311,004	\$ 1,278,688	\$ (32,316)	(2)
452,939	420,055	490,279	3200 Non-Certificated Salaries	511,367	452,395	484,990	32,595	7
911,529	918,253	1,027,337	3500 Employee Benefits	1,174,049	1,049,060	1,093,475	44,415	4
2,633,617	2,651,890	2,886,740	Subtotal - Personnel Services	3,058,284	2,812,459	2,857,153	44,694	2
-	1,250	-	4100 Professional and Technical Services	-	-	-	-	-
681	979	1,073	4200 Staff Travel	1,350	1,350	1,350	-	-
12,740	23,044	18,146	4300 Utility Services	18,668	18,668	17,188	(1,480)	(8)
97,063	99,499	95,924	4350 Energy	97,886	97,886	97,495	(391)	(0)
12,838	2,725	1,876	4400 Other Purchased Services	2,067	2,067	1,858	(209)	(10)
28,373	30,052	112,292	4500 Supplies, Materials, and Media	21,061	24,161	19,015	(5,146)	(21)
718	718	718	4900 Other Expenses	1,772	1,772	1,772	-	-
152,413	158,267	230,029	Subtotal - Other	142,804	145,904	138,678	(7,226)	(5)
	128	715	5100 Equipment					-
\$ 2,786,030	\$ 2,810,285	\$ 3,117,484	Location Totals	\$ 3,201,088	\$ 2,958,363	\$ 2,995,831	\$ 37,468	1



Paul Banks serves students in grades pre-school - 2, and is located in Homer, Alaska. Homer is located on the north shore of Kachemak Bay in the southwestern section of the Kenai Peninsula. Paul Banks is an exciting place to learn and students are actively engaged in their education. Some of the activities offered to students are technology, music, art/pottery, theme based read-a-thon and after school activities. We offer a strong academic program where the learning needs of each individual student are met. Parents are welcomed into the school as partners in their children's education.

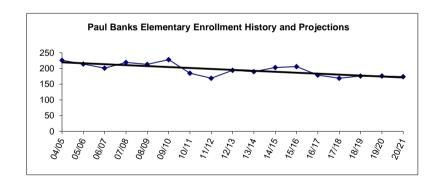
Date: 04/05/21

Fund: 100 General Fund - Expenditures Location: 33 Paul Banks Elementary

					_	
					Current	
2017-18	2018-19	2019-20		2020-21	2020-21	2021-22
Actual	Actual	Actual	Account Description	Budget	Budget	Budget
215.00	232.00	206.00	Enrollment in ADM (PS-2)	174.00	160.00	154.00
ETEIs la slade de d	. C D					
FTE's Included I	n Current Bud	get				
1.00	1.00	1.00	Administrator	1.00	1.00	1.00
10.50	11.00	11.50	Teacher (Includes Quest)	11.50	10.50	9.25
1.40	1.40	1.86	Specialist*	1.86	2.13	2.06
4.00	5.00	5.00	Special Ed Teacher**	4.00	4.00	4.00
16.90	18.40	19.36	Certificated Subtotal	18.36	17.63	16.31
						= 00
7.57	7.04	8.45	Special Ed Aide	8.45	7.39	7.39
0.38	0.38	0.38	Aide (ELL tutor budgeted @ Loc. 92)	0.38	0.38	0.38
0.88	0.88	0.88	Nurse***	0.88	0.88	0.88
1.00	1.00	1.00	Support	1.00	1.00	1.00
1.50	1.50	1.50	Custodian	1.50	1.50	1.50
11.33	10.80	12.21	Non-Certificated Subtotal	12.21	11.15	11.15
28.23	29.20	31.57	Total	30.57	28.78	27.46

<sup>\* &</sup>quot;Specialists" as defined in the Alaska DEED Chart of Accounts includes: Guidance Counselors, Librarians, Psychologists, Speech Therapists, Occupational Therapists, Physical Therapists and Hearing Specialists who are also certificated employees.

<sup>\*\*\*</sup> Support staffing formula for nurses does not always provide enough coverage to comply with legal requirements, so nurses are staffed at a higher level than the formula.

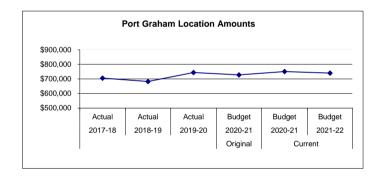


<sup>\*\* &</sup>quot;Special Ed Teachers" refers to all other certificated special ed teachers not listed as specialists.

Fund: 100 General Fund - Expenditures Location: 40 Port Graham Elementary / High

	ь.		

2017-18 Actual	2018-19 2019-20 Actual Actual		Account Description	Original Current 2020-21 2020-21 Budget Budget		2021-22 Budget	Change	% Of Change
\$ 190,257	\$ 196,716	\$ 222,561	3100 Certificated Salaries	\$ 188,221	\$ 239,694	\$ 190,714	\$ (48,980)	(20)
79,584 154,486	74,819 125,111	79,351 124,936	3200 Non-Certificated Salaries 3500 Employee Benefits	86,085 183,941	85,874 152,475	87,621 187,482	1,747 35,007	2 23
424,327	396,646	426,848	Subtotal - Personnel Services	458,247	478,043	465,817	(12,226)	(3)
-	-	-	4100 Professional and Technical Services	-	-	-	-	-
3,643	3,216	2,526	4200 Staff Travel	4,600	4,600	4,600	-	-
2,700	2,175	2,175	4250 Student Travel	-	2,175	-	(2,175)	(100)
153,649	155,198	154,744	4300 Utility Services	152,233	152,233	152,833	600	0
102,294	104,888	110,727	4350 Energy	102,018	102,018	105,969	3,951	4
6,319	5,119	1,983	4400 Other Purchased Services	2,680	2,680	2,690	10	0
10,492	9,779	40,296	4500 Supplies, Materials, and Media	6,056	6,513	6,221	(292)	(4)
2,225	2,492	3,158	4900 Other Expenses	2,427	2,427	2,427		-
281,322	282,867	315,609	Subtotal - Other	270,014	272,646	274,740	2,094	1
	3,187	1,537	5100 Equipment					-
\$ 705,649	\$ 682,700	\$ 743,994	Location Totals	\$ 728,261	\$ 750,689	\$ 740,557	\$ (10,132)	(1)



Port Graham School serves students in grades K-12 and is located in Port Graham, Alaska. Port Graham is located near the southern tip of the Kenai Peninsula and lies east of Nanwalek, and can only be reached by air or water. Curriculum is offered via classroom instruction and distance learning with online classes. Students also participate in athletics such as basketball and volleyball with other schools in the district. Project Grad is an active part of the school with students involved in community and leadership service projects.

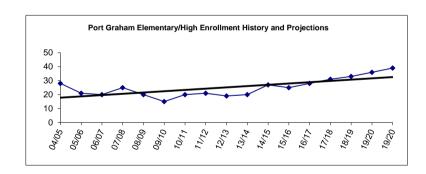
Fund: 100 General Fund - Expenditures

Location: 40 Port Graham Elementary / High

2017-18 Actual 33.00	2018-19 Actual 37.00	2019-20 Actual 34.00	Account Description Enrollment in ADM (K-12)	2020-21 Budget 34.00	Current 2020-21 Budget 30.00	2021-22 Budget 35.00						
FTE's Included In Current Budget												
0.20	0.25	0.25	Administrator	0.25	0.25	0.30						
2.00	2.50	3.00	Teacher (Includes Quest)	2.00	3.00	2.00						
0.20	0.20	0.20	Specialist*	0.20	0.20	0.20						
0.40	0.40	0.20	Special Ed Teacher**	0.20	0.05	0.05						
<u> </u>				·								
2.80	3.35	3.65	Certificated Subtotal	2.65	3.50	2.55						
0.88	0.88	0.88	Special Ed Aide	0.88	0.88	0.88						
-	-	-	Aide	-	-	-						
0.07	0.08	-	Nurse***	-	-	-						
0.88	0.88	0.88	Support	0.88	0.88	0.88						
0.50	0.50	0.50	Custodian	0.50	0.50	0.50						
2.33	2.34	2.26	Non-Certificated Subtotal	2.26	2.26	2.26						
5.13	5.69	5.91	Total	4.91	5.76	4.81						

<sup>\* &</sup>quot;Specialists" as defined in the Alaska DEED Chart of Accounts includes: Guidance Counselors, Librarians, Psychologists, Speech Therapists, Occupational Therapists, Physical Therapists and Hearing Specialists who are also certificated employees.

<sup>\*\*\*</sup> Support staffing formula for nurses does not always provide enough coverage to comply with legal requirements, so nurses are staffed at a higher level than the formula.

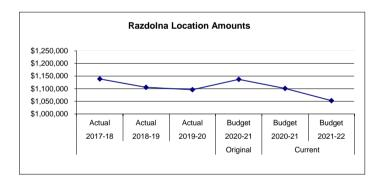


<sup>\*\* &</sup>quot;Special Ed Teachers" refers to all other certificated special ed teachers not listed as specialists.

Fund: 100 General Fund - Expenditures Location: 49 Razdolna Elementary / High

Dat		

2017-18 Actual	2018-19 Actual	2019-20 Actual	Account Description	20	riginal 020-21 sudget	Current 2020-21 Budget		2021-22 Budget		Change		% Of Change
\$ 451,517	\$ 479,463	\$ 427,738	3100 Certificated Salaries		435,701	\$	432,124	\$	371,579	\$	(60,545)	(14)
195,652 389,249	163,316 360,527	180,091 351,437	3200 Non-Certificated Salaries 3500 Employee Benefits		186,916 413,423		192,204 374,826		190,772 390,601		(1,432) 15,775	(1) 4
309,249	300,327	331,437	3300 Employee Belletits		413,423	-	374,020	_	390,001		15,775	4
1,036,418	1,003,306	959,266	Subtotal - Personnel Services	1,	036,040		999,154		952,952		(46,202)	(5)
-	50	-	4100 Professional and Technical Services		-		-		-			
530	1,053	1,069	4200 Staff Travel		675		675		675		-	-
8,118	7,273	7,888	4300 Utility Services		7,826		7,866		7,502		(364)	(5)
23,700	24,903	23,398	4350 Energy		24,882		24,882		24,000		(882)	(4)
53,249	53,830	54,836	4400 Other Purchased Services		55,295		55,295		55,306		11	0
15,843	14,207	48,299	4500 Supplies, Materials, and Media		11,143		11,792		11,192		(600)	(5)
863	850	1,273	4900 Other Expenses		1,154		1,154		1,154			-
102,303	102,166	136,763	Subtotal - Other		100,975		101,664		99,829		(1,835)	(2)
	151		5100 Equipment									-
\$ 1,138,721	\$ 1,105,623	\$ 1,096,029	Location Totals	\$ 1,	137,015	\$ 1	,100,818	\$ 1	,052,781	\$	(48,037)	(4)



Razdolna School, located in the Village of Razdolna just outside of Homer, Alaska, is housed in a facility leased from the Village of Razdolna. The leased facility has been the home of Razdolna School since 1986 and currently houses students in grades K-12. Homer is located on the north shore of Kachemak Bay on the southwestern Kenai Peninsula, at the southern most point of the Sterling Highway.

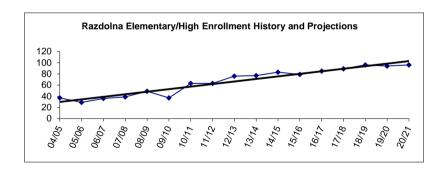
Date: 04/05/21

Fund: 100 General Fund - Expenditures

Location: 49 Razdolna Elementary / High

Current 2017-18 2018-19 2019-20 2020-21 2020-21 2021-22 Account Description Actual Budget Budget Budget Actual Actual 88.00 90.00 94.00 83.00 Enrollment in ADM (K-12) 87.00 84.00 FTE's Included In Current Budget Administrator 0.50 0.50 0.50 0.50 0.50 0.50 5.50 6.00 5.50 Teacher (Includes Quest) 5.00 5.50 4.00 0 27 0.27 0.17 Specialist\* 0.17 0.20 0.20 0.60 0.60 0.60 Special Ed Teacher\*\* 0.60 0.60 0.60 7.37 Certificated Subtotal 6.27 6.87 6.77 6.80 5.30 0.88 0.88 0.88 0.88 Special Ed Aide 2.25 2.25 2.25 Aide 2.25 2.25 2.25 Nurse\*\*\* 0.14 0.88 0.88 0.88 0.88 0.88 0.88 Support 0.75 0.75 0.75 Custodian 0.75 0.75 0.75 4.02 3.88 4.76 Non-Certificated Subtotal 4.76 4.76 4.76 11.25 11.53 Total 11.03 10.06

<sup>\*\*\*</sup> Support staffing formula for nurses does not always provide enough coverage to comply with legal requirements, so nurses are staffed at a higher level than the formula.



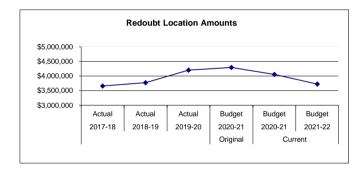
<sup>\* &</sup>quot;Specialists" as defined in the Alaska DEED Chart of Accounts includes: Guidance Counselors, Librarians, Psychologists, Speech Therapists, Occupational Therapists, Physical Therapists and Hearing Specialists who are also certificated employees.

<sup>\*\* &</sup>quot;Special Ed Teachers" refers to all other certificated special ed teachers not listed as specialists.

Fund: 100 General Fund - Expenditures Location: 46 Redoubt Elementary

Date:	04/	05/	2
-------	-----	-----	---

	2017-18 Actual	2018-19 Actual	2019-20 Actual	Account Description	Original 2020-21 Budget	Current 2020-21 Budget	2021-22 Budget	Change	% Of Change
_				•					
\$	1,746,615	\$ 1,825,418	\$ 1,903,068	3100 Certificated Salaries	\$ 1,989,586	\$ 1,973,807	\$ 1,692,164	\$ (281,643)	(14)
	576,059	595,431	599,200	3200 Non-Certificated Salaries	607,471	534,343	549,639	15,296	3
	1,164,644	1,184,456	1,343,364	3500 Employee Benefits	1,540,938	1,387,083	1,339,629	(47,454)	(3)
_	3,487,318	3,605,305	3,845,632	Subtotal - Personnel Services	4,137,995	3,895,233	3,581,432	(313,801)	(8)
	-	-	87,937	4100 Professional and Technical Services	-	-	-		
	(27)	132	268	4200 Staff Travel	1,350	1,350	1,350	-	-
	7,965	8,752	8,757	4300 Utility Services	7,796	7,796	8,096	300	4
	104,975	101,794	106,320	4350 Energy	104,254	104,254	104,363	109	0
	5,357	4,981	4,703	4400 Other Purchased Services	3,841	3,996	2,651	(1,345)	(34)
	53,864	49,054	145,008	4500 Supplies, Materials, and Media	36,852	40,013	26,867	(13,146)	(33)
	718	718	718	4900 Other Expenses	1,221	1,221	1,221	-	-
	172,852	165,431	353,711	Subtotal - Other	155,314	158,630	144,548	(14,082)	(9)
_									` '
	443	1,609	2,169	5100 Equipment	-	-	-	-	-
_									
\$	3,660,613	\$ 3,772,345	\$ 4,201,512	Location Totals	\$ 4,293,309	\$ 4,053,863	\$ 3,725,980	\$ (327,883)	(8)



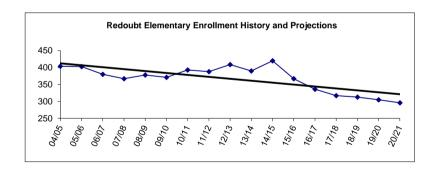
Redoubt Elementary school serves grades K-8, and is located in the heart of Soldotna, borders the Soldotna High School and Soldotna Middle School campuses. The school's comprehensive academic program is supported by a variety of extra-curricular activities such as intramurals, band, choir and strings, and hosts Boys and Girls Club after school program. Positive Behavior Interventions and Supports (PBIS) is used to acknowledge appropriate student behavior through a variety of individual and school-wide reinforcements and is a hallmark for defining the school's positive atmosphere.

Fund: 100 General Fund - Expenditures Location: 46 Redoubt Elementary

_	2017-18 Actual 358.00	2018-19 Actual 337.00	2019-20 Actual 368.00	Account Description Enrollment in ADM (K-6)	2020-21 Budget 344.00	Current 2020-21 Budget 246.00	2021-22 Budget 230.00			
FTE's Included In Current Budget										
	1.00	1.00	1.00	Administrator	1.00	1.00	1.00			
	17.50	18.00	18.00	Teacher (Includes Quest)	18.00	18.00	13.00			
	1.55	1.50	1.65	Specialist*	1.65	1.45	1.45			
	3.10	3.20	5.00	Special Ed Teacher**	5.00	5.00	5.00			
	23.15	23.70	25.65	Certificated Subtotal	25.65	25.45	20.45			
	8.42	8.42	8.69	Special Ed Aide	8.69	8.57	8.77			
	0.44	0.44	0.44	Aide	0.44	0.44	0.38			
	0.88	0.88	0.88	Nurse***	0.88	0.88	0.88			
	1.50	1.50	1.50	Support	1.50	1.50	1.00			
	2.50	2.50	2.50	Custodian	2.50	2.50	2.00			
		<u>.</u>								
_	13.74	13.74	14.01	Non-Certificated Subtotal	14.01	13.89	13.03			
_	36.89	37.44	39.66	Total	39.66	39.34	33.48			

<sup>\* &</sup>quot;Specialists" as defined in the Alaska DEED Chart of Accounts includes: Guidance Counselors, Librarians, Psychologists, Speech Therapists, Occupational Therapists, Physical Therapists and Hearing Specialists who are also certificated employees.

<sup>\*\*\*</sup> Support staffing formula for nurses does not always provide enough coverage to comply with legal requirements, so nurses are staffed at a higher level than the formula.

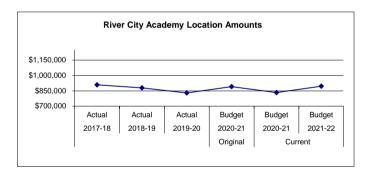


<sup>\*\* &</sup>quot;Special Ed Teachers" refers to all other certificated special ed teachers not listed as specialists.

Fund: 100 General Fund - Expenditures Location: 16 River City Academy

	٠.	04/	OE.	/21

2017-1 Actua		2018-19 2019-20 Actual Actual			Account Description		Original 2020-21 Budget		Current 2020-21 Budget		2021-22 Budget		Change	% Of Change	
\$ 535, 82, 277,	851	\$ 520,644 68,849 267,028	\$	535,269 34,695 241,059	3100 Certificated Salaries 3200 Non-Certificated Salaries 3500 Employee Benefits	\$	549,964 39,450 286,531	\$	497,936 40,568 222,296	\$	532,490 42,665 300,381	\$	34,554 2,097 78,085	7 5 35	
896,	368	856,521		811,023	Subtotal - Personnel Services		875,945		760,800		875,536		114,736	15	
10,	- 467 - 250 056 670	58 604 438 18,976 892		276 580 783 14,801 1,350	4100 Professional and Technical Services 4200 Staff Travel 4300 Utility Services 4400 Other Purchased Services 4500 Supplies, Materials, and Media 4900 Other Expenses		675 200 1,137 11,421 1,267		50,000 675 200 1,137 18,921 1,267		675 200 1,597 16,203 1,267		- - 460 (2,718)	- - 40 (14)	
12,	443	20,968		17,790	Subtotal - Other		14,700		72,200		19,942		(2,258)	(3)	
		1,089		607	5100 Equipment								<u> </u>	-	
\$ 908,	811	\$ 878,578	\$	829,420	Location Totals	\$	890,645	\$	833,000	\$	895,478	\$	112,478	14	



River City Academy (RCA) serves students in grades 7-12, and is housed inside the Soldotna Prep School building. RCA is a small school of choice and offers a performance-based curriculum, which allows students to work at their individual level and pace, but provides the structure and support of a classroom. Progress at RCA is measured by performance on the KPBSD standards and students demonstrate proficiency in each standard. Students take ownership for their individual learning and are actively involved in the culture of the school. Core academic requirements are met during the regular semesters and January Interim classes meet elective needs. RCA students demonstrate a desire to take responsibility for their education and excel in a small school setting.

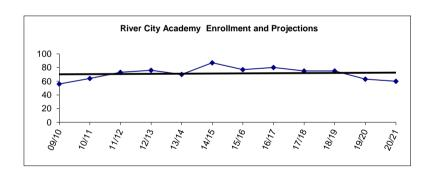
Date: 04/05/21

Fund: 100 General Fund - Expenditures Location: 16 River City Academy

2017-18 <u>Actual</u> 81.00 FTE's Included I	2018-19 <u>Actual</u> 70.00	2019-20 Actual 83.00	Account Description Enrollment in ADM (7-12)	2020-21 Budget 85.00	Current 2020-21 Budget 103.00	2021-22 Budget 129.00
		<del></del>				
1.00	0.50	0.50	Administrator	0.50	0.50	0.50
4.00	4.50	4.50	Teacher	4.50	4.50	4.80
0.40	0.40	0.33	Specialist*	0.33	0.29	0.29
1.65	1.60	1.00	Special Ed Teacher**	1.00	1.00	1.00
7.05	7.00	6.33	Certificated Subtotal	6.33	6.29	6.59
0.88	0.88	_	Special Ed Aide	_	_	_
0.13	0.13	0.13	Nurse***	0.13	0.13	0.13
0.88	0.88	0.88	Support	0.88	0.88	0.88
		-	Custodian			-
1.89	1.89	1.01	Non-Certificated Subtotal	1.01	1.01	1.01
8.94	8.89	7.34	Totals	7.34	7.30	7.60

<sup>\* &</sup>quot;Specialists" as defined in the Alaska DEED Chart of Accounts includes: Guidance Counselors, Librarians, Psychologists, Speech Therapists, Occupational Therapists, Physical Therapists and Hearing Specialists who are also certificated employees.

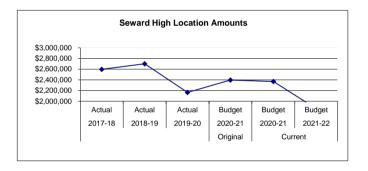
<sup>\*\*\*</sup> Support staffing formula for nurses does not always provide enough coverage to comply with legal requirements, so nurses are staffed at a higher level than the formula.



<sup>\*\* &</sup>quot;Special Ed Teachers" refers to all other certificated special ed teachers not listed as specialists.

Fund: 100 General Fund - Expenditures Location: 08 Seward High School

2017-18 Actual	2018-19 Actual	2019-20 Actual	Account Description	Original 2020-21 Budget	Current 2020-21 Budget	2021-22 Budget	Change	% Of Change
\$ 1,071,896 447,118	\$ 1,073,978 469,984	\$ 819,380 389,606	3100 Certificated Salaries 3200 Non-Certificated Salaries	\$ 911,141 383,697	\$ 961,695 363,956	\$ 640,223 329,046	\$ (321,472) (34,910)	(33) (10)
713,372	741,443	616,691	3500 Employee Benefits	759,342	676,097	550,277	(125,820)	(19)
2,232,386	2,285,405	1,825,677	Subtotal - Personnel Services	2,054,180	2,001,748	1,519,546	(482,202)	(24)
-	45,390	-	4100 Professional and Technical Services	-	-	-	-	-
2,425	3,918	1,715	4200 Staff Travel	6,750	6,750	6,750	-	-
19,255	15,510	15,466	4250 Student Travel	-	16,001	-	(16,001)	(100)
99,438	102,556	107,841	4300 Utility Services	115,571	115,571	117,081	1,510	1
177,985	198,636	162,629	4350 Energy	177,683	177,683	178,727	1,044	1
6,181	3,192	3,236	4400 Other Purchased Services	3,245	4,929	2,995	(1,934)	(39)
47,106	31,444	30,168	4500 Supplies, Materials, and Media	32,919	38,574	29,496	(9,078)	(24)
4,324	6,599	5,722	4900 Other Expenses	5,866	5,316	5,866	550	10
356,714	407,245	326,777	Subtotal - Other	342,034	364,824	340,915	(23,909)	(7)
8,700	8,215	12,817	5100 Equipment		3,820		(3,820)	-
\$ 2,597,800	\$ 2,700,865	\$ 2,165,271	Location Totals	\$ 2,396,214	\$ 2,370,392	\$ 1,860,461	\$ (509,931)	(22)



Seward High School serves students in grades 9-12, and is located in Seward, Alaska, on Resurrection Bay on the southeast coast of the Kenai Peninsula. Students enjoy opportunities in clubs, extra-curricular activities and athletics. Some of the opportunities offered to our students include National Honor Society, Student Council, Debate and Drama. Seward High School is, in many ways, the social, athletic, and academic hub of Seward, Alaska - hosting a wide-range of community and athletic events for the students and community.

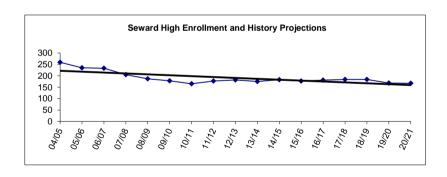
Fund: 100 General Fund - Expenditures Location: 08 Seward High School

Date: 04/05/21	

					Current	
2017-18	2018-19	2019-20		2020-21	2020-21	2021-22
Actual	Actual	Actual	Account Description	Budget	Budget	Budget
180.00	157.00	158.00	Enrollment in ADM (9-12)	160.00	140.00	136.00
FTE's Included I	n Current Bud	get				
1.00	1.00	0.50	Administrator	0.50	0.50	0.50
9.00	8.83	7.00	Teacher (Includes Quest)	7.25	8.25	4.50
1.15	1.12	0.85	Specialist*	0.85	0.60	0.10
1.85	1.88	2.00	Special Ed Teacher**	2.00	2.00	2.00
13.00	12.83	10.35	Certificated Subtotal	10.60	11.35	7.10
3.52	3.52	1.76	Special Ed Aide	1.76	1.81	1.81
0.44	1.04	1.04	Aide (ELL tutor budgeted @ Loc. 92)	1.04	1.04	0.44
0.39	0.39	0.39	Nurse***	0.39	0.39	0.39
3.00	3.00	3.00	Support	3.00	3.00	1.50
2.00	2.00	2.00	Custodian	2.00	2.00	2.00
9.35	9.95	8.19	Non-Certificated Subtotal	8.19	8.24	6.14
22.35	22.78	18.54	Total	18.79	19.59	13.24

<sup>\* &</sup>quot;Specialists" as defined in the Alaska DEED Chart of Accounts includes: Guidance Counselors, Librarians, Psychologists, Speech Therapists, Occupational Therapists, Physical Therapists and Hearing Specialists who are also certificated employees.

<sup>\*\*\*</sup> Support staffing formula for nurses does not always provide enough coverage to comply with legal requirements, so nurses are staffed at a higher level than the formula.



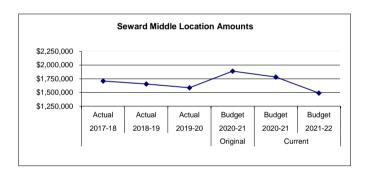
<sup>\*\* &</sup>quot;Special Ed Teachers" refers to all other certificated special ed teachers not listed as specialists.

Date: 04/05/21

Fund: 100 General Fund - Expenditures

Location: 14 Seward Middle School

2017-18 Actual	2018-19 Actual	2019-20 Actual	Account Description	Original 2020-21 Budget	Current 2020-21 Budget	2021-22 Budget	Change	% Of Change
\$ 817,180 215,380 477,694	\$ 728,868 233,454 478,897	\$ 714,286 201,452 454,967	3100 Certificated Salaries 3200 Non-Certificated Salaries 3500 Employee Benefits	\$ 852,862 213,706 612,350	\$ 860,919 172,719 530,267	\$ 621,772 199,000 461,123	\$ (239,147) 26,281 (69,144)	(28) 15 (13)
1,510,254	1,441,219	1,370,705	Subtotal - Personnel Services	1,678,918	1,563,905	1,281,895	(282,010)	(18)
1,336 3,592 32,905 140,926 1,175 19,340 788	1,512 2,893 43,510 142,319 1,033 21,992 978	1,116 2,747 46,323 151,505 998 13,499 628	4200 Staff Travel 4250 Student Travel 4300 Utility Services 4350 Energy 4400 Other Purchased Services 4500 Supplies, Materials, and Media 4900 Other Expenses	1,300 - 48,879 135,764 2,108 20,544 2,295	1,300 2,900 48,879 135,764 2,263 26,219 2,295	1,300 - 46,611 140,241 1,659 15,806 2,295	(2,900) (2,268) 4,477 (604) (10,413)	(100) (5) 3 (27) (40)
200,062	214,237	216,816	Subtotal - Other	210,890	219,620	207,912	(11,708)	(5)
	113	250	5100 Equipment					-
\$ 1,710,316	\$ 1,655,569	\$ 1,587,771	Location Totals	\$ 1,889,808	\$ 1,783,525	\$ 1,489,807	\$ (293,718)	(16)



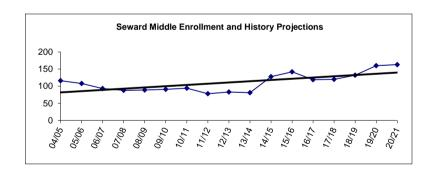
Seward Middle School was opened in January 2006 and serves students in grades 7-8 and is located in Seward, Alaska. Seward is located on Resurrection Bay on the southeast coast of the Kenai Peninsula. Students have the opportunity to participate in activities such as cross country running, soccer, basketball, volleyball, wrestling, Nordic skiing and track. Students enjoy specialized classrooms for technology, art, vocational classes, and music. The school also contains an "auditeria"; a space that is used for dining, drama or holding group presentations. Seward Middle is located between the Seward High and Seward Elementary campuses - providing physical alignment between all three schools and opportunities for curricular alignment as well.

Fund: 100 General Fund - Expenditures Location: 14 Seward Middle School

-	2017-18 Actual 114.00	2018-19 Actual 122.00	2019-20 Actual 143.00	Account Description Enrollment in ADM (6-8)	2020-21 Budget 154.00	Current 2020-21 Budget 109.00	2021-22 Budget 111.00
				Elliolificiti ili Abivi (0 0)	134.00	100.00	111.00
<u>F1</u>	E's Included I	n Current Buc	<u>iget</u>				
	1.00	0.50	0.50	Administrator	0.50	0.50	0.50
	7.78	7.70	7.95	Teacher (Includes Quest)	9.70	8.70	4.20
	0.10	0.17	0.35	Specialist*	0.35	0.60	0.60
	2.00	2.00	1.00	Special Ed Teacher**	1.00	2.00	2.00
_	10.88	10.37	9.80	Certificated Subtotal	11.55	11.80	7.30
	1.76	1.87	0.97	Special Ed Aide	0.97	0.91	0.91
	0.88	1.28	1.28	Aide	1.28	1.28	0.88
	0.35	0.35	0.35	Nurse***	0.35	0.35	0.35
	0.88	0.88	0.88	Support	0.88	0.88	0.88
_	1.00	1.00	1.00	Custodian	1.00	1.00	1.00
_	4.87	5.38	4.48	Non-Certificated Subtotal	4.48	4.42	4.02
	45.75	45.75	44.00	Tatala	40.00	40.00	44.00
=	15.75	15.75	14.28	Totals	16.03	16.22	11.32

<sup>\* &</sup>quot;Specialists" as defined in the Alaska DEED Chart of Accounts includes: Guidance Counselors, Librarians, Psychologists, Speech Therapists, Occupational Therapists, Physical Therapists and Hearing Specialists who are also certificated employees.

<sup>\*\*\*</sup> Support staffing formula for nurses does not always provide enough coverage to comply with legal requirements, so nurses are staffed at a higher level than the formula.



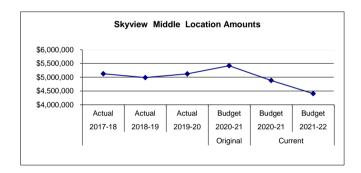
<sup>\*\* &</sup>quot;Special Ed Teachers" refers to all other certificated special ed teachers not listed as specialists.

Fund: 100 General Fund - Expenditures

Location: 12 Skyview Middle School

Date: 04/05/21

2017-18 Actual	2018-19 Actual	2019-20 Actual	Account Description	Original 2020-21 Budget	Current 2020-21 Budget	2021-22 Budget	Change	% Of Change
\$ 2,485,321 662.859	\$ 2,446,581 623,727	\$ 2,455,834 669,795	3100 Certificated Salaries 3200 Non-Certificated Salaries	\$ 2,471,145 673,598	\$ 2,284,191 659.467	\$ 1,921,747 575,217	\$ (362,444) (84,250)	(16) (13)
1,463,799	1,380,512	1,489,289	3500 Employee Benefits	1,785,356	1,435,718	1,433,910	(1,808)	(0)
4,611,979	4,450,820	4,614,918	Subtotal - Personnel Services	4,930,099	4,379,376	3,930,874	(448,502)	(10)
-	687	-	4100 Professional and Technical Services	-	-	-	-	-
36	115	839	4200 Staff Travel	675	675	675	-	100
7,316	7,083	4,168	4250 Student Travel	-	4,531	-	(4,531)	(100)
15,375	14,397	15,645	4300 Utility Services	14,800	14,800	14,662	(138)	(1)
398,677	393,155	415,735	4350 Energy	405,261	405,261	402,523	(2,738)	(1)
5,045	10,362	4,174	4400 Other Purchased Services	4,686	4,686	3,716	(970)	(21)
72,741	98,343	65,124	4500 Supplies, Materials, and Media	60,684	64,919	50,504	(14,415)	(22)
1,428	1,428	1,428	4900 Other Expenses	2,497	2,497	1,783	(714)	(29)
500,618	525,570	507,113	Subtotal - Other	488,603	497,369	473,863	(23,506)	(5)
12,343	9,885	1,325	5100 Equipment		3,338	. <u>-</u>	(3,338)	(100)
\$ 5,124,940	\$ 4,986,275	\$ 5,123,356	Location Totals	\$ 5,418,702	\$ 4,880,083	\$ 4,404,737	\$ (475,346)	(10)



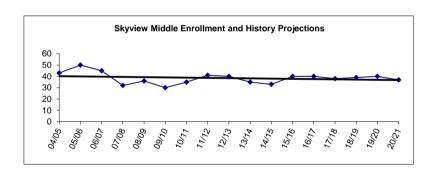
Skyview Middle School serves students in grades 7-8, and is located in Soldotna. Soldotna lies ten miles inland from Cook Inlet and borders the Kenai River. Students enjoy a comprehensive academic program with a wide variety of electives which include art, wood, and metal shop, music, digital photography, computers and health. A wide range of extra-curricular activities are also offered including, soccer, cross country running, basketball, wrestling, Nordic skiing, volleyball, track and Battle of the Books.

Fund: 100 General Fund - Expenditures Location: 12 Skyview Middle School

2017-18 Actual 403.00	2018-19 Actual 410.00	2019-20 Actual 404.00	Account Description Enrollment in ADM (7-8)	2020-21 Budget 401.00	Current 2020-21 Budget 295.00	2021-22 Budget 308.00
FTE's Included I	n Current Buc	<u>lget</u>				
2.00	2.00	2.00	Administrator	2.00	2.00	1.00
22.00	22.00	22.00	Teacher (Includes Quest)	21.50	20.50	15.50
2.40	2.20	1.88	Specialist*	1.88	1.89	1.89
6.00	5.00	5.00	Special Ed Teacher**	5.00	5.00	5.00
32.40	31.20	30.88	Certificated Subtotal	30.38	29.39	23.39
5.28	5.28	5.28	Special Ed Aide	5.28	4.40	4.40
0.88	0.88	0.88	Aide	0.88	0.88	0.88
0.88	0.88	0.88	Nurse***	0.88	0.88	0.88
4.00	4.00	4.00	Support	4.00	4.00	2.00
3.50	3.50	4.00	Custodian	4.00	4.00	4.00
14.54	14.54	15.04	Non-Certificated Subtotal	15.04	14.16	12.16
46.94	45.74	45.92	Total	45.42	43.55	35.55

<sup>\* &</sup>quot;Specialists" as defined in the Alaska DEED Chart of Accounts includes: Guidance Counselors, Librarians, Psychologists, Speech Therapists, Occupational Therapists, Physical Therapists and Hearing Specialists who are also certificated employees.

<sup>\*\*\*</sup> Support staffing formula for nurses does not always provide enough coverage to comply with legal requirements, so nurses are staffed at a higher level than the formula.

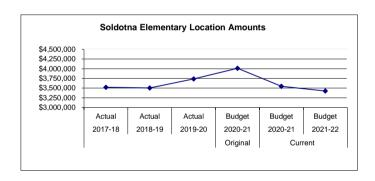


<sup>\*\* &</sup>quot;Special Ed Teachers" refers to all other certificated special ed teachers not listed as specialists.

Fund: 100 General Fund - Expenditures Location: 43 Soldotna Elementary

ъ.	04/05/04	
	04/05/21	

2017-18 Actual	2018-19 Actual	2019-20 Actual	Account Description	Original 2020-21 Budget	Current 2020-21 Budget	2021-22 Budget	Change	% Of Change
\$ 1,705,834 501,941	\$ 1,707,686 506,169	\$ 1,754,367 548,417	3100 Certificated Salaries 3200 Non-Certificated Salaries	\$ 1,824,320 588,060	\$ 1,629,213 555,329	\$ 1,485,350 563,463	\$ (143,863) 8,134	(9) 1
1,149,220	1,123,518	1,181,995	3500 Employee Benefits	1,453,203	1,212,344	1,236,145	23,801	2
3,356,995	3,337,373	3,484,779	Subtotal - Personnel Services	3,865,583	3,396,886	3,284,958	(111,928)	(3)
-	-	-	4100 Professional and Technical Services	-	-	-	-	-
16	(20)	52	4200 Staff Travel	1,350	1,350	1,350	-	-
20	15	-	4250 Student Travel	-	-	-	-	-
8,311	7,228	6,129	4300 Utility Services	7,618	7,618	7,209	(409)	(5)
100,951	104,966	103,064	4350 Energy	102,824	102,824	102,994	170	0
3,638	3,293	2,898	4400 Other Purchased Services	2,870	2,870	2,463	(407)	(14)
46,434	48,093	137,685	4500 Supplies, Materials, and Media	29,651	33,857	25,774	(8,083)	(24)
100	718	718	4900 Other Expenses	1,216	1,216	1,216		-
159,470	164,293	250,546	Subtotal - Other	145,529	149,735	141,006	(8,729)	(6)
4,350	2,186	2,097	5100 Equipment					#DIV/0!
\$ 3,520,815	\$ 3,503,852	\$ 3,737,422	Location Totals	\$ 4,011,112	\$ 3,546,621	\$ 3,425,964	\$ (120,657)	(3)



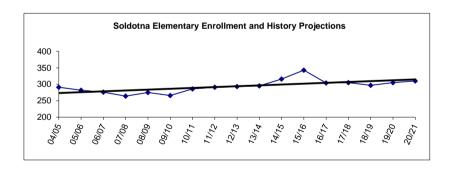
Soldotna Elementary School serves student in grades pre-school - 6, located in the heart of Soldotna, and has a long history of academic achievement. Our teachers include local resources, such as Alaska Fish and Game, the Wildlife Refuge, and community businesses to enhance our student's educational experiences. Student opportunities include an after school tutor program (After the Bell), remedial Title 1 services, intervention program, Quest, Foster Grandparents, and a before school breakfast program. Extra-curricular offerings include Robotics, Battle of the Books, forensics, geography bee, spelling bee and the only Elementary after school gymnastics program in the district. The staff at Soldotna Elementary collaborates with both parents and colleagues to design and create individualized learning exeriences for all students.

Fund: 100 General Fund - Expenditures Location: 43 Soldotna Elementary

2017-18 Actual 317.00	2018-19 Actual 293.00	2019-20 Actual 290.00	Account Description Enrollment in ADM (PS-6)	2020-21 Budget 251.00	Current 2020-21 Budget 209.00	2021-22 Budget 212.00		
FTE's Included In Current Budget								
1.00	1.00	1.00	Administrator	1.00	1.00	1.00		
14.65	14.65	13.15	Teacher (Includes Quest)	14.15	12.65	8.65		
1.39	1.30	1.15	Specialist*	1.15	1.15	2.15		
5.10	5.00	7.00	Special Ed Teacher**	7.00	7.00	7.00		
22.14	21.95	22.30	Certificated Subtotal	23.30	21.80	18.80		
7.19	7.27	9.02	Special Ed Aide	9.02	9.15	8.95		
0.44	0.40	0.40	Aide (ELL tutor budgeted @ Loc. 92)	0.40	0.40	0.40		
0.56	0.56	0.56	Nurse***	0.56	0.56	0.56		
1.50	1.50	1.50	Support	1.50	1.50	1.00		
2.00	2.00	2.00	Custodian	2.00	2.00	2.00		
11.69	11.73	13.48	Non-Certificated Subtotal	13.48	13.61	12.91		
33.83	33.68	35.78	Total	36.78	35.41	31.71		

<sup>\* &</sup>quot;Specialists" as defined in the Alaska DEED Chart of Accounts includes: Guidance Counselors, Librarians, Psychologists, Speech Therapists, Occupational Therapists, Physical Therapists and Hearing Specialists who are also certificated employees.

<sup>\*\*\*</sup> Support staffing formula for nurses does not always provide enough coverage to comply with legal requirements, so nurses are staffed at a higher level than the formula.



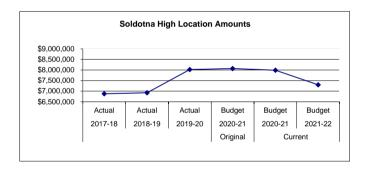
<sup>\*\* &</sup>quot;Special Ed Teachers" refers to all other certificated special ed teachers not listed as specialists.

Date: 04/05/21

Fund: 100 General Fund - Expenditures

Location: 09 Soldotna High

2017-18 Actual	2018-19 Actual	2019-20 Actual	Account Description	Original 2020-21 Budget	Current 2020-21 Budget	2021-22 Budget	Change	% Of Change
\$ 3,111,771 1,071,686 2,042,725	\$ 3,037,038 1,151,438 2,102,468	\$ 3,753,711 1,108,849 2,482,047	3100 Certificated Salaries 3200 Non-Certificated Salaries 3500 Employee Benefits	\$ 3,614,667 1,120,197 2,739,129	\$ 3,654,925 1,132,124 2,564,143	\$ 3,163,535 1,117,706 2,442,636	\$ (491,390) (14,418) (121,507)	(13) (1) (5)
6,226,182	6,290,944	7,344,607	Subtotal - Personnel services	7,473,993	7,351,192	6,723,877	(627,315)	(9)
10,547 30,805 22,056 422,567 18,437 107,432 11,558	687 12,864 24,814 37,867 411,508 21,655 98,396 12,368	10,019 24,741 29,883 411,845 13,680 156,373 17,999	4100 Professional and Technical Services 4200 Staff Travel 4250 Student Travel 4300 Utility Services 4350 Energy 4400 Other Purchased Services 4500 Supplies, Materials, and Media 4900 Other Expenses	6,350 - 28,015 416,154 16,079 117,378 11,510	6,350 25,151 28,015 416,154 19,396 128,730 11,510	6,350 - 29,607 415,307 14,670 101,061 11,510	(25,151) 1,592 (847) (4,726) (27,669)	(100) 6 (0) (24) (21)
623,402	620,159	664,540	Subtotal - Other	595,486	635,306	578,505	(56,801)	(9)
27,053	11,596	9,934	5100 Equipment		4,339		(4,339)	-
\$ 6,876,637	\$ 6,922,699	\$ 8,019,081	Location Totals	\$ 8,069,479	\$ 7,990,837	\$ 7,302,382	\$ (688,455)	(9)



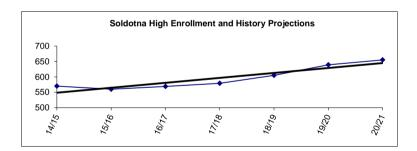
Soldotna High School, home of the Stars, serves students in grades 9-12 and is located in the heart of the City of Soldotna, 150 miles south of Anchorage. SoHi prides itself on an extensive variety of academic, activity, and athletic programs and strives to incorporate technology into instruction. SoHi has been highly accredited by the Northwest Accreditation Commission for over thirty years. SoHi students have received honors in Future Problem Solving, Axademic Decathlon, VFW Voice of Democracy, Skills USA Leaders and Caring for the Kenai. Athletic teams have garnered top GPA honors, as well as regional and state top finishes. SoHi also offers students Consumer Science coursework, college credit through the University of Alaska, Anchorage as well as Process Technology program.

Fund: 100 General Fund - Expenditures Location: 09 Soldotna High

2017-18 Actual 546.00	2018-19 Actual 532.00	2019-20 Actual 685.00	Account Description Enrollment in ADM (10-12)	2020-21 Budget 726.00	Current 2020-21 Budget 567.00	2021-22 Budget 591.00		
FTE's Included In Current Budget								
2.00	2.00	3.00	Administrator	2.00	2.00	2.00		
27.40	26.30	31.20	Teacher (Includes Quest)	31.00	31.20	21.70		
4.06	4.08	4.95	Specialist*	4.95	5.12	5.12		
7.15	7.20	7.00	Special Ed Teacher**	7.00	7.00	7.00		
40.61	39.58	46.15	Certificated Subtotal	44.95	45.32	35.82		
11.44	12.32	12.32	Special Ed Aide	12.32	12.32	12.32		
0.44	1.69	1.44	Aide	1.44	1.19	1.44		
1.00	1.00	1.00	Nurse***	1.00	1.00	1.00		
5.50	5.50	6.00	Support	6.00	6.00	4.50		
5.00	5.00	5.50	Custodian	5.50	5.50	5.00		
23.38	25.51	26.26	Non-Certificated Subtotal	26.26	26.01	24.26		
63.99	65.09	72.41	Total	71.21	71.33	60.08		

<sup>\* &</sup>quot;Specialists" as defined in the Alaska DEED Chart of Accounts includes: Guidance Counselors, Librarians, Psychologists, Speech Therapists, Occupational Therapists, Physical Therapists and Hearing Specialists who are also certificated employees.

<sup>\*\*\*</sup> Support staffing formula for nurses does not always provide enough coverage to comply with legal requirements, so nurses are staffed at a higher level than the formula.

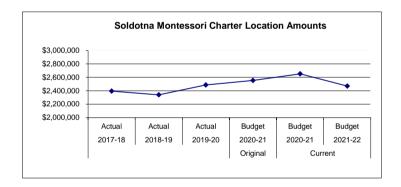


<sup>\*\* &</sup>quot;Special Ed Teachers" refers to all other certificated special ed teachers not listed as specialists.

Fund: 100 General Fund - Expenditures Location: 64 Soldotna Montessori Charter School

Dat		

2017-18 Actual	2018-19 Actual	2019-20 Actual	Account Description	Original 2020-21 Budget	Current 2020-21 Budget	2021-22 Budget	Change	% Of Change
\$ 883,923 296,729 613,536	\$ 875,486 306,793 601,583	\$ 869,598 307,930 616,546	3100 Certificated Salaries 3200 Non-Certificated Salaries 3500 Employee Benefits	\$ 889,425 323,664 709,544	\$ 910,497 286,654 604,737	\$ 930,542 315,019 799,047	\$ 20,045 28,365 194,310	2 10 32
1,794,188	1,783,862	1,794,074	Subtotal - Personnel Services	1,922,633	1,801,888	2,044,608	242,720	13
-	1,165	3,089	4100 Professional and Technical Services	-	-	-	-	#DIV/0!
6,998	7,907	11,543	4200 Staff Travel	-	469	-	(469)	(100)
437	494	599	4250 Student Travel	-	-	-	-	#DIV/0!
3,413	2,859	3,723	4300 Utility Services	1,950	1,950	1,000	(950)	(49)
40,714	29,014	35,517	4350 Energy	32,500	32,500	10,507	(21,993)	(68)
415,572	396,385	434,058	4400 Other Purchased Services	-	416,173	439,059	22,886	5
56,843	41,972	56,591	4500 Supplies, Materials, and Media	34,062	59,086	(31,124)	(90,210)	(153)
1,248	1,400	17,099	4900 Other Expenses	5,579	269,491	5,555	(263,936)	(98)
-	-	77,822	4900 Other Expenses - Additional Allowable	477,226	(6,337)	-	6,337	-
74,781	73,284		4950 Indirect Costs	79,749	75,874		(75,874)	(100)
600,006	554,480	640,041	Subtotal - Other	631,066	849,206	424,997	(424,209)	(50)
	758	52,595	5100 Equipment		720		(720)	100
\$ 2,394,194	\$ 2,339,100	\$ 2,486,710	Location Totals	\$ 2,553,699	\$ 2,651,814	\$ 2,469,605	\$ (182,209)	(7)



The Soldotna Montessori Charter School, located in Soldotna, Alaska, is housed in the Soldotna Elementary School building in the City of Soldotna. Soldotna Montessori Charter School has an enrollment of approximately 165 students in grades K-6. Key features of our school include key Montessori principles, including but not limited to multi-graded classrooms, in-depth studies of Environmental Literacy and service to the local community.

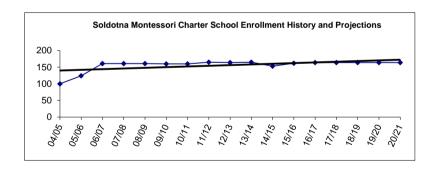
Fund: 100 General Fund - Expenditures

Location: 64 Soldotna Montessori Charter School

	2017-18 Actual 167.00	2018-19 Actual 165.00	2019-20 Actual 164.00	Account Description Enrollment in ADM (K-6)	2020-21 Budget 166.00	Current 2020-21 Budget 156.00	2021-22 Budget 165.00
FTE	's Included I	n Current Bud	l <u>get</u>				
	1.00	1.00	1.00	Administrator	1.00	1.00	1.00
	9.35	9.35	8.85	Teacher (Includes Quest)	8.85	9.35	9.35
	0.54	0.54	0.55	Specialist*	0.55	0.40	0.40
	1.00	1.00	1.00	Special Ed Teacher**	1.00	1.00	1.00
	11.89	11.89	11.40	Certificated Subtotal	11.40	11.75	11.75
	1.51	1.51	1.51	Special Ed Aide	1.51	1.51	1.51
	4.79	4.77	4.91	Aide	4.91	4.91	4.91
	0.32	0.32	0.32	Nurse***	0.32	0.32	0.32
	1.00	1.00	1.00	Support	1.00	1.00	1.00
	1.00	1.00	1.00	Custodian	1.00	1.00	1.00
_	8.62	8.60	8.74	Non-Certificated Subtotal	8.74	8.74	8.74
	20.51	20.49	20.14	Total	20.14	20.49	20.49

<sup>\* &</sup>quot;Specialists" as defined in the Alaska DEED Chart of Accounts includes: Guidance Counselors, Librarians, Psychologists, Speech Therapists, Occupational Therapists, Physical Therapists and Hearing Specialists who are also certificated employees.

<sup>\*\*\*</sup> Support staffing formula for nurses does not always provide enough coverage to comply with legal requirements, so nurses are staffed at a higher level than the formula.



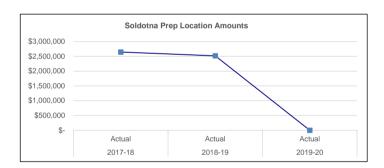
<sup>\*\* &</sup>quot;Special Ed Teachers" refers to all other certificated special ed teachers not listed as specialists.

Fund: 100 General Fund - Expenditures Date: 04/05/21

Location: 17 Soldotna Prep

2017-18 Actual	2018-19 Actual	2019-20 Actual	Account Description	Original 2020-21 Budget		Current 2020-21 Budget	2021-22 Budget	Change	% Of Change
\$ 1,197,540 382,943 815,732	\$ 1,070,579 431,631 784,920	\$ - - -	3100 Certificated Salaries 3200 Non-Certificated Salaries 3500 Employee Benefits	\$ - -	\$	- - -	\$ - - -	\$ - -	- - 
2,396,215	2,287,130		Subtotal - Personnel Services						
1,536 1,045 10,036 188,253 3,289 25,297 1,014	687 960 1,563 9,879 185,178 1,709 27,120 3,516	- - - - - - -	4100 Professional and Technical Services 4200 Staff Travel 4250 Student Travel 4300 Utility Services 4350 Energy 4400 Other Purchased Services 4500 Supplies, Materials, and Media 4900 Other Expenses	- - - - - - -		- - - - - -	- - - - - - -	- - - - - -	
230,470	230,612		Subtotal - Other						
19,561			5100 Equipment		_				- -
\$ 2,646,246	\$ 2,517,742	\$ -	Location Totals	\$ -	\$		\$ -	\$ -	-

Soldonta Prep is a school of approximately 200 9th grade students. It is our mission to educate and prepare incoming 9th grade students for a successful transition into high school. Soldotna Prep provides a supportive environment, promote responsibility, and develop skills necessary for future success in high school and ultimately, college and career readiness.

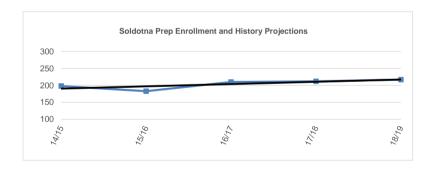


Fund: 100 General Fund - Expenditures Location: 17 Soldotna Prep

2017-18 Actual	2018-19 Actual	2019-20 Actual	Account Description	2019-20 Budget	Current 2019-20 Budget	2020-21 Budget
190.00	186.00	-	Enrollment in ADM (9)	-	-	-
FTE's Included	In Current Buc					
1.00	1.00	-	Administrator	-	-	-
10.00	10.00	-	Teacher (Includes Quest)	-	-	-
1.45	1.10	-	Specialist*	-	-	-
3.00	2.00	-	Special Ed Teacher**	-	-	-
15.45	14.10		Certificated Subtotal			
4.40	3.52	-	Special Ed Aide	-	-	-
0.44	1.19	-	Aide	-	-	-
0.75	0.75	-	Nurse***	-	-	-
1.75	1.75	-	Support	-	-	-
2.50	2.50		Custodian			
9.84	9.71	_	Non-Certificated Subtotal			
25.29	23.81		_ Total			

<sup>\* &</sup>quot;Specialists" as defined in the Alaska DEED Chart of Accounts includes: Guidance Counselors, Librarians, Psychologists, Speech Therapists, Occupational Therapists, Physical Therapists and Hearing Specialists who are also certificated employees.

<sup>\*\*\*</sup> Support staffing formula for nurses does not always provide enough coverage to comply with legal requirements, so nurses are staffed at a higher level than the formula.

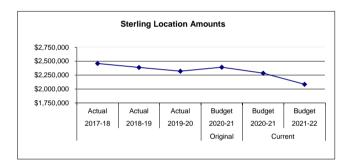


<sup>\*\* &</sup>quot;Special Ed Teachers" refers to all other certificated special ed teachers not listed as specialists.

Fund: 100 General Fund - Expenditures Location: 44 Sterling Elementary

_	
Date.	04/05/21

2017-18 Actual	2018-19 Actual	2019-20 Actual	Account Description	Original 2020-21 Budget	Current 2020-21 Budget	2021-22 Budget	Change	% Of Change
\$ 1,121,423 370,762 815,945	\$ 1,056,989 353,604 782,084	\$ 992,313 300,821 733,614	3100 Certificated Salaries 3200 Non-Certificated Salaries 3500 Employee Benefits	\$ 1,083,866 327,338 854,182	\$ 1,085,420 296,875 774,312	\$ 927,410 297,313 731,272	\$ (158,010) 438 (43,040)	(15) 0 (6)
2,308,130	2,192,677	2,026,748	Subtotal - Personnel Services	2,265,386	2,156,607	1,955,995	(200,612)	(9)
482 64 9,469 91,934 3,185 33,033 718	48,344 1111 - 11,941 101,945 2,992 30,626 963	40,023 1,204 - 13,749 102,594 2,279 133,943 968	4100 Professional and Technical Services 4200 Staff Travel 4250 Student Travel 4300 Utility Services 4350 Energy 4400 Other Purchased Services 4500 Supplies, Materials, and Media 4900 Other Expenses	1,350 - 8,978 92,736 2,202 21,234 -710	1,350 - 8,978 92,736 2,440 23,457 710	1,350 - 8,696 98,825 1,795 17,514 710	(282) 6,089 (645) (5,943)	(3) 7 (26) (25)
138,885	196,922	294,760	Subtotal - Other	127,210	129,671	128,890	(781)	(1)
12,450			5100 Equipment					-
\$ 2,459,465	\$ 2,389,599	\$ 2,321,508	Location Totals	\$ 2,392,596	\$ 2,286,278	\$ 2,084,885	\$ (201,393)	(9)



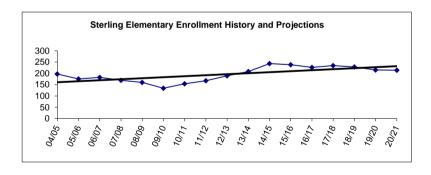
Sterling Elementary School serves grades pre-school - 6, and is located in Sterling, Alaska, 12 miles east of Soldotna. Sterling Elementary School offers a comprehensive elementary program that includes vocal and instrumental music, physical education, art, and remedial and advanced academic programs. Students have the opportunity to participate in a variety of extra-curricular activities, including forensics, Battle of the Books, intramural sports, and band. The school also involves student's in several community service projects throughout the year, such as the annual Share in the Giving food and gift collections drive to benefit residents of the Sterling community.

Fund: 100 General Fund - Expenditures Location: 44 Sterling Elementary

2017-18 Actual 227.00	2018-19 Actual 214.00	2019-20 Actual 193.00	Account Description Enrollment in ADM (K-6)	2020-21 Budget 187.00	Current 2020-21 Budget 141.00	2021-22 Budget 148.00
FTE's Included In	n Current Bud	<u>get</u>				
1.00	1.00	1.00	Administrator	1.00	1.00	1.00
13.25	12.25	10.50	Teacher (Includes Quest)	11.00	11.00	8.00
1.20	0.73	0.70	Specialist*	0.70	0.90	0.90
2.00	2.00	2.00	Special Ed Teacher**	2.00	2.00	2.00
17.45	15.98	14.20	Certificated Subtotal	14.70	14.90	11.90
5.28	5.28	3.52	Special Ed Aide	3.52	2.64	2.64
0.38	0.38	0.38	Aide	0.38	0.38	0.38
0.88	0.88	0.88	Nurse***	0.88	0.88	0.88
1.00	1.00	1.00	Support	1.00	1.00	1.00
2.00	1.50	1.50	Custodian	1.50	1.50	1.50
9.54	9.04	7.28	Non-Certificated Subtotal	7.28	6.40	6.40
26.99	25.02	21.48	Total	21.98	21.30	18.30

<sup>\* &</sup>quot;Specialists" as defined in the Alaska DEED Chart of Accounts includes: Guidance Counselors, Librarians, Psychologists, Speech Therapists, Occupational Therapists, Physical Therapists and Hearing Specialists who are also certificated employees.

<sup>\*\*\*</sup> Support staffing formula for nurses does not always provide enough coverage to comply with legal requirements, so nurses are staffed at a higher level than the formula.

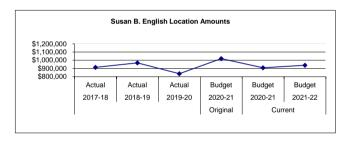


<sup>\*\* &</sup>quot;Special Ed Teachers" refers to all other certificated special ed teachers not listed as specialists.

Fund: 100 General Fund - Expenditures Location: 03 Susan B. English

Data.	04/05/21

 2017-18 Actual	2018-19 2019-20 Actual Actual			Account Description		2020-21 2020		Current 2020-21 Budget	2021-22 Budget		Change		% Of Change	
\$ 214,806 187,159 226,954	\$	237,563 169,996 237,522	\$	179,402 153,493 206,448	3100 Certificated Salaries 3200 Non-Certificated Salaries 3500 Employee Benefits	\$	271,564 179,073 297,907	\$	243,566 147,589 244,482	\$	249,222 146,816 273,050	\$	5,656 (773) 28,568	2 (1) 12
 628,919		645,081		539,343	Subtotal - Personnel Services		748,544		635,637		669,088		33,451	5
 2,589 4,745 39,659 212,582 4,095 8,425 2,385		1,778 6,174 41,017 250,789 5,591 7,549 2,951		2,903 4,662 46,221 198,674 2,620 39,874 1,800	4100 Professional and Technical Services 4200 Staff Travel 4250 Student Travel 4300 Utility Services 4350 Energy 4400 Other Purchased Services 4500 Supplies, Materials, and Media 4900 Other Expenses		4,500 - 27,926 217,261 4,426 13,219 3,794		4,500 867 27,926 217,261 4,426 13,675 3,794		4,500 - 30,509 212,168 4,572 14,636 3,794		(867) 2,583 (5,093) 146 961	(100) 9 (2) 3 7
274,480		315,849		296,754	Subtotal - Other		271,126		272,449		270,179		(2,270)	(1)
9,695		7,514			5100 Equipment					_				-
\$ 913,094	\$	968,444	\$	836,097	Location Totals	\$	1,019,670	\$	908,086	\$	939,267	\$	31,181	3



Susan B. English is a K-12 schoolm and is located in Seldovia, Alaska. The community is accessible only by air or water. Susan B. English's students participate in a comprehensive program which includes academic and vocational offerings, as well as music and athletics. Students consistently perform above average on standardized assessments. The climate of the school is characterized by strong parental and community support. The facility includes a large gymnasium, pool, baseball field and separate vocational building.

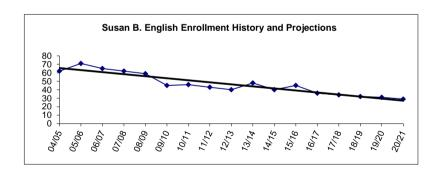
Date: 04/05/21

Fund: 100 General Fund - Expenditures Location: 03 Susan B. English

					Current	
2017-18	2018-19	2019-20		2020-21	2020-21	2021-22
Actual	Actual	Actual	Account Description	Budget	Budget	Budget
33.00	31.00	33.00	Enrollment in ADM (K-12)	36.00	45.00	50.00
FTE's Included I	n Current Bud	<u>get</u>				
0.20	0.25	0.20	Administrator	0.20	0.20	0.20
1.80	2.00	2.00	Teacher (Includes Quest)	2.50	3.00	3.00
0.20	0.20	0.20	Specialist*	0.20	0.20	0.20
0.40	0.10	0.20	Special Ed Teacher**	1.00	0.05	0.05
2.60	2.55	2.60	Certificated Subtotal	3.90	3.45	3.45
-	-	0.88	Special Ed Aide	0.88	0.88	0.88
0.88	-	-	Aide	-	-	-
0.07	0.08	-	Nurse***	-	-	-
1.51	1.51	1.51	Support	1.51	0.88	0.88
2.00	2.00	1.75	Custodian	1.75	1.75	1.75
4.46	3.59	4.14	Non-Certificated Subtotal	4.14	3.51	3.51
7.06	6.14	6.74	Total	8.04	6.96	6.96

<sup>\* &</sup>quot;Specialists" as defined in the Alaska DEED Chart of Accounts includes: Guidance Counselors, Librarians, Psychologists, Speech Therapists, Occupational Therapists, Physical Therapists and Hearing Specialists who are also certificated employees.

<sup>\*\*\*</sup> Support staffing formula for nurses does not always provide enough coverage to comply with legal requirements, so nurses are staffed at a higher level than the formula.

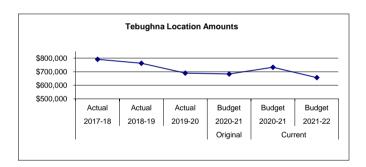


<sup>\*\* &</sup>quot;Special Ed Teachers" refers to all other certificated special ed teachers not listed as specialists.

Fund: 100 General Fund - Expenditures **Location: 01 Tebughna** 

Dat		

2017-18 Actual	2018-19 Actual	2019-20 Actual	Account Description	Original 2020-21 Budget	Current 2020-21 Budget	2021-22 Budget	Change	% Of Change
\$ 270,572 79,792	\$ 264,054 81,244	\$ 200,242 69,070	3100 Certificated Salaries 3200 Non-Certificated Salaries	\$ 215,208 85,850	\$ 264,715 86,717	\$ 185,112 87,532	\$ (79,603) 815	(30) 1
179,106	154,968	124,453	3500 Employee Benefits	172,991	169,726	167,657	(2,069)	(1)
529,470	500,266	393,765	Subtotal - Personnel Services	474,049	521,158	440,301	(80,857)	(16)
1,034	_	-	4100 Professional and Technical Services	_	_	_		
4,135	5,309	3,196	4200 Staff Travel	5,500	5,500	5,500	-	-
900	725	725	4250 Student Travel	-	725	-	(725)	(100)
32,998	112,213	104,919	4300 Utility Services	74,613	74,613	74,335	(278)	(0)
116,803	117,997	131,956	4350 Energy	114,733	114,733	121,023	6,290	5
82,197	2,059	1,596	4400 Other Purchased Services	2,469	2,469	2,521	52	2
15,332	10,454	45,822	4500 Supplies, Materials, and Media	6,373	8,023	6,861	(1,162)	(14)
8,413	6,031	7,125	4900 Other Expenses	5,815	5,815	5,815		-
261,812	254,788	295,339	Subtotal - Other	209,503	211,878	216,055	4,177	2
	7,403	806	5100 Equipment					-
\$ 791,282	\$ 762,457	\$ 689,910	Location Totals	\$ 683,552	\$ 733,036	\$ 656,356	\$ (76,680)	(10)



Tebughna is a K-12 School, and is located in Tyonek, Alaska which is on the west side of the Cook Inlet. It is 35 air miles from Anchorage and 31 air miles from Kenai. It is the only community in the Kenai Peninsula Borough that is not directly on the Peninsula. Tebughna students, with the help of the community are able to particiate in the Native Youth Olympics (NYO). This event is held yearly and embraces the rich native culture. Other activities include an Environmental Camp, Winter Survival Camp and a community garden.

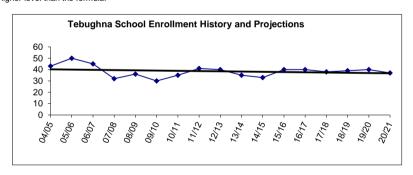
Fund: 100 General Fund - Expenditures Date: 04/05/21

Location: 01 Tebughna

2017 Act		2018-19 Actual 31.00	2019-20 Actual 21.00	Account Description Enrollment in ADM (K-12)	2020-21 Budget 21.00	Current 2020-21 Budget 24.00	2021-22 Budget 26.00
FTE's Inclu	ded In	Current Budge	<u>t</u>				
	0.50	0.50	0.20	Administrator	0.10	0.10	0.20
	2.50	2.50	2.00	Teacher (Includes Quest)	2.00	2.90	2.00
	0.05	-	-	Specialist *	-	-	-
	0.50	0.50	0.08	Special Ed Teacher**	0.08	0.10	0.05
	3.55	3.50	2.28	Certificated Subtotal	2.18	3.10	2.25
	_	_	-	Aide	_	_	_
	0.08	0.08	_	Nurse ***	-	-	-
	0.88	0.88	0.88	Support	0.88	0.88	0.88
	1.00	1.00	1.00	Custodian	1.00	1.00	1.00
	1.96	1.96	1.88	Non-Certificated Subtotal	1.88	1.88	1.88
	5.51	5.46	4.16	Total	4.06	4.98	4.13

<sup>\* &</sup>quot;Specialists" as defined in the Alaska DEED Chart of Accounts includes: Guidance Counselors, Librarians, Psychologists, Speech Therapists, Occupational Therapists, Physical Therapists and Hearing Specialists who are also certificated employees.

<sup>\*\*\*</sup> Support staffing formula for nurses does not always provide enough coverage to comply with legal requirements, so nurses are staffed at a higher level than the formula.

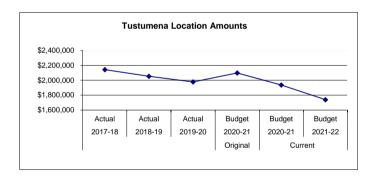


<sup>\*\* &</sup>quot;Special Ed Teachers" refers to all other certificated special ed teachers not listed as specialists.

Fund: 100 General Fund - Expenditures Location: 45 Tustumena Elementary

Doto	04/05/21

2017-18 Actual	2018-19 Actual	2019-20 Actual	Account Description	Original 2020-21 Budget	Current 2020-21 Budget	2021-22 Budget	Change	% Of Change
\$ 1,065,106 287,185 620,041	\$ 1,016,916 268,990 601,235	\$ 899,729 279,343 577,679	3100 Certificated Salaries 3200 Non-Certificated Salaries 3500 Employee Benefits	\$ 939,449 274,636 732,003	\$ 891,225 265,336 626,921	\$ 694,807 274,219 619,996	\$ (196,418) 8,883 (6,925)	(22) 3 (1)
1,972,332	1,887,141	1,756,751	Subtotal - Personnel Services	1,946,088	1,783,482	1,589,022	(194,460)	(11)
3,598 238 4,997 124,899 2,205 28,858 688	5,128 129,138 2,668 29,651 688	5,029 121,622 1,703 91,238 688	4100 Professional and Technical Services 4200 Staff Travel 4250 Student Travel 4300 Utility Services 4350 Energy 4400 Other Purchased Services 4500 Supplies, Materials, and Media 4900 Other Expenses	1,350 - 5,096 124,886 1,816 18,887 1,009	1,350 - 5,096 124,886 1,971 19,788 1,009	1,350 5,442 125,220 1,576 16,339 1,009	346 334 (395) (3,449)	- - 7 0 (20) (17)
165,483	167,273	220,344	Subtotal - Other	153,044	154,100	150,936	(3,164)	(2)
5,767	299	1,103	5100 Equipment					-
\$ 2,143,582	\$ 2,054,713	\$ 1,978,198	Location Totals	\$ 2,099,132	\$ 1,937,582	\$ 1,739,958	\$ (197,624)	(10)



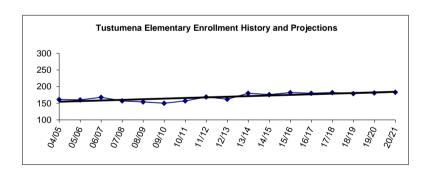
Tustumena Elementary School serves students in grades pre-school - 6, and is located in Kasilof, Alaska, was originally constructed in 1958 with the most recent renovations being completed in 1995. In addition to a rigorous core educational experience, this unique setting, 12 miles south of Soldotna, is ideal for enhances afterschool activities such as cross country skiing, cross country running, archers, Battle of the Books, forensics, and other clubs. Just on river drainage south of teh world famous Kenai River, this high achieving school and close-knit community are the best kept secrets in Alaska.

Fund: 100 General Fund - Expenditures Location: 45 Tustumena Elementary

	2017-18 Actual 188.00	2018-19 Actual 192.00	2019-20 Actual 160.00	Account Description Enrollment in ADM (K-6)	2020-21 Budget 150.00	Current 2020-21 Budget 112.00	2021-22 Budget 127.00			
<u>F1</u>	FTE's Included In Current Budget									
	0.70	0.70	0.70	Administrator	0.70	0.70	0.60			
	10.80	10.75	9.25	Teacher (Includes Quest)	9.00	9.00	6.00			
	0.40	0.40	0.40	Specialist*	0.40	0.40	0.40			
	2.00	2.00	1.92	Special Ed Teacher**	1.92	2.00	2.00			
	13.90	13.85	12.27	Certificated Subtotal	12.02	12.10	9.00			
	3.52	3.52	3.52	Special Ed Aide	3.52	3.52	3.52			
	0.38	0.38	0.38	Aide	0.38	0.38	0.38			
	0.35	0.35	0.35	Nurse***	0.35	0.35	0.35			
	1.00	1.00	1.00	Support	1.00	1.00	1.00			
	2.00	2.00	2.00	Custodian	1.50	1.50	1.50			
•	7.25	7.25	7.25	Non-Certificated Subtotal	6.75	6.75	6.75			
	21.15	21.10	19.52	Total	18.77	18.85	15.75			

<sup>\* &</sup>quot;Specialists" as defined in the Alaska DEED Chart of Accounts includes: Guidance Counselors, Librarians, Psychologists, Speech Therapists, Occupational Therapists, Physical Therapists and Hearing Specialists who are also certificated employees.

<sup>\*\*\*</sup> Support staffing formula for nurses does not always provide enough coverage to comply with legal requirements, so nurses are staffed at a higher level than the formula.

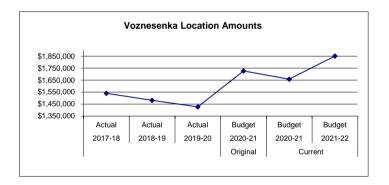


<sup>\*\* &</sup>quot;Special Ed Teachers" refers to all other certificated special ed teachers not listed as specialists.

Fund: 100 General Fund - Expenditures Location: 53 Voznesenka Elementary / High

Date:	

2017-18 Actual	2018-19 Actual	2019-20 Actual	Account Description	Original 2020-21 Budget	Current 2020-21 Budget	2021-22 Budget	Change	% Of Change
\$ 711,469 233,795	\$ 643,176 240,260	\$ 583,808 221,306	3100 Certificated Salaries 3200 Non-Certificated Salaries	\$ 732,960 246,529	\$ 774,169 220,607	\$ 824,891 235,873	\$ 50,722 15,266	7
462,853	439,233	451,714	3500 Employee Benefits	613,060	529,635	655,631	125,996	24
1,408,117	1,322,669	1,256,828	Subtotal - Personnel Services	1,592,549	1,524,411	1,716,395	191,984	13
715	961	679	4200 Staff Travel	1,800	1,800	1,800	-	-
1,238	998	-	4250 Student Travel	-	-	-	-	-
9,646	8,469	9,497	4300 Utility Services	8,061	8,061	8,639	578	7
24,361	22,959	27,106	4350 Energy	23,546	23,546	24,475	929	4
79,457	83,241	84,215	4400 Other Purchased Services	85,030	85,030	85,030	-	-
15,758	17,429	47,353	4500 Supplies, Materials, and Media	14,202	14,691	14,037	(654)	(4)
1,099	778	1,456	4900 Other Expenses	1,422	1,422	1,422		-
132,274	134,835	170,306	Subtotal - Other	134,061	134,550	135,403	853	1
	23,577	290	5100 Equipment					#DIV/0!
\$ 1,540,391	\$ 1,481,081	\$ 1,427,424	Location Totals	\$ 1,726,610	\$ 1,658,961	\$ 1,851,798	\$ 192,837	12



Voznesenka School is a K-12, and is located in the Village of Voznesenka just outside of Homer, Alaska. Students opportunities include a competitive Battle of the Books program as well as a construction and home economics class. All students have a Russian background, which is their primary language. Off-campus shop classes are made available to our students at Homer High and we are part of a co-op with Homer's hockey team. Our on-site activities include football, wrestling, and soccer.

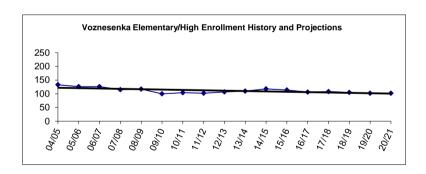
Fund: 100 General Fund - Expenditures

Location: 53 Voznesenka Elementary / High

-	2017-18 Actual 107.00	2018-19 Actual 111.00	2019-20 Actual 120.00	Account Description Enrollment in ADM (K-12)	2020-21 Budget 121.00	Current 2020-21 Budget 117.00	2021-22 Budget 121.00			
<u>F1</u>	FTE's Included In Current Budget									
	0.50	0.70	0.70	Administrator	0.80	0.70	0.80			
	7.00	6.00	6.50	Teacher (Includes Quest)	8.50	8.13	9.00			
	0.37	0.17	0.17	Specialist*	0.17	0.20	0.20			
	1.00	1.00	1.00	Special Ed Teacher**	1.00	1.00	1.00			
-	8.87	7.87	8.37	Certificated Subtotal	10.47	10.03	11.00			
	0.88	0.88	0.88	Special Ed Aide	0.88	0.88	0.88			
	2.25	2.25	2.25	Aide	2.25	2.25	2.25			
	0.20	0.20	-	Nurse***	-	-	-			
	1.00	1.00	1.00	Support	1.00	1.00	1.00			
	0.75	1.38	1.38	Custodian	1.63	1.63	1.63			
-	5.08	5.71	5.51	Non-Certificated Subtotal	5.76	5.76	5.76			
:=	13.95	13.58	13.88	Total	16.23	15.79	16.76			

<sup>\* &</sup>quot;Specialists" as defined in the Alaska DEED Chart of Accounts includes: Guidance Counselors, Librarians, Psychologists, Speech Therapists, Occupational Therapists, Physical Therapists and Hearing Specialists who are also certificated employees.

<sup>\*\*\*</sup> Support staffing formula for nurses does not always provide enough coverage to comply with legal requirements, so nurses are staffed at a higher level than the formula.

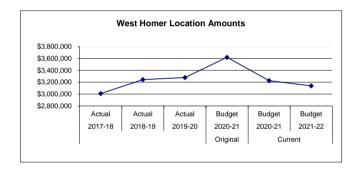


<sup>\*\* &</sup>quot;Special Ed Teachers" refers to all other certificated special ed teachers not listed as specialists.

Fund: 100 General Fund - Expenditures Location: 50 West Homer Elementary

Date:	04/	05	12'

Original           2017-18         2018-19         2019-20         2020-21           Actual         Actual         Account Description         Budget	Current 2020-21 2021-22 Budget Budget	Change	% Of Change
\$ 1,341,041 \$ 1,517,703 \$ 1,485,218 3100 Certificated Salaries \$ 1,561,685 \$ 476,182 474,870 508,592 3200 Non-Certificated Salaries 549,792 986,337 1,016,477 1,029,675 3500 Employee Benefits 1,308,453	5 1,424,344 \$ 1,266,636 512,998 527,658 1,086,306 1,149,844	\$ (157,708) 14,660 63,538	(11) 3 6
2,803,560 3,009,050 3,023,485 Subtotal - Personnel Services 3,419,930	3,023,648 2,944,138	(79,510)	(3)
- 18,629 - 4100 Professional and Technical Services - 1,187 1,420 748 4200 Staff Travel 1,350 - 4250 Student Travel -	1,350 1,350	-	- -
9,250 11,946 11,235 4300 Utility Services 10,090 155,634 159,219 149,372 4350 Energy 156,999	10,090 10,740 156,999 154,742 2,703 2,338	650 (2,257)	6 (1)
3,912     3,607     3,011     4400 Other Purchased Services     2,703       32,964     38,530     89,632     4500 Supplies, Materials, and Media     27,979       1,439     998     718     4900 Other Expenses     750	2,703 2,338 30,039 24,114 750 750	(365) (5,925)	(14) (20) -
204,386 234,349 254,716 Subtotal - Other 199,871	201,931 194,034	(7,897)	(4)
		\$ (87,407)	(3)



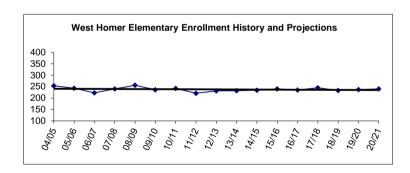
West Homer Elementary School is located in Homer, Alaska, located on the north shore of Kachemak Bay on the southwestern Kenai Peninsula, at the southernmost point of the Sterling Highway. Our campus was constructed in 1997 and currently serves students in grades 3-6. In 2012, West Homer Elementary was one of 314 schools nationwide to be identified as a Blue Ribbon School of Academic Excellence. We offer students a robust academic experience that is complemented with a rich music program and a comprehensive physical education curriculum. West Homer Elementary utilizes our unique outdoor setting and diverse community to enhance the learning experiences we offer students.

Fund: 100 General Fund - Expenditures Location: 50 West Homer Elementary

2017-18 Actual 256.00	2018-19 Actual 246.00	2019-20 Actual 238.00	Account Description Enrollment in ADM (3-6)	2020-21 Budget 235.00	Current 2020-21 Budget 170.00	2021-22 Budget 200.00			
FTE's Included In Current Budget									
1.00	1.00	1.00	Administrator	1.00	1.00	1.00			
13.00	14.00	13.00	Teacher (Includes Quest)	13.50	14.50	9.50			
1.65	1.95	1.78	Specialist*	1.78	1.73	2.73			
3.00	4.00	5.00	Special Ed Teacher**	5.00	4.00	4.00			
18.65	20.95	20.78	Certificated Subtotal	21.28	21.23	17.23			
7.04	7.04	8.27	Special Ed Aide	8.27	8.27	8.27			
0.44	0.44	0.44	Aide	0.44	0.44	0.44			
0.67	0.67	0.67	Nurse***	0.67	0.67	0.67			
1.00	1.00	1.00	Support	1.00	1.00	1.00			
3.00	2.50	2.50	Custodian	2.50	2.50	2.50			
12.15	11.65	12.88	Non-Certificated Subtotal	12.88	12.88	12.88			
30.80	32.60	33.66	Total	34.16	34.11	30.11			

<sup>\* &</sup>quot;Specialists" as defined in the Alaska DEED Chart of Accounts includes: Guidance Counselors, Librarians, Psychologists, Speech Therapists, Occupational Therapists, Physical Therapists and Hearing Specialists who are also certificated employees.


<sup>\*\*\*</sup> Support staffing formula for nurses does not always provide enough coverage to comply with legal requirements, so nurses are staffed at a higher level than the formula.



<sup>\*\* &</sup>quot;Special Ed Teachers" refers to all other certificated special ed teachers not listed as specialists.

Fund: 100 General Fund - Expenditures Location: 42 William H. Seward Elementary

2017-18 Actual	2018-19 Actual	2019-20 Actual	Account Description	Original 2020-21 Budget	Current 2020-21 Budget	2021-22 Budget	Change	% Of Change
\$ 1,419,215 352,252 865,731	\$ 1,418,549 352,239 834,743	\$ 1,408,152 346,481 778,938	3100 Certificated Salaries 3200 Non-Certificated Salaries 3500 Employee Benefits	\$ 1,524,179 339,982 1,066,067	\$ 1,484,886 264,126 846,254	\$ 1,315,987 297,913 933,120	\$ (168,899) 33,787 86,866	(11) 13 10
2,637,198	2,605,531	2,533,571	Subtotal - Personnel Services	2,930,228	2,595,266	2,547,020	(48,246)	(2)
57,800 1,373 - 23,817 124,142 2,492 52,573 989	75,800 1,881 - 27,071 150,666 2,831 52,600 380	2,203 30 26,957 122,083 2,559 135,757 1,306	4100 Professional and Technical Services 4200 Staff Travel 4250 Student Travel 4300 Utility Services 4350 Energy 4400 Other Purchased Services 4500 Supplies, Materials, and Media 4900 Other Expenses	1,850 - 32,000 130,844 2,829 28,565 1,165	1,850 32,000 130,844 2,829 31,826 1,165	1,850 32,074 129,225 2,192 23,133 1,165	74 (1,619) (637) (8,693)	0 (1) (23) (27)
263,186	311,229	290,895	Subtotal - Other	197,253	200,514	189,639	(10,875)	(5)
2,537	1,352	647	5100 Equipment					-
\$ 2,902,921	\$ 2,918,112	\$ 2,825,113	Location Totals	\$ 3,127,481	\$ 2,795,780	\$ 2,736,659	\$ (59,121)	(2)



William H. Seward Elementary School serves grades pre-school - 5, and is located in Seward, Alaska, was chosen as a Blue Ribbon School in 2008. In addition to academic services, we offer intramural sports, student council, and other special after school activities. Seward is situated on Resurrection Bay on the southeast coast of the Kenai Peninsula.

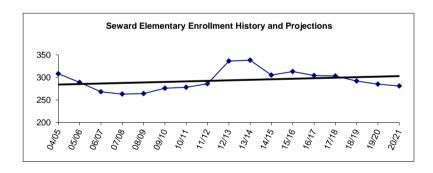
Fund: 100 General Fund - Expenditures

Location: 42 William H. Seward Elementary

	017-18 Actual 307.00	2018-19 Actual 304.00	2019-20 Actual 289.00	Account Description Enrollment in ADM (PS-5)	2020-21 Budget 247.00	Current 2020-21 Budget 211.00	2021-22 Budget 186.00
FTE's	Included I	n Current Bud	<u>get</u>				
	1.00	1.00	1.00	Administrator	1.00	1.00	1.00
	14.52	14.62	14.75	Teacher (Includes Quest)	14.25	13.75	9.75
	1.36	2.33	0.70	Specialist*	0.70	2.00	3.00
	4.00	3.80	4.00	Special Ed Teacher**	4.00	4.00	4.00
	20.88	21.75	20.45	Certificated Subtotal	19.95	20.75	17.75
	4.40	4.28	3.44	Special Ed Aide	3.43	2.52	2.52
	0.38	0.44	0.37	Aide	0.38	0.38	0.38
	0.88	-	0.88	Nurse***	0.88	0.88	0.88
	1.50	1.50	1.50	Support	1.00	1.00	1.00
	2.50	2.50	2.50	Custodian	2.00	2.00	2.00
	9.66	8.72	8.69	Non-Certificated Subtotal	7.69	6.78	6.78
_	30.54	30.47	29.14	Total	27.64	27.53	24.53

<sup>\* &</sup>quot;Specialists" as defined in the Alaska DEED Chart of Accounts includes: Guidance Counselors, Librarians, Psychologists, Speech Therapists, Occupational Therapists, Physical Therapists and Hearing Specialists who are also certificated employees.

<sup>\*\*\*</sup> Support staffing formula for nurses does not always provide enough coverage to comply with legal requirements, so nurses are staffed at a higher level than the formula.



<sup>\*\* &</sup>quot;Special Ed Teachers" refers to all other certificated special ed teachers not listed as specialists.

Fund: 100 General Fund - Expenditures Location: 70 Board of Education

Date: 04/05/21

	2017-18 Actual	2018-19 Actual	2019-20 Actual	Account Description	Original 2020-21 Budget	Current 2020-21 Budget	2021-22 Budget	Change	% Of Change
\$	420	\$ -	\$ 77,273	3100 Certificated Salaries	\$ -	\$ -	\$ -	\$ -	-
	42,080	76,666	23,136	3200 Non-Certificated Salaries	74,761	69,601	70,643	1,042	1
	123,854	124,499	121,841	3500 Employee Benefits	116,352	60,694	119,048	58,354	96
	166,354	201,165	222,250	Subtotal - Personnel Services	191,113	130,295	189,691	59,396	
	71,031	138,374	175,181	4100 Professional and Technical Services	100,000	100,000	100,000	-	-
	49,031	37,303	24,070	4200 Staff Travel	38,595	34,595	38,595	4,000	12
	-	107	-	4300 Utility Services	200	200	200	-	-
	21,537	14,864	17,019	4400 Other Purchased Services	18,800	18,800	18,800	-	-
	4,628	11,497	8,525	4500 Supplies, Materials, and Media	5,595	9,595	5,595	(4,000)	(42)
	33,600	-	-	4800 Tuition and Stipends	-	-	-	-	-
	28,322	28,702	28,934	4900 Other Expenses	28,900	28,900	28,900		-
	208,149	230,847	253,729	Subtotal - Other	192,090	192,090	192,090		-
_	21,607			5100 Equipment					-
\$	396,110	\$ 432,012	\$ 475,979	Location Totals	\$ 383,203	\$ 322,385	\$ 381,781	\$ 59,396	18

Function: Operate within parameters of Alaska Statute to: 1. Approve Budget; 2. Hire Superintendent; 3. Create and update board policy.

Fund: 100 General Fund - Expenditures

Location: 70 Board of Education

2017-18 Actual	2018-19 Actual	2019-20 Actual	Account Description	2020-21 Budget	Current 2020-21 Budget	2021-22 Budget
FTE's Included I	n Current Bud	lget				
-	-	-	Specialist* Special Ed Teacher**	-	-	-
<del></del>		<u>-</u> _	Special Ed Teacher		<del></del> -	
			Certificated Subtotal			-
-	-	-	Nurse ***	-	-	-
0.50	0.50	0.50	Support	0.50	0.50	0.50
0.50	0.50	0.50	Non-Certificated Subtotal	0.50	0.50	0.50
0.50	0.50	0.50	Total	0.50	0.50	0.50

<sup>\* &</sup>quot;Specialists" as defined in the Alaska DEED Chart of Accounts includes: Guidance Counselors, Librarians, Psychologists, Speech Therapists, Occupational Therapists, Physical Therapists and Hearing Specialists who are also certificated employees.

<sup>\*\* &</sup>quot;Special Ed Teachers" refers to all other certificated special ed teachers not listed as specialists.

<sup>\*\*\*</sup> Support staffing formula for nurses does not always provide enough coverage to comply with legal requirements, so nurses are staffed at a higher level than the formula.

Fund: 100 General Fund - Expenditures

Location: 71 Office of Superintendent

Date: 04/05/21

2017-18 Actual	2018-19 Actual	2019-20 Actual	Account Description	Original 2020-21 Budget	Current 2020-21 Budget	2021-22 Budget	Change	% Of Change
\$ 160,391 136,407 113,571	\$ 202,289 115,863 118,383	\$ 194,163 67,027 81,681	3100 Certificated Salaries 3200 Non-Certificated Salaries 3500 Employee Benefits	\$ 196,790 43,161 79,417	\$ 196,790 38,001 77,554	\$ 196,790 39,043 79,868	\$ - 1,042 2,314	3 3
410,369	436,535	342,871	Subtotal - Personnel Services	319,368	312,345	315,701	3,356	1
26,359 16,248 6,101 10,842 5,241	13,973 14,718 6,145 13,356 4,504	8,635 12,473 4,276 12,928 4,600	4100 Professional and Technical Services 4200 Staff Travel 4300 Utility Services 4400 Other Purchased Services 4500 Supplies, Materials, and Media 4900 Other Expenses	15,000 19,575 15,750 6,050 15,800 4,000	15,000 19,575 15,750 6,050 15,800 4,000	15,000 19,575 15,750 6,050 15,800 4,000	- - - - -	- - - -
64,791	52,696	42,912	Subtotal - Other	76,175	76,175	76,175		-
4,478	3,013	600	5100 Equipment					#DIV/0!
\$ 479,638	\$ 492,244	\$ 386,383	Location Totals	\$ 395,543	\$ 388,520	\$ 391,876	\$ 3,356	1

**Function:** Supervise the selection, appointment, coaching and evaluation of all employees; Administer all aspects of the District in accordance with statute and Board policy; Recommend policies and procedures to the School Board, implement School Board and District goals, guide instruction and learning, and coordinate services for high student achievement.

Fund: 100 General Fund - Expenditures Location: 71 Office of Superintendent

2017-18 Actual	2018-19 Actual	2019-20 Actual	Account Description	2020-21 Budget	Current 2020-21 Budget	2021-22 Budget
FTE's Included I	n Current Bud	<u>get</u>				
1.00	1.00	1.00	Superintendent	1.00	1.00	1.00
-	-	-	Specialist*	-	-	-
		_	Special Ed Teacher**	<u> </u>	-	
1.00	1.00	1.00	Certificated Subtotal	1.00	1.00	1.00
-	-	-	Nurse ***	-	-	-
1.50	1.50	0.50	Support	0.50	0.50	0.50
1.50	1.50	0.50	Non-Certificated Subtotal	0.50	0.50	0.50
2.50	2.50	1.50	Total	1.50	1.50	1.50

<sup>\* &</sup>quot;Specialists" as defined in the Alaska DEED Chart of Accounts includes: Guidance Counselors, Librarians, Psychologists, Speech Therapists, Occupational Therapists, Physical Therapists and Hearing Specialists who are also certificated employees.

<sup>\*\* &</sup>quot;Special Ed Teachers" refers to all other certificated special ed teachers not listed as specialists.

<sup>\*\*\*</sup> Support staffing formula for nurses does not always provide enough coverage to comply with legal requirements, so nurses are staffed at a higher level than the formula.

Fund: 100 General Fund - Expenditures
Location: 72 Assistant Superintendent Instructional Support

Date: 04/05/21

2017-18 Actual	2018-19 Actual	2019-20 Actual	Account Description	Original 2020-21 Budget	Current 2020-21 Budget	2021-22 Budget	Change	% Of Change
\$ - 230,339	\$ 7,457 239,356	\$ 74 254,724	3100 Certificated Salaries 3200 Non-Certificated Salaries	\$ 3,500 235,729	\$ 3,500 231,428	\$ - -	\$ (3,500) (231,428)	(100) (100)
108,705	113,427	126,336	3500 Employee Benefits	124,239	122,528		(122,528)	(100)
339,044	360,240	381,134	Subtotal - Personnel Services	363,468	357,456		(357,456)	(100)
-	-	31,000	4100 Professional and Technical Services	_	-	-	-	-
7,458	12,242	4,593	4200 Staff Travel	8,370	8,370	-	(8,370)	(100)
5,281	4,906	3,813	4300 Utility Services	11,630	5,050	-	(5,050)	(100)
9,995	9,994	10,182	4350 Energy	3,410	9,990	-	-	-
240,018	257,273	263,787	4400 Other Purchased Services	262,550	262,550	-	(262,550)	(100)
867,505	867,505	1,010,866	4450 Insurance Premiums	1,010,866	1,010,866	-	(1,010,866)	(100)
54,582	33,383	31,785	4500 Supplies, Materials, and Media	16,900	16,900	-	(16,900)	(100)
3,089	355	230	4900 Other Expenses	4,237	4,237		(4,237)	(100)
1,187,928	1,185,658	1,356,256	Subtotal - Other	1,317,963	1,317,963		(1,307,973)	(99)
	1,469	1,335	5100 Equipment					#DIV/0!
\$ 1,526,972	\$ 1,547,367	\$ 1,738,725	Location Totals	\$ 1,681,431	\$ 1,675,419	\$ -	\$ (1,675,419)	(100)

Function: The responsibility of the Assistant Superintendent of Instructional Support is to manage instructional support operations of the school district. This includes finance, information systems, human resources, facility planning, custodial care, transportation, food services, warehouse, purchasing, risk management and community theater. In addition, the Assistant Superintendent of Instructional Support serves as a member of the District's Instructional Leadership Team, provides leadership on instructional support issues, and supervises assigned student matters.

Fund: 100 General Fund - Expenditures Location: 72 Assistant Superintendent Instructional Support

2017-18 Actual	2018-19 Actual	2019-20 Actual	Account Description	2020-21 Budget	Current 2020-21 Budget	2021-22 Budget
FTE's Included	d In Current Bud	dget				
	- - -	- - -	Assistant Superintendent Specialist* Special Ed Teacher**	- - -	- - -	- - -
		-	Certificated Subtotal		-	
1.00 - 1.00	1.00 - 1.00	1.00 - 1.00	Assistant Superintendent Nurse *** Support	1.00 - 1.00	1.00 - 1.00	- - 1.00
2.00	2.00	2.00	Non-Certified Subtotal	2.00	2.00	1.00
2.00	2.00	2.00	Total	2.00	2.00	1.00

<sup>\* &</sup>quot;Specialists" as defined in the Alaska DEED Chart of Accounts includes: Guidance Counselors, Librarians, Psychologists, Speech Therapists, Occupational Therapists, Physical Therapists and Hearing Specialists who are also certificated employees.

<sup>\*\* &</sup>quot;Special Ed Teachers" refers to all other certificated special ed teachers not listed as specialists.

<sup>\*\*\*</sup> Support staffing formula for nurses does not always provide enough coverage to comply with legal requirements, so nurses are staffed at a higher level than the formula.

Fund: 100 General Fund - Expenditures

Location: 73 Assistant Superintendent Instruction

Date: 04/05/21

2017-18 Actual	2018-19 Actual	2019-20 Actual	Account Description	Original 2020-21 Budget	Current 2020-21 Budget	2021-22 Budget	Change	% Of Change
\$ 186,110 66,050 85,653	\$ 197,021 74,545 88,440	\$ 19,826 76,064 46,550	3100 Certificated Salaries 3200 Non-Certificated Salaries 3500 Employee Benefits	\$ 172,251 66,534 96,485	\$ 185,649 69,015 99,111	\$ 168,608 70,701 100,858	\$ (17,041) 1,686 1,747	(9) 2 2
337,813	360,006	142,440	Subtotal - Personnel Services	335,270	353,775	340,167	(13,608)	(4)
12,734 3,669 49,882 2,682 94,370	54,066 18,864 3,308 6,470 6,494 103,319	44,000 2,013 2,334 5,102 1,405 40,823	4100 Professional and Technical Services 4200 Staff Travel 4300 Utility Services 4400 Other Purchased Services 4500 Supplies, Materials, and Media 4900 Other Expenses	47,000 9,000 2,750 4,550 3,500	47,000 9,000 2,750 4,550 3,200 131,530	18,000 2,750 19,550 8,000 132,157	(47,000) 9,000 - 15,000 4,800 627	(100) 100 - 330 150 0
163,337	192,521	95,677	Subtotal - Other	198,030	198,030	180,457	(17,573)	(9)
		949	5100 Equipment					-
\$ 501,150	\$ 552,527	\$ 239,066	Location Totals	\$ 533,300	\$ 551,805	\$ 520,624	\$ (31,181)	(6)

Function: The Instruction Department provides student centered curriculum and instructional model; develop, lead and directs daily operations of the instructional programs for the District; supervises district-wide staff professional development; monitors and reports student learning; supervises student discipline and attendance.

Fund: 100 General Fund - Expenditures

Location: 73 Assistant Superintendent Instruction

2017-18 Actual	2018-19 Actual	2019-20 Actual	Account Description	2020-21 Budget	Current 2020-21 Budget	2021-22 Budget
FTE's Included I	In Current Bud	<u>lget</u>				
1.00	1.00	- - -	Assistant Superintendent Teacher (Includes Quest) Special Ed Teacher** Certificated Subtotal	1.00	1.00	1.00
1.00	1.00	1.00	Nurse *** Support Non-Certificated Subtotal	1.00	1.00	1.00
2.00	2.00	1.00	Total	2.00	2.00	2.00

<sup>\* &</sup>quot;Specialists" as defined in the Alaska DEED Chart of Accounts includes: Guidance Counselors, Librarians, Psychologists, Speech Therapists, Occupational Therapists, Physical Therapists and Hearing Specialists who are also certificated employees.

<sup>\*\* &</sup>quot;Special Ed Teachers" refers to all other certificated special ed teachers not listed as specialists.

<sup>\*\*\*</sup> Support staffing formula for nurses does not always provide enough coverage to comply with legal requirements, so nurses are staffed at a higher level than the formula.

Fund: 100 General Fund - Expenditures Location: 74 Fiscal Services

Date: 04/05/21

2017-18 Actual	2018-19 Actual	2019-20 Actual	Account Description	Original 2020-21 Budget	Current 2020-21 Budget	2021-22 Budget	Change	% Of Change
\$ -	\$ 11,612	\$ 58	3100 Certificated Salaries	\$ -	\$ -	\$ -	\$ -	-
582,926	569,626	624,651	3200 Non-Certificated Salaries	616,859	568,610	713,609	144,999	26
332,200	335,006	374,624	3500 Employee Benefits	398,801	355,973	464,622	108,649	31
915,126	916,244	999,333	Subtotal - Personnel Services	1,015,660	924,583	1,178,231	253,648	27
63,743	88,527	113,290	4100 Professional and Technical Services	95,790	97,132	97,132		-
17,059	18,542	9,517	4200 Staff Travel	16,000	6,000	17,170		-
13,280	12,228	11,773	4300 Utility Services	14,000	14,000	14,000		-
10,529	7,106	6,715	4400 Other Purchased Services	10,050	10,050	10,050		-
8,048	9,054	8,645	4500 Supplies, Materials, and Media	7,733	7,733	8,233		-
5,525	4,340	5,755	4900 Other Expenses	5,500	5,500	5,500		-
(168,291)	(173,937)	(168,130)	4950 Indirect Costs	(200,000)	(200,000)	(200,000)		-
(50,107)	(34,140)	(12,435)	Subtotal - Other	(50,927)	(59,585)	(47,915)		-
799		150	5100 Equipment					-
\$ 865,818	\$ 882,104	\$ 987,048	Location Totals	\$ 964,733	\$ 864,998	\$ 1,130,316	\$ 253,648	29

Function: To provide excellent support to the classroom by supporting all departments and locations; budget development and reporting; annual financial audit and reporting; enrollment as it pertains to state funding; management of district finances.

Fund: 100 General Fund - Expenditures Date: 04/05/21 Location: 74 Fiscal Services

2017-18 Actual	2018-19 Actual	2019-20 Actual	Account Description	2020-21 Budget	Current 2020-21 Budget	2021-22 Budget
		<del>.go.</del>				
-	-	-	Specialist*	-	-	-
	-		Special Ed Teacher**			-
	-		Certificated Subtotal		<u> </u>	-
1.00	1.00	1.00	Director Nurse ***	1.00	1.00	1.00
7.00	7.00	7.00	Support	7.00	7.00	7.00
8.00	8.00	8.00	Non-Certificated Subtotal	8.00	8.00	8.00
8.00	8.00	8.00	Total	8.00	8.00	8.00

<sup>\* &</sup>quot;Specialists" as defined in the Alaska DEED Chart of Accounts includes: Guidance Counselors, Librarians, Psychologists, Speech Therapists, Occupational Therapists, Physical Therapists and Hearing Specialists who are also certificated employees.

<sup>\*\* &</sup>quot;Special Ed Teachers" refers to all other certificated special ed teachers not listed as specialists.

<sup>\*\*\*</sup> Support staffing formula for nurses does not always provide enough coverage to comply with legal requirements, so nurses are staffed at a higher level than the formula.

Fund: 100 General Fund - Expenditures Location 75: Planning and Operations

Date: 04/05/21

2017-18 Actual	2018-19 Actual	2019-20 Actual Account Description		Original 2020-21 Budget	Current 2020-21 Budget	2021-22 Budget	Change	% Of Change
\$	- \$ 1,806	\$ 9	3100 Certificated Salaries	\$ -	\$ -	\$ -	\$ -	-
114,421	149,142	148,963	3200 Non-Certificated Salaries	145,760	157,445	164,980	7,535	5
57,837	87,446	88,950	3500 Employee Benefits	91,411	100,366	106,130	5,764	6
172,258	238,394	237,922	Subtotal - Personnel Services	237,171	257,811	271,110	13,299	5
2,735	2,875	2,015	4100 Professional and Technical Services	3,500	3,500	3,500	-	-
9,947	12,513	10,373	4200 Staff Travel	12,940	12,940	12,940	-	-
775	336	1,070	4300 Utility Services	300	300	10,340	10,040	3,347
110	130	6,400	4400 Other Purchased Services	1,600	1,600	241,600	240,000	15,000
14,185	8,546	25,830	4500 Supplies, Materials, and Media	19,300	21,878	30,300	8,422	38
431	995	1,550	4900 Other Expenses	3,000	3,000	3,000		-
28,183	25,395	47,238	Subtotal - Other	40,640	43,218	301,680	258,462	598
2,970	1,250	716	5100 Equipment	2,000	2,487	2,000	(487)	(20)
\$ 203,411	\$ 265,039	\$ 285,876	Location Totals	\$ 279,811	\$ 303,516	\$ 574,790	\$ 271,274	89

**Function:** Planning and operations oversees the buildings and is the liaison between the borough maintenance department and the schools. Responsible for Capital Improvement Grant/Debt Reimbursement applications and state six-year plan.

Fund: 100 General Fund - Expenditures Location 75: Planning and Operations

2017-18 Actual	2018-19 Actual	2019-20 Actual	Account Description	2020-21 Budget	Current 2020-21 Budget	2021-22 Budget
FTE's Included	In Current Bud	dget				
-	-	-	Director	-	-	-
-	-	-	Specialist*	-	-	-
			Special Ed Teacher**			
	-		Certificated Subtotal		-	
1.00	1.00	1.00	Director Nurse ***	1.00	1.00	1.00
0.50	0.75	0.75	Support	0.75	1.00	1.00
0.03	0.03	0.03	Custodian	0.03	0.03	0.03
1.53	1.78	1.78	Non-Certificated Subtotal	1.78	2.03	2.03
1.53	1.78	1.78	Total	1.78	2.03	2.03

<sup>\* &</sup>quot;Specialists" as defined in the Alaska DEED Chart of Accounts includes: Guidance Counselors, Librarians, Psychologists, Speech Therapists, Occupational Therapists, Physical Therapists and Hearing Specialists who are also certificated employees.

<sup>\*\* &</sup>quot;Special Ed Teachers" refers to all other certificated special ed teachers not listed as specialists.

<sup>\*\*\*</sup> Support staffing formula for nurses does not always provide enough coverage to comply with legal requirements, so nurses are staffed at a higher level than the formula.

Fund: 100 General Fund - Expenditures Location: 76 Purchasing/Warehouse

Date: 04/05/21

2017-18 Actual	2018-19 Actual	2019-20 Actual			Original Current 2020-21 2020-21 Budget Budget		2021-22 Budget	Change	% Of Change
\$ 482,293 326,925	\$ 424,458 275,010	\$ 443,385 300,688	3200 Non-Certificated Salaries 3500 Employee Benefits		1,734 5,414	\$ 457,747 322,102	\$ 469,878 356,656	\$ 12,131 34,554	3 11
320,923	275,010	300,088	3300 Employee Beliefits		5,414	322,102	330,030	34,554	- ''
809,218	699,468	744,073	Subtotal - Personnel Services	811	1,148	779,849	826,534	46,685	6
4,161	3,925	2,480	4200 Staff Travel	5	5,922	5,922	5,922	_	_
7,166	7,431	8,104	4300 Utility Services		7,750	7,750	8,110	360	5
94,473	98,634	104,563	4350 Energy	96	6,280	96,280	99,224	2,944	3
13,704	17,522	4,682	4400 Other Purchased Services	12	2,050	12,050	12,050	-	-
68,716	25,525	127,056	4500 Supplies, Materials, and Media	47	7,950	47,350	47,950	600	1
1,524	1,208	1,545	4900 Other Expenses	1	1,100	1,700	1,100	(600)	(35)
(169,236)	(174,913)	(169,074)	4950 Indirect Costs	(200	0,000)	(200,000)	(200,000)		-
20,508	(20,668)	79,356	Subtotal - Other	(28	3,948)	(28,948)	(25,644)	3,304	(11)
6,619	64,895		5100 Equipment	4	1,000	4,000	4,000		-
\$ 836,345	\$ 743,695	\$ 823,429	Location Totals	\$ 786	6,200	\$ 754,901	\$ 804,890	\$ 49,989	7

Function: The mission of the Purchasing department is to cost-effectively provide quality goods and services to the students and staff of the Kenai Peninsula Borough School District. Our goal is to maintain the highest standards of ethics and professionalism and to preserve the best interests of the District as we provide genuine value and timely service. The KPBSD Warehouse staff works to receive and deliver products to schools and departments in support of the business of the school district. Warehouse staff maintain a catalog of items purchased in bulk and available for use.

Fund: 100 General Fund - Expenditures Location: 76 Purchasing/Warehouse

	2017-18 Actual	2018-19 Actual	2018-19 Actual	Account Description	2020-21 Budget	Current 2020-21 Budget	2021-22 Budget
FTE's	Included	In Current Buc	lget				
	-	<u>-</u>	<u>-</u>	Specialist* Special Ed Teacher**	<u> </u>	<u>-</u>	- -
				Certificated Subtotal			
	-	-	-	Nurse ***	-	-	-
	8.75	7.75	7.75	Support Custodian	7.75	7.75	7.75
	8.75	7.75	7.75	Non-Certificated Subtotal	7.75	7.75	7.75
	8.75	7.75	7.75	Total	7.75	7.75	7.75

<sup>\* &</sup>quot;Specialists" as defined in the Alaska DEED Chart of Accounts includes: Guidance Counselors, Librarians, Psychologists, Speech Therapists, Occupational Therapists, Physical Therapists and Hearing Specialists who are also certificated employees.

<sup>\*\* &</sup>quot;Special Ed Teachers" refers to all other certificated special ed teachers not listed as specialists.

<sup>\*\*\*</sup> Support staffing formula for nurses does not always provide enough coverage to comply with legal requirements, so nurses are staffed at a higher level than the formula.

Fund: 100 General Fund - Expenditures Location: 77 Human Resources

Date: 04/05/21

	017-18 Actual	2018-19 Actual	2019-20 Actual	Account Description	Original Current 2020-21 2020-21 Budget Budget		2021-22 Budget	Change	% Of Change	
\$	136,752 341,842	\$ 139,949 354,143	\$ 133,251 432,010	3100 Certificated Salaries 3200 Non-Certificated Salaries	\$ 133,322 599,494	\$ 135,278 622,990	\$ 136,323 633,306	\$ 1,045 10,316	1 2	
	238,436	250,270	280,713	3500 Employee Benefits	345,828	336,328	377,474	41,146	12	
	717,030	744,362	845,974	Subtotal - Personnel Services	1,078,644	1,094,596	1,147,103	52,507	5	
	189,193	187,743	211,331	4100 Professional and Technical Services	202,000	208,042	202,000	(6,042)	(3)	
	24,476	38,422	12,736	4200 Staff Travel	41,500	33,793	37,845	4,052	12	
	8,208	7,240	7,853	4300 Utility Services	7,100	7,100	7,100	-	-	
	43,686	40,243	10,801	4400 Other Purchased Services	22,550	22,580	22,550	(30)	(0)	
	13,253	10,265	25,387	4500 Supplies, Materials, and Media	18,309	19,762	13,309	(6,453)	(33)	
	35,059	35,446	16,201	4900 Other Expenses	44,500	44,515	44,500	(15)	(0)	
	(84,677)	(87,518)	(84,596)	4950 Indirect Costs	(100,000)	(100,000)	(100,000)		-	
	229,198	231,841	199,713	Subtotal - Other	235,959	235,792	227,304	(8,488)	(4)	
_			5,817	5100 Equipment	3,000	4,160	3,000	(1,160)	(28)	
\$	946,228	\$ 976,203	\$ 1,051,504	Location Totals	\$ 1,317,603	\$ 1,334,548	\$ 1,377,407	\$ 42,859	3	

Function: The Kenai Peninsula Borough School District's Human Resources Department is committed to providing the best and brightest employees to educate and support our students.

Fund: 100 General Fund - Expenditures Location: 77 Human Resources

2017-18 Actual	2018-19 Actual	2019-20 Actual	Account Description	2020-21 Budget	Current 2020-21 Budget	2021-22 Budget					
FTE's Included In Current Budget											
1.00 - -	1.00 - -	1.00 - -	Director Specialist* Special Ed Teacher**	1.00 - -	1.00 - -	1.00					
1.00	1.00	1.00	Certificated Subtotal	1.00	1.00	1.00					
- - 5.00	- 5.00	- - 5.50	Director Nurse *** Support	- - 5.50	- - 6.00	- - 6.00					
5.00	5.00	5.50	Non-Certificated Subtotal	5.50	6.00	6.00					
6.00	6.00	6.50	Total	6.50	7.00	7.00					

<sup>\* &</sup>quot;Specialists" as defined in the Alaska DEED Chart of Accounts includes: Guidance Counselors, Librarians, Psychologists, Speech Therapists, Occupational Therapists, Physical Therapists and Hearing Specialists who are also certificated employees.

<sup>\*\* &</sup>quot;Special Ed Teachers" refers to all other certificated special ed teachers not listed as specialists.

<sup>\*\*\*</sup> Support staffing formula for nurses does not always provide enough coverage to comply with legal requirements, so nurses are staffed at a higher level than the formula.

Fund: 100 General Fund - Expenditures Location: 78 Information Services

Date: 04/05/21

2017-18 Actual	2018-19 2019-20 Actual Actual		Account Description	Original 2020-21 Budget	Current 2020-21 Budget	2021-22 Budget	Change	% Of Change	
\$ 2,100	\$ 6,570	\$ 32	3100 Certificated Salaries	\$ 3,500	\$ 3,500	\$ 3,500	\$ -	-	
1,009,904	922,229	1,054,854	3200 Non-Certificated Salaries	1,080,141	1,113,942	1,142,190	28,248	3	
533,441	472,450	558,636	3500 Employee Benefits	657,695	624,521	704,242	79,721	13	
1,545,445	1,401,249	1,613,522	Subtotal - Personnel Services	1,741,336	1,741,963	1,849,932	107,969	6	
52,515	55,075	16,900	4100 Professional and Technical Services	4,000	4,000	4,000	-	-	
35,109	35,599	23,265	4200 Staff Travel	46,900	46,900	45,000	(1,900)	(4)	
217,095	225,223	209,071	4300 Utility Services	235,323	267,360	199,275	(68,085)	(25)	
358,547	499,443	273,673	4400 Other Purchased Services	381,818	381,818	489,825	108,007	28	
211,530	216,518	172,366	4500 Supplies, Materials, and Media	180,699	231,704	159,919	(71,785)	(31)	
599	534	299	4900 Other Expenses	3,300	3,300	3,300	-	-	
(168,291)	(173,937)	(168,130)	4950 Indirect Costs	(200,000)	(200,000)	(200,000)	-	-	
				<u> </u>					
707,104	858,455	527,444	Subtotal - Other	652,040	735,082	701,319	(33,763)	(5)	
20,288	8,808	409,890	5100 Equipment	31,000	71,923	31,000	(40,923)	(57)	
\$ 2,272,837	\$ 2,268,512	\$ 2,550,856	Location Totals	\$ 2,424,376	\$ 2,548,968	\$ 2,582,251	\$ 33,283	1	

Function: Programming/support of administrative and other strategic software and technology across the district; technology and infrastructure planning for short-term and long-term issues.

Fund: 100 General Fund - Expenditures
Location: 78 Information Services

2017-18 Actual	2018-19 Actual	2019-20 Actual	Account Description	2020-21 Budget	Current 2020-21 Budget	2021-22 Budget
FTE's Include	ed In Current Bud	<u>dget</u>				
		<u>-</u>	Specialist* Special Ed Teacher**	<u> </u>	<u>-</u>	<u>-</u>
	-	-	Certificated Subtotal		-	-
1.00 - 11.00	-	1.00 - 11.50	Director Nurse *** Support	1.00 - 11.50	1.00 - 12.00	1.00 - 12.00
12.0	0 12.00	12.50	Non-Certificated Subtotal	12.50	13.00	13.00
12.0	0 12.00	12.50	Total	12.50	13.00	13.00

<sup>\* &</sup>quot;Specialists" as defined in the Alaska DEED Chart of Accounts includes: Guidance Counselors, Librarians, Psychologists, Speech Therapists, Occupational Therapists, Physical Therapists and Hearing Specialists who are also certificated employees.

<sup>\*\* &</sup>quot;Special Ed Teachers" refers to all other certificated special ed teachers not listed as specialists.

<sup>\*\*\*</sup> Support staffing formula for nurses does not always provide enough coverage to comply with legal requirements, so nurses are staffed at a higher level than the formula.

Fund: 100 General Fund - Expenditures

Date: 04/05/21

Location: 79 E-Rate/Tech Plan II

2017 Act		2018-19 Actual	2019-20 Actual	Account Description	2	Original 2020-21 Budget	Current 2020-21 Budget	2021-22 Budget	Change	% Of Change
\$	- - - 78,529 -	\$ - - 22,840	\$ - 15,165 59,744	4100 Professional and Technical Services 4300 Utility Services 4400 Other Purchased Services 4500 Supplies, Materials, and Media 4900 Other Expenses	\$	- - - -	\$ - - - 44,503	\$ - - - -	(44,503)	- - - -
	4,376	22,840 621,552	74,909 1,084,337	Subtotal - Other 5100 Equipment	_	879,311	44,503 837,008	594,299	(44,503)	(29)
\$ 89	2,905	\$ 644,392	\$ 1,159,246	Location Totals	\$	879,311	\$ 881,511	\$ 594,299	\$ (287,212)	(33)

KPBSD has made extensive use of the E-Rate funding from the very beginning of the program. It has always been the intent of the district administration to maximize the benefit we could receive from the E-Rate program. As of the end of FY11, the district has received over 6.5 million dollars in E-Rate subsidy. Although the main purpose given for the E-Rate program is to connect classrooms and libraries to the Internet, our buildings were some of the 14% of classrooms nationwide that were already wired at the beginning of the program. Our wiring head start was a real advantage. As other districts struggled with the time-intensive process of wiring schools in the early E-rate years, we were already moving on to other things, like fiber optic networks, and more significantly, an entire technology overhaul district-wide.

Page is intentionally left blank.

Fund: 100 General Fund - Expenditures

Location: 81 Student Support Services

Date: 04/05/21

2017-18 Actual	2018-19 Actual	2019-20 Actual	Account Description	Original 2020-21 Budget	Current 2020-21 Budget	2021-22 Budget	Change	% Of Change
\$ 1,237,607 426,964	\$ 1,403,306 430,102	\$ 1,614,494 254,038	3100 Certificated Salaries 3200 Non-Certificated Salaries	\$ 1,835,532 176,813	\$ 1,671,311 154,499	\$ 1,762,103 234,949	\$ 90,792 80,450	5 52
719,385	824,646	776,130	3500 Employee Benefits	894,792	768,248	971,929	203,681	27
2,383,956	2,658,054	2,644,662	Subtotal - Personnel Services	2,907,137	2,594,058	2,968,981	374,923	14
1,287,328	1,070,668	954,282	4100 Professional and Technical Services	687,294	1,003,793	687,294	(316,499)	(32)
122,173	121,458	93,268	4200 Staff Travel	121,842	117,837	121,842	4,005	3
3,111	2,371	1,029	4250 Student Travel	2,550	2,550	2,550	-	-
2,851	2,447	4,787	4300 Utility Services	5,000	5,000	5,000	-	-
1,600	5,691	1,306	4400 Other Purchased Services	6,775	8,197	6,775	(1,422)	(17)
158,318	286,814	182,212	4500 Supplies, Materials, and Media	158,375	337,880	158,225	(179,655)	(53)
21,831	8,020	13,306	4900 Other Expenses	44,440	43,900	44,440	540	1
1,597,212	1,497,469	1,250,190	Subtotal - Other	1,026,276	1,519,157	1,026,126	(493,031)	(32)
6,726	65,281	68,457	Subtotal - Equipment	2,500	8,684	2,500	(6,184)	(71)
\$ 3,987,894	\$ 4,220,804	\$ 3,963,309	Location Total	\$ 3,935,913	\$ 4,121,899	\$ 3,997,607	\$ (124,292)	(3)

Function: Create a rigorous and rewarding environment that leads to measurable student growth.

Fund: 100 General Fund - Expenditures
Location: 81 Student Support Services

Date: 04/05/21

2017-18 Actual	2018-19 Actual	2019-20 Actual	Account Description	2020-21 Budget	Current 2020-21 Budget	2021-22 Budget
FTE's Included I	n Current Bud	lget				
1.00	1.00	1.00	Director	1.00	1.00	1.00
2.30	2.30	2.30	Coordinator	2.30	2.15	2.15
1.12	1.00	1.00	Teacher (Includes Quest)	1.00	1.00	-
4.29	7.24	8.57	Specialist*	8.57	8.21	8.13
9.38	9.40	9.38	Special Ed Teacher**	9.18	9.80	9.86
18.09	20.94	22.25	Certificated Subtotal	22.05	22.16	21.14
5.15 - 3.00	5.63 - 3.00	0.33 - 3.00	Special Ed Aide Nurse *** Support	0.33 - 3.00	2.88 - 3.00	2.88 - 3.00
8.15	8.63	3.33	Non-Certificated Subtotal	3.33	5.88	5.88
26.24	29.57	25.58	Total	25.38	28.04	27.02

<sup>\* &</sup>quot;Specialists" as defined in the Alaska DEED Chart of Accounts includes: Guidance Counselors, Librarians, Psychologists, Speech Therapists, Occupational Therapists, Physical Therapists and Hearing Specialists who are also certificated employees.

<sup>\*\* &</sup>quot;Special Ed Teachers" refers to all other certificated special ed teachers not listed as specialists.

<sup>\*\*\*</sup> Support staffing formula for nurses does not always provide enough coverage to comply with legal requirements, so nurses are staffed at a higher level than the formula.

Fund: 100 General Fund - Expenditures

Date: 04/05/21

Location: 82 Schools and Compliance

2017-18 Actual	2018-19 Actual	2019-20 Actual	Account Description	Original 2020-21 Budget	Current 2020-21 Budget	2021-22 Budget	Change	% Of Change
\$ - -	\$ - -	\$ 134,488 54,264 66,455	3100 Certificated Salaries 3200 Non-Certificated Salaries 3500 Employee Benefits	\$ 144,311 31,131 82,898	\$ 159,283 56,296 94,236	\$ - - -	(159,283) (56,296) (94,236)	(100) (100) (100)
		255,207	Subtotal - Personnel Services	258,340	309,815		(309,815)	(100)
- - - -	- - - -	3,550 2,856 - 812 2,164	4200 Staff Travel 4300 Utility Services 4350 In Kind Utilities 4400 Other Purchased Services 4500 Supplies, Materials, and Media	5,254 - 6,850 3,000 10,000	3,691 6,850 - 3,000 87,852	- - - -	(3,691) (6,850) - (3,000) (87,852)	(100) (100) 100 (100) (100)
	-	-	4900 Other Expenses	6,500	3,000		(3,000)	(100)
		9,382	Subtotal - Other	31,604	104,393		(104,393)	-
		5,079	5100 Equipment		1,563		(1,563)	(100)
\$ -	\$ -	\$ 269,668	Totals	\$ 289,944	\$ 415,771	\$ -	\$ (415,771)	(100)

Function: First contact for support of KPBSD school. Compliance in meeting State and Federal assessment and reporting requirements.

Fund: 100 General Fund - Expenditures Location: 82 Schools and Compliance

Date: 04/05/21

2017-18 Actual	2018-19 Actual	2019-20 Actual	Account Description	2020-21 Budget	Current 2020-21 Budget	2021-22 Budget
FTE's Included	In Current Bud	<u>iget</u>				
-	-	1.00	Director	1.00	1.15	-
-	-	-	Teacher (Includes Quest)	-	-	-
-	-	-	Specialist*	-	-	-
			Special Ed Teacher**	<u> </u>	<u> </u>	
	-	1.00	Certificated Subtotal	1.00	1.15	
-	-	-	Aide	-	-	-
-	-	-	Nurse ***	-	-	-
-	-	1.00	Support	1.00	1.00	-
			Custodian	<u> </u>	<u> </u>	-
		1.00	Non-Certificated Subtotal	1.00	1.00	
		2.00	Total	2.00	2.15	_

<sup>\* &</sup>quot;Specialists" as defined in the Alaska DEED Chart of Accounts includes: Guidance Counselors, Librarians, Psychologists, Speech Therapists, Occupational Therapists, Physical Therapists and Hearing Specialists who are also certificated employees.

<sup>\*\* &</sup>quot;Special Ed Teachers" refers to all other certificated special ed teachers not listed as specialists.

<sup>\*\*\*</sup> Support staffing formula for nurses does not always provide enough coverage to comply with legal requirements, so nurses are staffed at a higher level than the formula.

Fund: 100 General Fund - Expenditures

Date: 04/05/21

Location: 83 Districtwide Service

 2017-18 Actual	2018-19 Actual	2019-20 Actual	Account Description		Original 2020-21 Budget		Current 2020-21 Budget		2021-22 Budget		Change	Of ange
\$ 1,954 241.677	\$ (12,831) 216,576	\$ 93,459 225.075	3100 Certificated Salaries 3200 Non-Certificated Salaries	\$	(330,931) (68,663)	\$	600,799 282,717	\$	(307,512) (310,439)		(908,311) (593,156)	(151) (210)
8.563.783	8.901.710	10,909,049	3500 Employee Benefits		7,330,828		10,863,255		7,283,209		(3,580,046)	(33)
1,194,195	 1,201,858	1,251,637	3631 Worker Compensation		1,251,637	_	1,251,637		1,251,637		(5,500,040)	-
 10,001,609	 10,307,313	 12,479,220	Subtotal - Personnel Services		8,182,871		12,998,408	_	7,916,895	_	(5,081,513)	(39)
-	-	626	4200 Staff Travel		-		-		-			
50,000	35,000	-	4250 Student Travel		145,000		-		145,000		145,000	100
-	-	-	4300 Utility Services		-		-		-		-	-
78,877	73,109	74,070	4350 In Kind Utilities		90,000		90,000		90,000		-	-
6,017,680	6,639,845	6,784,425	4400 Other Purchased Services		6,251,143		6,254,072		7,220,441		966,369	15
552,221	552,221	707,675	4450 Insurance and Bond Premiums		707,675		1,017,712		1,017,712		-	-
-	366	-	4500 Supplies, Materials, and Media		-		-		-		-	-
 14,724	 (149,583)	 (137,186)	4900 Other Expenses		20,000		20,000	_	20,000		-	-
 6,713,502	 7,150,958	 7,429,610	Subtotal - Other	_	7,213,818	_	7,381,784		8,493,153		1,111,369	15
 	 		5100 Equipment		-				<u>-</u>			-
 850,000	 750,000	 864,420	5500 Transfer to Other Fund	_	750,000		750,000	_	550,000		(200,000)	(27)
\$ 17,565,111	\$ 18,208,271	\$ 20,773,250	Totals	\$	16,146,689	\$	21,130,192	\$	16,960,048	\$	(3,970,144)	(19)

This budget includes in-kind services provided by the Kenai Peninsula Borough for maintenance of school sites as well as utility costs and custodial services for the District's share of the Kenai Peninsula Borough administration building. Some funds are budgeted in this department to cover negotiated leave. Additionally, expenditures for TRS and PERS On-Behalf payments are budgeted in this location.

Date: 04/05/21

Fund: 100 General Fund - Expenditures
Location: 83 Districtwide Service

2017-18 Actual	2018-19 Actual	2019-20 Actual	Account Description	2020-21 Budget	Current 2020-21 Budget	2021-22 Budget
FTE's Included	In Current Bud	lget				
-	-	-	Coordinator Teacher (Includes Quest)	-	-	-
-	-	-	Specialist*	-	-	-
			Special Ed Teacher**	-	<u> </u>	
	-	-	Certificated Subtotal		-	
-	-	-	Aide	-	-	-
-	-	-	Nurse ***	-	-	-
4.00	4.00	4.00	Support Custodian	4.00	4.00	
4.00	4.00	4.00	Non-Certificated Subtotal	4.00	4.00	
4.00	4.00	4.00	Total	4.00	4.00	-

<sup>\* &</sup>quot;Specialists" as defined in the Alaska DEED Chart of Accounts includes: Guidance Counselors, Librarians, Psychologists, Speech Therapists, Occupational Therapists, Physical Therapists and Hearing Specialists who are also certificated employees.

<sup>\*\* &</sup>quot;Special Ed Teachers" refers to all other certificated special ed teachers not listed as specialists.

<sup>\*\*\*</sup> Support staffing formula for nurses does not always provide enough coverage to comply with legal requirements, so nurses are staffed at a higher level than the formula.

Fund: 100 General Fund - Expenditures Date: 04/05/21

Location: 84 Curriculum

2017-18 Actual	2018-19 Actual	2019-20 Actual	Account Description	Original 2020-21 Budget	Current 2020-21 Budget	2021-22 Budget	Change	% Of Change
\$ 405,566 32,965	\$ 342,050 38,325	\$ 289,137 3,494	3100 Certificated Salaries 3200 Non-Certificated Salaries	\$ 326,725 11,680	\$ 407,540 11,260	\$ 25,000 10,000	(382,540) (1,260)	(94) (11)
171,756	151,592	114,594	3500 Employee Benefits	153,216	163,901	2,678	(161,223)	(98)
610,287	531,967	407,225	Subtotal - Personnel Services	491,621	582,701	37,678	(545,023)	(94)
482,692	487,776	4,433	4100 Professional and Technical Services	10,000	13,288	25,000	11,712	88
22,533	24,734	7,911	4200 Staff Travel	38,975	36,875	56,975	20,100	55
3,380	3,288	2,823	4300 Utility Services	-	-	4,000	4,000	-
104	125	147	4400 Other Purchased Services	150	150	2,400	2,250	1,500
244,880	343,131	472,053	4500 Supplies, Materials, and Media	762,801	761,302	783,373	22,071	3
824	495	2,033	4900 Other Expenses	3,495	3,495	6,995	3,500	100
754,413	859,549	489,400	Subtotal - Other	815,421	815,110	878,743	63,633	8
			5100 Equipment					-
\$ 1,364,700	\$ 1,391,516	\$ 896,625	Location Totals	\$ 1,307,042	\$ 1,397,811	\$ 916,421	\$ (481,390)	(34)

Function: The Curriculum Department develops an enriched, rigorous, and meaningful curriculum that will prepare all students for a successful future by including all stakeholders in the process and by selecting research based programs. The Elementary Education Department will use data to cultivate a culture of continuous improvement, thereby ensuring that the needs of all students and the goals of the District are met.

Fund: 100 General Fund - Expenditures Date: 04/05/21

Location: 84 Curriculum

2017-18 Actual	2018-19 Actual	2019-20 Actual	Account Description	2020-21 Budget	Current 2020-21 Budget	2021-22 Budget
FTE's Included I	n Current Bud	get				
0.75	0.75	1.00	Director Coordinator	-	1.00	1.00
2.70	3.50	2.50	Teacher (Includes Quest)	3.50	2.50	-
1.00	0.50	0.50	Specialist*	0.50	0.50	-
	-		Special Ed Teacher**		<u> </u>	-
4.45	4.75	4.00	Certificated Subtotal	4.00	4.00	1.00
-	-	-	Nurse ***	-	-	-
0.50	0.50		Support			
0.50	0.50	-	Non-Certificated Subtotal		<u>-</u>	<u>-</u>
4.95	5.25	4.00	Total	4.00	4.00	1.00

<sup>\* &</sup>quot;Specialists" as defined in the Alaska DEED Chart of Accounts includes: Guidance Counselors, Librarians, Psychologists, Speech Therapists, Occupational Therapists, Physical Therapists and Hearing Specialists who are also certificated employees.

<sup>\*\* &</sup>quot;Special Ed Teachers" refers to all other certificated special ed teachers not listed as specialists.

<sup>\*\*\*</sup> Support staffing formula for nurses does not always provide enough coverage to comply with legal requirements, so nurses are staffed at a higher level than the formula.

Fund: 100 General Fund - Expenditures

Location: 85 Secondary Education

Date: 04/05/21

2017-18 Actual	2018-19 Actual	2019-20 Actual	Account Description	Original 2020-21 Budget	Current 2020-21 Budget	2021-22 Budget	Change	% Of Change
\$ 289,564	\$ 305,814	\$ 500,968	3100 Certificated Salaries	\$ 365,636	\$ 232,848	\$ 375,937	143,089	61
75,579 153,886	84,328 167,676	94,700 277,939	3200 Non-Certificated Salaries 3500 Employee Benefits	96,212 254,549	3,803 108,059	63,025 202,333	59,222 94,274	1,557 87
519,029	557,818	873,607	Subtotal - Personnel Services	716,397	344,710	641,295	296,585	86
12,651	-	175	4100 Professional and Technical Services	-	11,270	-	(11,270)	-
19,441	11,074	16,784	4200 Staff Travel	37,980	12,640	46,734	34,094	270
2,142	3,227	5,010	4250 Student Travel	2,500	2,500	2,500	-	-
3,403	3,335	3,913	4300 Utility Services	2,800	2,500	10,012	7,512	300
9,841	5,862	5,003	4400 Other Purchased Services	29,850	13,782	32,850	19,068	138
46,451	49,719	22,196	4500 Supplies, Materials, and Media	154,397	32,309	175,976	143,667	445
2,673	61		4900 Other Expenses	3,000	3,000	6,500	3,500	117
96,602	73,278	53,081	Subtotal - Other	230,527	78,001	274,572	196,571	252
8,180	1,899		5100 Equipment					-
\$ 623,811	\$ 632,995	\$ 926,688	Location Totals	\$ 946,924	\$ 422,711	\$ 915,867	\$ 493,156	117

Function: The Innovation & Strategic Planning Department advances the district's five-year strategic plan, with a focus on facilitating, developing and implementing Personalized Learning throughout the school district in order to prepare students for Career, College, and Life, by providing rigorous, relevant and responsive learning environments.

Additionally, it develops, implements and manages programs such as the distance learning and homeschool programs, Tech Prep, Work Force Development, and Career and

Fund: 100 General Fund - Expenditures
Location: 85 Secondary Education

Date: 04/05/21

_	2017-18 Actual	2018-19 Actual	2019-20 Actual	Account Description	2020-21 Budget	Current 2020-21 Budget	2021-22 Budget
FTE	E's Included I	n Current Bud	<u>lget</u>				
	1.00	1.00	1.00	Director	-	-	1.00
	-	-	-	Coordinator	-	-	0.15
	1.90	1.50	1.50	Teacher (Includes Quest)	1.50	1.50	1.50
	-	-	2.80	Specialist*	2.80	1.10	1.10
_				Special Ed Teacher**		<u> </u>	-
_	2.90	2.50	5.30	Certificated Subtotal	4.30	2.60	3.75
	_	_	_	Nurse ***	_	_	_
_	1.77	2.27	2.24	Support	2.24	<u> </u>	1.00
_	1.77	2.27	2.24	Non-Certificated Subtotal	2.24	<u> </u>	1.00
_	4.67	4.77	7.54	Total	6.54	2.60	4.75

<sup>\* &</sup>quot;Specialists" as defined in the Alaska DEED Chart of Accounts includes: Guidance Counselors, Librarians, Psychologists, Speech Therapists, Occupational Therapists, Physical Therapists and Hearing Specialists who are also certificated employees.

<sup>\*\* &</sup>quot;Special Ed Teachers" refers to all other certificated special ed teachers not listed as specialists.

<sup>\*\*\*</sup> Support staffing formula for nurses does not always provide enough coverage to comply with legal requirements, so nurses are staffed at a higher level than the formula.

Fund: 100 General Fund - Expenditures

Location: 86 Elementary Education

Date: 04/05/21

2017-18 Actual	2018-19 Actual	2019-20 Actual	Account Description	Original 2020-21 Budget	Current 2020-21 Budget	2021-22 Budget	Change	% Of Change
\$ 228,710	\$ 233,033	\$ 157,664	3100 Certificated Salaries	\$ 114,234	\$ 117,234	\$ 418,712	301,478	257
108,817	131,171	59,428	3200 Non-Certificated Salaries	54,079	43,913	45,479	1,566	4
136,187	155,421	80,497	3500 Employee Benefits	69,858	66,935	248,335	181,400	271
473,714	519,625	297,589	Subtotal - Personnel Services	238,171	228,082	712,526	484,444	212
2,000	(550)	39,755	4100 Professional and Technical Services	15,000	15,000	-	(15,000)	(100)
27,109	33,215	6,850	4200 Staff Travel	18,000	18,000	-	(18,000)	(100)
-	394	-	4250 Student Travel	-	-	-	-	-
6,949	3,522	2,969	4300 Utility Services	4,000	4,000	31	(3,969)	(99)
31,324	34,243	171	4400 Other Purchased Services	2,250	2,250	-	(2,250)	(100)
103,242	44,502	98,938	4500 Supplies, Materials, and Media	20,800	20,152	53,666	33,514	166
39	3,039	1,132	4900 Other Expenses	3,500	3,500	-	(3,500)	(100)
170,663	118,365	149,815	Subtotal - Other	63,550	62,902	53,697	(9,205)	(15)
4,110		4,548	5100 Equipment		1,530		(1,530)	(100)
\$ 648,487	\$ 637,990	\$ 451,952	Location Totals	\$ 301,721	\$ 292,514	\$ 766,223	\$ 473,709	162

Function: Effectively and efficiently manages federal education dollars that provide supports to targeted students, staff, schools and parents aligned with KPBSD goals and in compliance with KPBSD policies, federal regulation and state statutes.

Fund: 100 General Fund - Expenditures Date: 04/05/21 Location: 86 Elementary Education

2017-18 Actual	2018-19 Actual	2019-20 Actual	Account Description	2020-21 Budget	Current 2020-21 Budget	2021-22 Budget
FTE's Included I	n Current Bud	get				
1.00	1.00	0.75	Director	0.75	0.75	1.00
-	-	-	Teacher (Includes Quest)	-	-	2.50
0.80	0.80	-	Specialist*	-	-	0.50
-	-	-	Special Ed Teacher**	-	-	-
				·		
1.80	1.80	0.75	Certificated Subtotal	0.75	0.75	4.00
-	-	-	Aide	-	-	-
1.80	2.30	0.70	Support	0.70	0.70	0.70
			Custodian		0.06	0.06
1.80	2.30	0.70	Non-Certificated Subtotal	0.70	0.76	0.76
3.60	4.10	1.45	Total	1.45	1.51	4.76

<sup>\* &</sup>quot;Specialists" as defined in the Alaska DEED Chart of Accounts includes: Guidance Counselors, Librarians, Psychologists, Speech Therapists, Occupational Therapists, Physical Therapists and Hearing Specialists who are also certificated employees.

<sup>\*\* &</sup>quot;Special Ed Teachers" refers to all other certificated special ed teachers not listed as specialists.

<sup>\*\*\*</sup> Support staffing formula for nurses does not always provide enough coverage to comply with legal requirements, so nurses are staffed at a higher level than the formula.

Fund: 100 General Fund - Expenditures

Location: 87 Nursing Service

Date: 04/05/21

2017-18 Actual	2018-19 Actual	2019-20 Actual	Account Description	Original 2020-21 Budget	Current 2020-21 Budget	2021-22 Budget	Change	% Of Change
\$ -	\$ -	\$ -	3100 Certificated Salaries	\$ -	\$ -	\$ -	-	-
120,298	179,638	268,249	3200 Non-Certificated Salaries	316,932	296,306	304,500	8,194	3
76,062	85,957	188,400	3500 Employee Benefits	250,773	193,726	252,792	59,066	30
196,360	265,595	456,649	Subtotal - Personnel Services	567,705	490,032	557,292	67,260	14
-	-	-	4100 Professional and Technical Services	-	-	-	-	-
33,212	27,213	23,913	4200 Staff Travel	36,100	36,100	36,100	-	-
223	224	210	4300 Utility Services	806	806	810	4	0
696	766	1,385	4400 Other Purchased Services	2,200	4,000	2,200	(1,800)	(45)
16,307	23,960	32,818	4500 Supplies, Materials, and Media	24,000	40,276	24,000	(16,276)	(40)
571	5,215	375	4900 Other Expenses	6,500	6,500	6,500		-
51,009	57,378	58,701	Subtotal - Other	69,606	87,682	69,610	(18,072)	(21)
	7,155	1,198	5100 Equipment		515		(515)	(100)
\$ 247,369	\$ 330,128	\$ 516,548	Function Totals	\$ 637,311	\$ 578,229	\$ 626,902	\$ 48,673	8

Nursing Services provides for on-site school nursing and program management for the entire Kenai Peninsula Borough School District's traditional schools, charter schools, and alternative schools. The amount of nurse time for each school is determined by a Board-generated formula with additional consideration of the individual building's specific medical needs. In order to provide the most comprehensive services, several nurses travel between multiple sites. This office maintains current nursing standing orders, a departmental procedure manual, conducts nursing inservices, provides continuing education and inservice hours, stocks a variety of supplies e.g. TB serum and those related to the Medic First Aid® training, and creates or maintains additional programmatic resources as required. In addition, Health Services is responsible for executing the role of Blood borne Pathogen (BBP) Exposure Control Officer and implementing the BBP Exposure Control Plan. This OSHA mandated safety program incorporates all staff districtwide in accordance with OSHA regulations.

Fund: 100 General Fund - Expenditures Date: 04/05/21

Location: 87 Nursing Service

2017-18 Actual	2018-19 Actual	2019-20 Actual	Account Description	2020-21 Budget	Current 2020-21 Budget	2021-22 Budget
FTE's Included I	n Current Bud	get				
-	-	-	Specialist*	-	-	-
<u> </u>			Special Ed Teacher**	<del>-</del>		-
	-		Certificated Subtotal		-	
2.90	3.44	4.86	Nurse***	4.86	4.83	4.83
1.00	1.00	1.00	Support	1.00	1.00	1.00
3.90	4.44	5.86	Non-Certificated Subtotal	5.86	5.83	5.83
3.90	4.44	5.86	Total	5.86	5.83	5.83

<sup>\* &</sup>quot;Specialists" as defined in the Alaska DEED Chart of Accounts includes: Guidance Counselors, Librarians, Psychologists, Speech Therapists, Occupational Therapists, Physical Therapists and Hearing Specialists who are also certificated employees.

<sup>\*\* &</sup>quot;Special Ed Teachers" refers to all other certificated special ed teachers not listed as specialists.

<sup>\*\*\*</sup> Support staffing formula for nurses does not always provide enough coverage to comply with legal requirements, so nurses are staffed at a higher level than the formula.

Fund: 100 General Fund - Expenditures

Location: 88 Communications/Relations

Date: 04/05/21

2017-18 Actual	)18-19 Actual	019-20 Actual	Account Description		Original 2020-21 Budget	Current 2020-21 Budget	2021-22 Budget	Cr	nange	% Of Change
\$ -	\$ -	\$ 120,652 59,890	3200 Non-Certificated Salaries 3500 Employee Benefits	\$	116,569 61,810	\$ 116,569 61,599	\$ 119,495 63,810		2,926 2,211	3 4
	-	180,542	Subtotal - Personnel Services		178,379	178,168	183,305		5,137	3
-	-	4,726	4200 Staff Travel		8,000	8,000	8,000		-	-
-	-	2,846 749	4300 Utility Services 4400 Other Purchased Services		1,000	1,000	1,000		-	-
	 -	 2,775 2,444	4500 Supplies, Materials, and Media 4900 Other Expenses	_	10,000 3,500	 10,000 3,500	 10,000 3,500		<u>-</u>	-
	 -	 13,540	Subtotal - Other	_	22,500	 22,500	 22,500			-
	 -	 1,090	090 5100 Equipment			 	 			-
\$ -	\$ -	\$ 195,172	Function Totals	\$	200,879	\$ 200,668	\$ 205,805	\$	5,137	3

Function: Is the spokesperson for the district, responsible for media relations, digital platform stories, district social media, internal and external communications in times of crisis communication, and communicating data, school, and district stories through written, print, visual, and multi-media platforms. This position works with directly with the Superintendent, Senior Management and Leadership Team to analyze, recommend, and implement communication goals related to the strategic plan and issues in the district, including production of the KPBSD Annual Report. The Board of Education Recognition Committee and Information Committee are connected with this function, and this position oversees school social media, the KPBSD Key Communicators, and works with elected officials to communicate and advocate for budget and education related legislative hills

Fund: 100 General Fund - Expenditures Date: 04/05/21 Location: 88 Communications/Relations

2017-18 Actual	2018-19 Actual	2019-20 Actual	Account Description	2020-21 Budget	Current 2020-21 Budget	2021-22 Budget
FTE's Included	l In Current Bu	dget				
-	-	-	Specialist* Special Ed Teacher**		-	-
-	-	-	Certificated Subtotal		-	-
- - -	- - -	1.00	Director Nurse*** Support	1.00	1.00	1.00
		1.00	Non-Certificated Subtotal	1.00	1.00	1.00
		1.00	Total	1.00	1.00	1.00

<sup>\* &</sup>quot;Specialists" as defined in the Alaska DEED Chart of Accounts includes: Guidance Counselors, Librarians, Psychologists, Speech Therapists, Occupational Therapists, Physical Therapists and Hearing Specialists who are also certificated employees.

<sup>\*\* &</sup>quot;Special Ed Teachers" refers to all other certificated special ed teachers not listed as specialists.

<sup>\*\*\*</sup> Support staffing formula for nurses does not always provide enough coverage to comply with legal requirements, so nurses are staffed at a higher level than the formula.

Fund: 100 General Fund - Expenditures

Location: 96 Unallocated

Date: 04/05/21

2017- Actua			8-19 tual		019-20 Actual	Account Description		Original 2020-21 Budget	 Current 2020-21 Budget		2021-22 Budget	 Change	% Of Change
\$	-	\$	-	\$	-	3100 Certificated Salaries	\$	306,300	\$ 300,399	\$	253,208	\$ (47,191)	(16)
	-					3200 Non-Certificated Salaries 3500 Employee Benefits		39,388	 113,219		32,563	 (80,656)	(71)
	-		-		-	Subtotal - Personnel Services		345,688	 413,618		285,771	 (127,847)	(31)
	-		-	· ——	- - - -	4350 Energy 4400 Other Purchased Services 4500 Supplies, Materials, and Media 4900 Other Expenses Subtotal - Other		-	 - - - -		- - - -	 - - - - -	- - - -
	-		-		-	5100 Equipment		-	 			 <u> </u>	-
\$	-	\$		\$	<u>-</u>	Location Totals	_\$_	345,688	\$ 413,618	\$	285,771	\$ (127,847)	(31)
\$ 139,50	2,630	\$ 140,2	221,259	\$ 14	13,112,457	Fund Totals	\$ 1	45,116,060	\$ 146,585,310	\$ 1	34,081,112	\$ (12,504,198)	(9)

Date: 04/05/21

Fund: 100 General Fund - Expenditures

Location: 96 Unallocated

Current 2017-18 2018-19 2019-20 2020-21 2020-21 2021-22 Actual Actual Actual Account Description Budget Budget Budget FTE's Included In Current Budget Administrator 1.50 4.50 3.00 Teacher (Includes Quest) 5.00 1.80 4.00 Specialist\* Special Ed Teacher\*\* Certificated Subtotal 1.50 4.50 3.00 5.00 1.80 4.00 Special Ed Aide Aide Nurse\*\*\* Support Custodian Non-Certificated Subtotal 1.50 4.50 3.00 Total 5.00 1.80 4.00

<sup>\* &</sup>quot;Specialists" as defined in the Alaska DEED Chart of Accounts includes: Guidance Counselors, Librarians, Psychologists, Speech Therapists, Occupational Therapists, Physical Therapists and Hearing Specialists who are also certificated employees.

<sup>\*\* &</sup>quot;Special Ed Teachers" refers to all other certificated special ed teachers not listed as specialists.

<sup>\*\*\*</sup> Support staffing formula for nurses does not always provide enough coverage to comply with legal requirements, so nurses

Page is intentionally left blank.

# **SPECIAL REVENUE FUNDS**

Fund: 255 Food Service Date: 04/06/20

2017-18 Actual		2018-19 Actual	2019-20 Actual		Account Description	:	Original 2020-21 Budget	Current 2020-21 Budget	2021-22 Budget	Ch	ange	% Of Change
					Revenue							
\$ 659,30 1,8°		\$ 679,755 621	\$ 562,845		unch-Pupils cal Revenue	\$	675,000	\$ 675,000	\$ 675,000	\$	-	-
2,266,69	91	2,292,763	2,335,726	0150 Intergove	rnmental Federal		2,404,904	2,404,904			-	-
169,08 3,096,89		186,737 3,159,876	161,616 3,060,187	0162 USDA Total Rev	/enue		150,000 3,229,904	3,229,904		\$	<del>-</del>	-
0,000,00	<u></u>	0,100,010		•	Other Financing Sources	-	0,220,001	0,220,00	0,220,001			
850,00	00	750,000	864,420	0250 Transfer	From Other Funds		750,000	750,000	750,000			-
3,946,89	95	3,909,876	3,924,607	Total Rev		3,979,904	3,979,904	3,979,904			-	
				& Otne	r Financing Sources							
					<u>Expenditure</u>							
1,396,49 1,040,47		1,362,355 1,005,909	1,380,691 961,244	3200 Non-Certi 3500 Employee		1,501,180 1,036,960	1,501,180 1,036,960			(32,054) 40,037	(2) 4	
2,436,97	75	2,368,264	2,341,935	Subtotal - Person	nnel Services		2,538,140	2,538,140	2,546,123		7,983	0
4,79 1,63 21,16 1,314,62 1,57	36 59 20	4,680 1,753 21,527 1,193,173 4,826	4,262 1,702 35,430 1,683,782 1,074	4200 Staff Trav 4300 Utility Ser 4400 Other Pur	vices chased Services Materials, and Media		6,500 2,600 31,700 1,398,064 2,900	1,224 5,276 2,600 32,700 1,717,603 2,900	6,500 2,100 29,200 3,1,593,228	(1	(1,224) 1,224 (500) (3,500) (24,375)	23 (19) (11) (7)
1,343,79	99	1,225,959	1,726,250	Subtotal - Other			1,441,764	1,762,303	1,633,928	(1	27,151)	(7)
17,84	12	2,581	8,862	5100 Equipmen	t	_		40,232	11,853		(28,379)	-
3,798,61	16	3,596,804	4,077,047	Fund Total		_	3,979,904	4,340,67	4,191,904	(1	47,547)	(3)
148,27	79	313,072	(152,440)	D) Excess (Deficiency) of Revenues over Expenditures			-	(360,77	) (212,000)	1	48,771	-
633,89	95	782,174	1,095,246	Fund Balance, B	eginning of Year		942,806	942,800	582,035	(3	860,771)	(38)
\$ 782,17	74	\$ 1,095,246	\$ 942,806	Fund Balance, E	nd of Year	\$	942,806	\$ 582,03	\$ 370,035	\$ (2	212,000)	(36)

Our dedicated Student Nutrition Services employees ensure affordable, quality, nutritious lunches are served daily to students of the Kenai Peninsula schools. Student Nutrition Services participates in the federal "National School Lunch Program." The District supplies over 3,800 nutritious meals daily, providing students with one-third of the recommended daily allowance of the eight major vitamins averaged over the course of a week.

Fund: 205 Student Transportation Date: 04/06/20

2017-18 Actual	2018-19 Actual	2019-20 Actual	Account Description	Original 2020-21 Budget	Current 2020-21 Budget	2021-22 Budget	Change	% Of Change
			Revenue					
\$ 8,074,746	\$ 7,996,818	\$ 7,801,442	0050 Intergovernmental - State	7,848,393	7,848,393	7,848,393	\$ -	-
8,074,746	7,996,818	7,801,442	Total Revenue Other Financing Sources	7,848,393	7,848,393	7,848,393		-
			0250 Transfer From Other Funds					-
			Total Other Financing Sources					-
8,074,746	7,996,818	7,801,442	Total Revenue & Other Financing Sources	7,848,393	7,848,393	7,848,393	\$ -	-
			<u>Expenditure</u>					
52,161 39,140	55,872 37,405	63,864 41,280	3200 Non-Certificated Salaries 3500 Employee Benefits	69,507 44,801	69,507 44,801	69,507 44,801		-
91,301	93,277	105,144	Subtotal - Personnel Services	114,308	114,308	114,308		-
540 3,870 7,661,011 19,865 20	2,503 1,969 7,859,496 6,754 36	1,480 7,553 7,862,857 7,460	4200 Staff Travel 4300 Utility Services 4400 Other Purchased Services 4500 Supplies, Materials, and Media 4900 Other Expenses	5,250 2,500 7,864,474 20,950 800	5,250 2,500 7,864,474 20,950 800	5,250 2,500 7,864,474 20,950 800		- - - -
7,685,306	7,870,758	7,879,350	Subtotal - Other	7,893,974	7,893,974	7,893,974		-
	909	601	5100 Equipment					-
7,776,607	7,964,944	7,985,095	Fund Total	8,008,282	8,008,282	8,008,282		-
298,139	31,874	(183,653)	Excess (Deficiency) of Revenues over Expenditures	(159,889)	(159,889)	(159,889)	-	-
1,035,240	1,333,379	1,365,253	Fund Balance, Beginning of Year	1,181,600	1,181,600	1,021,711	(159,889)	(14)
\$ 1,333,379	\$ 1,365,253	\$ 1,181,600	Fund Balance, End of Year	\$ 1,021,711	\$ 1,021,711	\$ 861,822	\$ (159,889)	(16)

Student Transportation programs provide for transporting students to and from school.

Page is intentionally left blank.

# INFORMATIONAL SECTION

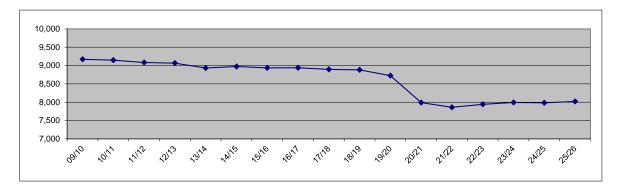
### 2021-2022 Budget Enrollment History and Projections

Student enrollment projections are the key factor in budget development. These projections determine or influence many of the financial estimates that go into the budget. Staff allocations are based upon predicted Pupil Teacher Ratio (PTR) calculations. Instructional supply and material budgets are based upon predicted enrollment. Long term facility planning is also dependent upon these estimates.

The Kenai Peninsula Borough School District completes the enrollment projections annually in the central office. There are four separate inputs to the process:

- 1) building administrators prepare an initial projection; 2) a straight line projection is prepared to show the numbers of students moving forward by grade;
- 3) the cohort survival method forecasts future enrollment from historic trends; and 4) a subjective analysis is performed to account for any changes to the economic base, transition of private school children into high school, and other potential anomalies.

Year	PreSch	K	1	2	3	4	5	6	7	8	9	10	11	12	Enroll	Growth
09/10	88	670	643	670	653	641	697	684	724	684	808	802	723	683	9,170	-1.03%
10/11	195	663	668	659	666	657	629	707	695	725	694	723	748	719	9,148	-0.24%
11/12	176	663	654	666	660	656	673	634	711	694	729	689	706	772	9,083	-0.71%
12/13	223	691	661	652	685	689	661	670	631	722	701	730	662	687	9,065	-0.20%
13/14	215	692	666	660	644	663	668	644	670	636	695	682	729	668	8,932	-1.47%
14/15	197	697	691	670	664	644	676	690	653	679	636	684	667	726	8,974	0.47%
15/16	225	661	696	686	685	672	654	671	675	665	667	622	677	679	8,935	-0.43%
16/17	245	663	675	702	676	685	681	661	675	679	654	658	607	678	8,939	0.04%
17/18	248	686	655	670	684	692	694	692	647	659	660	656	646	606	8,895	-0.49%
18/19	236	637	686	645	693	702	675	699	673	643	642	665	653	633	8,882	-0.15%
19/20	243	632	616	672	640	675	712	668	680	667	631	624	654	611	8,725	-1.77%
20/21	189	583	554	548	595	571	612	665	594	644	656	589	579	611	7,990	-8.42%
21/22	0	639	599	557	590	593	584	615	653	581	600	633	593	624	7,861	-1.61%
22/23	0	622	641	598	557	594	590	583	629	653	600	603	652	619	7,941	1.02%
23/24	0	608	624	640	598	561	591	589	597	629	652	603	622	678	7,992	0.64%
24/25	0	626	610	623	640	602	558	590	603	597	609	655	622	648	7,983	-0.11%
25/26	0	622	628	609	623	644	599	557	604	603	597	612	674	648	8,020	0.46%



## KENAI PENINSULA BOROUGH SCHOOL DISTRICT 2021 - 2022 Budget General Fund - Staffing in FTE's

Loc	School or Department	FY15 Actual	FY16 Actual	FY17 Actual	FY18 Actual	FY19 Actual	FY20 Actual	Current FY21 Budget	Projected FY22 Budget	Change FY20 Current To FY21
65	Aurora Borealis Charter School	18.70	18.18	18.73	18.92	18.97	18.96	18.90	18.81	(0.09)
31	Chapman Elementary School	13.38	13.53	13.45	13.99	15.36	15.54	16.82	16.87	0.05
80	Connections/Alternative Programs	19.50	17.25	17.75	24.75	24.92	24.35	29.97	31.85	1.88
32	Cooper Landing School	3.62	3.50	3.50	3.40	3.40	3.40	3.41	3.41	-
68	Fireweed Academy Charter School	12.11	12.61	11.94	13.75	13.17	14.32	12.74	12.74	-
66	Homer Flex School	5.89	5.91	6.11	6.10	6.02	6.02	6.02	6.07	0.05
06	Homer High School	48.58	47.18	45.23	47.70	48.10	44.00	43.20	38.70	(4.50)
13	Homer Middle School	23.40	24.28	24.72	25.14	26.84	24.36	24.26	22.21	(2.05)
35	Hope Elementary/High School	3.87	3.99	3.85	3.50	3.67	5.36	4.74	3.84	(0.90)
56	Kachemak Selo Elementary/High School	10.84	9.13	8.15	7.84	7.49	8.37	7.31	7.21	(0.10)
63	Kaleidoscope Charter School	26.89	27.05	28.81	26.67	25.32	26.83	27.03	26.98	(0.05)
48	K-Beach Elementary School	39.18	40.44	41.70	40.14	40.97	41.93	42.55	31.55	(11.00)
67	Kenai Alternative School	8.33	9.31	11.22	11.29	11.11	11.24	10.54	11.17	0.63
07	Kenai Central High School	52.45	51.66	50.58	47.84	46.82	49.22	49.50	43.00	(6.50)
11	Kenai Middle School	37.80	36.89	37.20	37.50	37.08	40.36	42.86	35.86	(7.00)
15	Marathon	1.00	1.00	1.00	1.00	1.00	1.00	1.00	1.00	-
47	McNeil Canyon Elementary School	14.85	13.29	12.91	12.96	12.46	12.01	12.01	11.96	(0.05)
37	Moose Pass Elementary School	3.62	3.54	3.51	3.42	3.38	3.33	3.33	3.33	-
51	Mountain View Elementary School	49.98	51.05	52.49	53.14	54.24	52.18	49.93	45.93	(4.00)
34	Nanwalek Elementary/High School	11.59	13.79	12.62	11.74	11.54	11.45	12.45	11.95	(0.50)
10	Nikiski Middle/Senior High School	49.07	46.17	43.44	43.21	44.46	41.36	40.71	32.11	(8.60)
52	Nikiski North Star Elementary School	36.22	37.47	36.53	35.24	33.74	34.25	31.15	25.09	(6.06)
38	Nikolaevsk Elementary/High School	9.24	9.84	8.84	9.84	9.84	8.34	7.34	6.04	(1.30)
02	Ninilchik Elementary/High School	19.59	20.27	19.12	16.87	16.66	16.26	16.31	11.31	(5.00)
33	Paul Banks Elementary School	24.56	25.21	26.09	28.23	29.20	31.57	28.78	27.46	(1.32)
40	Port Graham Elementary/High School	5.14	4.50	5.18	5.13	5.69	5.91	5.76	4.81	(0.95)
49	Razdolna Elementary/High School	10.67	10.74	11.32	10.89	11.25	11.53	11.56	10.06	(1.50)
46	Redoubt Elementary School	39.42	36.70	33.90	36.89	37.44	39.66	39.34	33.48	(5.86)
16	River City Academy	8.62	8.98	8.82	8.94	8.89	7.34	7.30	7.60	0.30
80	Seward High School	21.83	22.63	21.43	22.35	22.78	18.54	19.59	13.24	(6.35)
14	Seward Middle	14.10	16.30	16.02	15.75	15.75	14.28	16.22	11.32	(4.90)
05	Skyview High School	-	-	-	-	-	-	-	-	-

2021-2022 Budget General Fund - Staffing in FTE's

Loc	School or Department	FY15 Actual	FY16 Actual	FY17 Actual	FY18 Actual	FY19 Actual	FY20 Actual	Current FY21 Budget	Projected FY22 Budget	Change FY20 Current To FY21
12	Skyview Middle School	48.70	51.97	48.46	46.94	45.74	45.92	43.55	35.55	(8.00)
43	Soldotna Elementary School	36.93	38.47	38.24	33.83	33.68	35.78	35.41	31.71	(3.70)
09	Soldotna High School	67.38	67.55	66.33	63.99	65.09	72.41	71.33	60.08	(11.25)
64	Soldotna Montessori Charter School	20.97	21.73	19.51	20.51	20.49	20.14	20.49	20.49	` -
17	Soldotna Prep	22.63	20.99	26.36	25.29	23.81	-	-	-	-
44	Sterling Elementary School	26.43	28.14	26.64	26.99	25.02	21.48	21.30	18.30	(3.00)
03	Susan B. English School	9.41	8.80	7.34	7.06	6.14	6.74	6.96	6.96	-
01	Tebughna School	4.96	4.96	5.51	5.51	5.46	4.16	4.98	4.13	(0.85)
45	Tustumena Elementary School	20.63	21.38	22.05	21.15	21.10	19.52	18.85	15.75	(3.10)
53	Voznesenka Elementary/High School	15.22	15.84	14.84	13.95	13.58	13.88	15.79	16.76	0.97
50	West Homer Elementary School	35.24	34.79	34.84	30.80	32.60	33.66	34.11	30.11	(4.00)
42	William H. Seward Elementary School	31.30	29.35	31.75	30.54	30.47	29.14	27.53	24.53	(3.00)
70	Board of Education	0.50	0.50	0.50	0.50	0.50	0.50	0.50	0.50	-
71	Office of the Superintendent	2.50	2.50	2.50	2.50	2.50	1.50	1.50	1.50	-
72	Assistant Superintendent Admin Svcs	1.50	1.50	1.00	2.00	2.00	2.00	2.00	1.00	(1.00)
73	Assistant Superintendent Instruction	2.00	2.00	2.00	2.00	2.00	1.00	2.00	2.00	-
74	Fiscal Services	9.50	9.50	9.00	8.00	8.00	8.00	8.00	8.00	-
75	Planning and Operations	3.00	2.00	1.50	1.53	1.78	1.78	2.03	2.03	-
76	Purchasing and Warehouse	7.50	8.75	8.75	8.75	7.75	7.75	7.75	7.75	-
77	Human Resources	8.00	8.00	7.00	6.00	6.00	6.50	7.00	7.00	-
78	Information Services	13.00	13.00	13.00	12.00	12.00	12.50	13.00	13.00	-
79	E-Rate	-	-	-	-	-	-	-	-	-
81	Pupil Services Instruction	33.85	32.55	29.05	26.24	29.57	25.58	28.04	27.02	(1.02)
82	Schools & Compliance	-	-	-	-	-	2.00	2.15	1.15	(1.00)
83	Districtwide Instruction	4.50	4.50	4.50	4.00	4.00	4.00	4.00	-	(4.00)
84	Elementary Ed/Curriculum	8.00	7.56	5.25	4.95	5.25	4.00	4.00	4.00	-
85	Innovation/Strategic Planning	13.28	11.98	11.19	4.67	4.77	7.54	2.60	3.60	1.00
86	Professional Learning/Federal Programs	12.91	14.21	13.76	3.60	4.10	1.45	1.51	1.76	0.25
87	Nursing Services	4.16	3.46	3.42	3.90	4.44	5.86	5.83	5.83	-
88	Communications	-	-	-	-	-	1.00	1.00	1.00	-
96	Unallocated	1.99	7.40	7.00	1.50	4.50	3.00	1.80	4.00	2.20
	TOTALS	1,110.03	1,115.77	1,097.45	1,062.83	1,069.90	1,042.06	1,037.64	922.47	(115.17)

## Kenai Peninsula Borough School District 2021 - 2022 Budget Staff - All Funds

_											Bud	dget
-	FY11	FY12	FY13	FY14	FY15	FY16	FY17	FY18	FY19	FY20	FY21	FY22
Support Staff												
C/O Administrators	3.00	3.00	4.00	5.00	5.00	6.00	5.00	5.00	5.00	5.00	5.00	5.00
Aides	210.50	217.99	213.37	207.41	210.80	206.25	216.15	210.91	229.67	205.52	202.31	202.44
Secretaries	97.07	101.32	101.51	103.60	101.49	98.41	93.38	90.94	92.42	89.17	87.43	82.93
Custodians	85.57	85.69	84.88	85.67	85.23	84.78	85.23	75.76	74.89	73.14	72.95	69.95
Food Service	39.17	43.36	45.12	46.40	46.59	44.90	46.11	43.82	44.58	42.63	42.60	42.60
Warehouse	7.50	7.50	7.50	7.50	7.50	8.75	8.75	8.75	7.75	7.75	7.75	7.75
Information Services	14.00	14.00	13.00	13.00	13.00	13.00	13.00	12.00	12.00	12.50	13.00	13.00
Other Support	40.83	40.33	40.33	41.58	40.23	38.61	38.49	38.23	36.97	38.04	38.13	38.76
Total Support Staff	497.64	513.19	509.71	510.16	509.84	500.70	506.11	485.41	503.28	473.75	469.17	462.43
Certficated Staff												
C/O Administrators	8.00	8.00	7.30	7.05	6.60	6.36	6.05	6.05	6.05	6.05	6.05	5.90
Principals/Asst Principals	40.60	42.60	42.61	42.83	40.88	40.63	38.99	38.70	38.30	38.50	37.30	33.20
Classroom Teachers	520.15	521.65	512.45	523.60	513.16	514.89	503.25	494.60	497.61	474.06	474.80	422.10
Special Education Teachers	139.65	141.70	142.95	142.45	143.45	142.55	141.55	139.00	140.55	140.95	142.75	142.75
Other Certified Staff	30.45	26.00	26.50	26.00	27.55	26.10	25.70	24.95	27.65	27.50	25.10	29.10
Total Certificated Staff	738.85	739.95	731.81	741.93	731.64	730.53	715.54	703.30	710.16	687.06	686.00	633.05
Total Staff	1,236.49	1,253.14	1,241.52	1,252.09	1,241.48	1,231.23	1,221.65	1,188.71	1,213.44	1,160.81	1,155.17	1,095.48

2021 - 2022 Instructional and Office Supply Allocations

		Enrollr	nent			Fur	nding	
School	P/K-6	7-8	9-12	Total K-12	K-6	7-8	9-12	Total
65 Aurora Borealis Charter *	151	21	-	172	\$ -	\$ -	\$ -	\$ -
31 Chapman	103	21	-	124	7,861	1,943	-	9,804
80 Connections **	676	206	407	1,289	-	-	_	-
32 Cooper Landing	11	-	1	12	986	_	111	1,097
68 Fireweed Academy Charter *	112	_	-	112	-	-	_	-
66 Homer Flex	_	_	30	30	-	-	3,664	3,664
06 Homer High	_	_	360	360	-	-	39,496	39,496
13 Homer Middle	_	169	-	169	-	15,636		15,636
35 Hope	18	4	8	30	1,614	416	977	3,006
56 Kachemak Selo	20	3	8	31	1,640	295	923	2,858
63 Kaleidoscope Charter*	260	_	_	260	-	-	-	-
48 K-Beach Elementary	302	_	_	302	23,049	_	_	23.049
67 Kenai Alternative	-	-	65	65		_	7,500	7,500
07 Kenai Central	_	_	403	403	-	_	44,213	44,213
11 Kenai Middle	99	246	-	345	7,556	22,760		30,316
15 Marathon ***	-		10	10	-	,	1,221	1,221
47 McNeil Canyon	106	_	-	106	8,090	_	-,	8,090
37 Moose Pass	17	1	_	18	1,524	104	_	1,628
51 Mountain View	338		_	338	25,796	-	_	25,796
34 Nanwalek	44	9	22	75	4.071	995	2.875	7.941
10 Nikiski Middle/Sr High	43	80	177	300	2.984	7.402	19,419	29.804
52 Nikiski North Star	184	-		184	14,043	- 7,402	10,410	14,043
38 Nikolaevsk	11	6	12	29	902	538	1,385	2,824
02 Ninilchik	39	12	29	80	2,976	1,110	3,182	7,268
33 Paul Banks	154	-	-	154	11,753	1,110	3,102	11,753
40 Port Graham	19	6	10	35	1,758	664	1,307	3,728
49 Razdolna	37	11	40	88	3,317	1,143	4,439	8,899
46 Redoubt Elementary	230	- !!	40	230	17,554	1,143	4,433	17,554
16 River City Academy	230	31	98	129	17,554	2,868	10,752	13,620
08 Seward High	-	-	136	136	_	2,000	14,921	14,921
14 Seward Middle	40	71	-	111	3,053	6,569	14,321	9,622
12 Skyview Middle School	40	308		308	3,055	28,496	-	28,496
43 Soldotna Elementary	212	300	-	212	16,180	20,490	-	16,180
09 Soldotna High		-	591	591	10,100	-	64,839	64,839
64 Soldotna Montessori Charter *	165	-	391	165	-	-	04,039	04,039
	148	-		148	11,295	-		11,295
44 Sterling Elementary	35	9	6	50	3,238	995	784	5,018
03 Susan B. English 01 Tebughna	35 14	4	8	26	3,238 1,295	995 442	1,045	2,783
45 Tustumena	127	4	8	26 127	9.693	442	1,045	9,693
		- 10	-		-,	1 400	2 100	-,
53 Voznesenka	76 200	16	29	121	5,800	1,480	3,182	10,462
50 West Homer	200	_	_	200	15,264	-	-	15,264
42 William H. Seward Elementary	186	<u>-</u>	<del></del>	186	14,196			14,196
TOTAL	4,177	1,234	2,450	7,861	\$ 217,486	\$ 93,857	\$ 226,232	\$ 537,575

<sup>\*</sup> Charter school's budgets are not tied to the supply formula.

<sup>\*\*</sup> The Connections Program receives a composite student allocation in lieu of a categorical appropriation for instructional and office supplies.

<sup>\*\*\*</sup> Marathon enrollment projection is based on number of beds funded by the state.

2021 - 2022 Custodial Supply Allocation

	Building	Number of	Portable	Total	Auditorium		Supply
	Square Footage	Portables	Square Footage	Square Footage	Size	Multiplier	Budget
Aurora Borealis Charter *	_	_	_	_		0.099	\$ -
Chapman	25,348	2	1,920	27,268		0.099	2,700
Connections	20,040	-	1,020	-		0.000	500
Cooper Landing **	8,324	1	960	9,284		0.099	1,100
Fireweed Academy Charter *	-		-	-		-	
Greatland Adventure Academy	/* -						
Homer Flex **	, 5,405	_	_	5,405		0.099	1,100
Homer High	158,200	_	_	158,200	Intermediate	0.143	25,923
Homer Middle	65,556	_	_	65,556	momodiato	0.121	7,932
Hope	13,500	_	_	13,500		0.099	1,337
Kachemak Selo **	5,468	_	_	5,468		0.099	1,100
Kaleidoscope Charter *	-	_	_	-		-	
K-Beach	46,935	4	3,840	50,775		0.099	5,027
Kenai Alternative	14,895		-	14,895		0.099	1,475
Kenai Central	189,007	1	960	189,967	Large	0.143	32,665
Kenai Elem	-	2	1,920	1,920	Largo	-	-
Kenai Middle	85,476	1	960	86,436		0.121	10,459
Marathon	-		-	-		0.121	-
McNeil Canyon	32,750	_	_	32,750		0.099	3,242
Moose Pass **	8,989	_	_	8,989		0.099	1,100
Mountain View	50,000	3	2,880	52,880		0.099	5,235
Nanwalek	14,832	-	-	14,832		0.099	1,468
Nikiski Middle/Sr	117,504	2	1,920	119,424	Intermediate	0.121	17,750
Nikiski North Star	50,000	-	1,520	50,000	intormediate	0.099	4,950
Nikolaevsk	24,282	_	_	24,282		0.121	2,938
Ninilchik	55,277	_	_	55,277		0.143	7,905
Paul Banks	33,414	3	2,880	36,294		0.099	3,593
Port Graham	12,568	-	2,000	12,568		0.099	1,244
Razdolna ***	2,948	1	960	3,908		0.099	1,100
Redoubt	46,639	1	960	47,599		0.099	4,712
River City Academy **	-0,000		-	-1,000		0.143	1,100
Seward High	75,373	_	_	75,373	Small	0.143	12,978
Seward Middle	37,500	_	_	37,500	Omaii	0.121	4,538
Skyview Middle School	117,101	_	_	117,101		0.143	16,745
Soldotna Elem	54,177	_	_	54,177		0.099	5,364
Soldotna High	154,637	4	3,840	158,477	Large	0.143	28,162
Soldotna Montessori Charter *		1	960	150,477	Large	0.143	20,102
Sterling	33,844	2	1,920	35,764		0.099	3,541
Susan B English	59,208	_	1,520	59,208		0.143	8,467
Tebughna	25,976	_	-	25,976		0.099	2,572
Tustumena	46,679	_	_	46,679		0.099	4,621
Voznesenka **	5,200	3	2,880	8,080		0.099	1,100
West Homer	52,500	-	2,000	52,500		0.099	5,198
William H. Seward Elementary		<u></u> _	<u>-</u> _	52,199		0.099	5,168
	1,781,711	31	29,760	1,810,511			\$ 246,109

<sup>\*</sup> The Connections Program and Charter Schools receive a composite allocation in lieu of a categorical appropriation for custodial supplies.

<sup>\*\*</sup> Schools with 150 or less students receive a minimum allocation of \$1,100.

2021 - 2022 Copy Allocation

		2021 - 2022 Co	py Allocation		
					-4408 Object
		Projected	150 Copies	Copies	0.0058 per copy
Loc#	Name	Enrollment	Per Month	Per Year	Budget
65	Aurora Borealis Charter *	172	-	-	-
31	Chapman	124	18,600	223,200	1,295
80	Connections***	1289	38,670	464,040	2,691
32	Cooper Landing	12	1,800	21,600	125
68	Fireweed Academy Charter *	112	, <u>-</u>	· -	-
66	Homer Flex **	30	4,500	54,000	313
06	Homer High	360	54,000	648,000	3,758
13	Homer Middle	169	25,350	304,200	1,764
35	Hope	30	4,500	54,000	313
56	Kachemak Selo	31	4,650	55,800	324
63	Kaleidoscope Charter*	260	-,,,,,	-	-
48	K-Beach	302	45,300	543,600	3,153
67	Kenai Alternative **	65	9,750	117,000	679
07	Kenai Central	403	60,450	725,400	4,207
11	Kenai Middle	345	51,750	621,000	3,602
15	Marathon	10	1,500	18,000	104
47	McNeil Canyon	106	15,900	190,800	1,107
37	Moose Pass	18	2,700	32,400	188
51	Mountain View	338	50,700	608,400	3,529
34	Nanwalek	75	11,250	135,000	783
10	Nikiski Middle/Sr	300	45,000	540,000	3,132
52	Nikiski North Star	184	27,600	331,200	1,921
38	Nikolaevsk	29	4,350	52,200	303
02	Ninilchik	80	12,000	144,000	835
33	Paul Banks	154	23,100	277,200	1,608
40	Port Graham	35	5,250	63,000	365
49	Razdolna	88	13,200	158,400	919
46	Redoubt	230	34,500	414,000	2,401
16	River City Academy	129	19,350	232,200	1,347
08	Seward High	136	20,400	244,800	1,420
14	Seward Middle	111	16,650	199,800	1,159
12	Skyview Middle School	308	46,200	554,400	3,216
43	Soldotna Elem	212	31,800	381,600	2,213
09	Soldotna High	591	88,650	1,063,800	2,213 6,170
64	Soldotna Montessori Charter		00,000	1,063,600	0,170
44			22 200	266 400	1 5 1 5
	Sterling	148	22,200	266,400	1,545
03	Susan B English	50	7,500	90,000	522
01 45	Tebughna	26	3,900	46,800	271
	Tustumena	127	19,050	228,600	1,326
53	Voznesenka	121	18,150	217,800	1,263
50	West Homer	200	30,000	360,000	2,088
42	William H. Seward Elementar	ry 186	27,900	334,800	1,942
	<b>-</b> .	-1 7004	040 400	44.047.440	00.004
	Tot	tal <u>7,861</u>	918,120	11,017,440	63,901

<sup>\*</sup> Charter schools budgets are not tied to the copy allocation formulas.

\*\* Homer Flex and Kenai Alternative enrollment projected with board approved number.

\*\*\* Connections is calculated at 30 copies per month.

## KENAI PENINSULA BOROUGH SCHOOL DISTRICT BALANCE SHEET GOVERNMENTAL FUNDS June 30, 2020

			М	ajor Funds				Non-Major Funds Other	G	Total overnmental
		General	F	Equipment		Title I	Go	overnmental	G	Funds
<u>ASSETS</u>				_ qa.pot						
Assets:										
Cash	\$	11,945	\$	_	\$	_	\$	_	\$	11,945
Equity in Central Treasury	Ψ	23,207,507	Ψ	3,456,219	Ψ	_	Ψ	2,258,615	Ψ	28,922,341
Accounts Receivable		154,027		-		_		-		154,027
Prepaid Items		1,623,559		_		_		_		1,623,559
Due from Other Governments		-		_		1,683,581		967,053		2,650,634
Due from Special Revenue Funds		2,518,741		_		-		-		2,518,741
Inventories		804,141		-		-		245,154		1,049,295
Total Assets	\$	28,319,920	\$	3,456,219	\$	1,683,581	\$	3,470,822	\$	36,930,542
LIABILITIES AND FUND BALANCES										
Liabilities:										
Accounts Payable	\$	933,073	\$	_	\$	_	\$	3,646	\$	936,719
Accrued Liabilities	*	7,538,917	*	_	Ψ.	_	*	-	Ψ	7,538,917
Due to General Fund		-		-		1,683,581		835,160		2,518,741
Total Liabilities		8,471,990		-		1,683,581		838,806		10,994,377
Fund Balances:		_		_		_		_		_
Nonspendable:										
Inventories		804,141		_		_		245,154		1,049,295
Prepaid Items		1,623,559		-		-		-		1,623,559
Restricted for:										
Home School Carry-over		873,911								873,911
Facilities Maintenance		1,142,463		_		-		-		1,142,463
Special Revenue Funds		1,142,403						1,264,106		1,142,403
·								1,204,100		1,204,100
Committed:										
Minimum Fund Balance Policy		4,366,075		-		-		-		4,366,075
Equipment Fund		-		3,456,219		-		-		3,456,219
Student Nutrition Services		-		-		-		1,130,630		1,130,630
Community Theater		-		-		-		37,102		37,102
Assigned to:										
School Incentive Purchases		715,705		-		-		-		715,705
Property, Casualty, and Liability Insurance		750,000		-		-		-		750,000
Professional - Technical Services		407,021		-		-		-		407,021
Utility Services		45,404		-		-		-		45,404
Purchased Services		7,793		-		-		-		7,793
Supplies		351,571		-		-		-		351,571
Other Expenses		1,174,349		-		-		-		1,174,349
Equipment		117,332		-		-		-		117,332
Subsequent Year Operations		5,791,384		-		-		-		5,791,384
Unassigned		1,677,222						(44,976)		1,632,246
Total Fund Balances		19,847,930		3,456,219				2,632,016		25,936,165
Total Liabilities and Fund Balances	\$	28,319,920	\$	3,456,219	\$	1,683,581	\$	3,470,822	\$	36,930,542

The notes to the basic financial statements are an integral part of this statement.

## **Account Structure Components**

CODE STRUCTURE:	<u>Fund</u>	<u>Location</u>	<u>Function</u>	<u>Program</u>	<u>Object</u>
	XXX	XX	XXXX	XXXX	XXXX

A fiscal and accounting entity with a self-balancing set of accounts recording cash and other financial resources, together with all related liabilities, and residual equities or balances, and changes therein, which are segregated for the purpose of carrying on specific activities or attaining certain objectives in accordance with special regulations, restrictions, or limitations.

For purposes of budget building, the "100 School Operating (General Fund)" is used.

## **FUND CODES**

100	School Operating (General Fund)	260	Title III-A, English Lang. Acquisit.	300	McKinney-Vento Homeless
201	State Staff Dev Mini-Grants	263	Governor's Alternative Grant	350	Title VI - Indian Education
205	Pupil Transportation	265	Carl Perkins - Basic	356	Gear Up
214	Statewide Alaska Mentorship	266	Title VI-B	371	Corporate Grants
221	AK Works	272	Upward Bound/UAF	372	Community Theater
255	Food Service	281	Migrant Education	375	Equipment Fund
260	Title I-A	284	Youth in Detention	379	School Incentive
260	Title I-C, Migrant Education	289	Governor's Drug Prevention	500	Capital Project
260	Title I-D, Neglected & Delinquent	295	School Improvement	710	Pupil Activity
260	Title II-A, Professional Devel.	298	Title I-D, Delinquent		

CODE STRUCTURE:	<u>Fund</u>	<u>Location</u>	<u>Function</u>	<u>Program</u>	<u>Object</u>
	XXX	XX	XXXX	XXXX	XXXX

Location codes are used to identify the site for a particular budget. (Example, school or department)

### **LOCATION CODES:**

### **Account Structure Components**

CODE STRUCTURE:	<u>Fund</u>	Location	<u>Function</u>	<u>Program</u>	<u>Object</u>
	XXX	XX	XXXX	XXXX	XXXX

### **FUNCTION CODES**

**FUNCTION** describes a broad classification of financial activities within a fund which provides for the reporting of financial information in a manner which is useful to school boards, superintendents, the Department of Education and the Legislature and in some instances provides for the accumulation of expenditures in such a manner as to show compliance with law or regulation.

4100	Regular Instruction	4511	Board of Education
4120	Bilingual/Bicultural Instruction	4512	Office of the Superintendent
4130	Gifted/Talented Instruction	4513	Asst Supt Instruction
4140	Alternative Instruction	4515	Public Relations
4160	Vocational Instruction	4551	Fiscal Services
4200	Special Education Instruction	4552	Internal Services
4220	Special Ed Support Services-Students	4553	Asst Supt Human Resources
4320	Guidance Services	4555	Data Processing Services
4330	Health Services	4556	Asst Supt Operations & Business
4350	Support Services-Instruction	4600	Operation & Maintenance of Plant
4352	Library Services	4700	Pupil Activities
4354	Inservice	4760	Pupil Transportation
4400	School Administration	4780	Community Services
4450	School Administration Support	4790	Food Services

## **FUNCTION CODES AND DESCRIPTIONS**

## 4100 REGULAR INSTRUCTION

Activities dealing with the teaching of pupils and curricular support for the classroom or in some instances in the home or hospital. Instruction costs for vocational education, special education, bilingual, or correspondence pupil functions are <u>not</u> classified under the regular instruction function. Such costs are classified under separate function. Classified under this function would be salaries for classroom teacher, aides who assist with regular instruction and secretaries or clerks who work for teachers and substitute employees. Employee benefits, teaching supplies, textbooks and equipment used in the classroom in the regular instruction teaching process, equipment repair, and travel between schools and/or other locations for instructional purposes are coded to this function. Inservice teacher training and conferences or workshops that are of benefit to teachers for staff development are <u>not</u> classified as instruction expenses (they are classified under support services for instruction). Salaries and related costs of principals and counselors are <u>not</u> classified under any of the instruction functions. Student instructional travel for field trips and curricular related activities are included in this function.

### 4120 BILINGUAL/BICULTURAL EDUCATION INSTRUCTION

Costs of instruction designed for children of limited English-speaking ability are classified under this function. Costs include salaries for classroom teachers, teacher aides, support staff for bilingual/bicultural education, and substitute employees. Employee benefits, teaching supplies, textbooks, equipment used in the classroom in the teaching process, equipment repair, and travel between schools and/or other location for bilingual/bicultural instructional purposes. Specific bilingual/bicultural inservice teacher training, conferences or workshops for bilingual/bicultural education teacher's staff development are included in this function.

# Account Structure Components

#### 4130 GIFTED/TALENTED INSTRUCTION

Activities dealing with the teaching of pupils who exhibit outstanding intellect, ability or creative talent. Classified under this function would be salaries of gifted talented teachers, teacher aides, substitute employees, employee benefits, teaching supplies, textbooks, classroom equipment, equipment repair, and travel between schools and/or other location for gifted/talented instructional purposes. Objects of expense for testing of gifted/talented and inservice teacher training are classified here.

#### 4140 <u>ALTERNATIVE INSTRUCTION</u>

Activities dealing directly with the teaching of pupils when the primary medium of instruction is written communication between the instructor at one physical location and the pupil at another physical location when the student does not attend a designated school on a regular basis. Classified under this function would be salaries for teachers, aides, substitute employees, employee benefits, teaching supplies, textbooks, equipment, equipment repair, and travel to visit correspondence pupils, the cost of courses and postage.

#### 4160 VOCATIONAL EDUCATION INSTRUCTION

Activities dealing with costs of instruction including curricular support of State approved vocational education classes. Classified under this function would be salaries of vocational education classroom teachers, substitutes and teacher aides, employee benefits, teaching supplies, textbooks, instructional equipment, equipment repair costs, and travel between schools and/or other locations for vocational instructional purposes.

# 4200 SPECIAL EDUCATION INSTRUCTION

Activities dealing with the teaching of handicapped pupils in the classroom or other facility. Under this function would be classified those costs of instruction of the child who deviates from the average or normal child in mental, physical or social characteristics to such an extent that s/he requires a modification of school practices or special education services in order to develop to his/her maximum capacity. Classified under this function are salaries for teacher, aides, substitute employees, employee benefits, teaching supplies, textbooks, equipment, equipment repair, and travel between schools and/or other location for special education purposes. Specific inservice teacher training, conferences or workshops for special education teacher's staff development are classified under this function. General instructional inservice involving special education teachers are not classified under this function (Districtwide Inservice). (Note: costs for special education guidance, health services, social work, psychological services, speech pathology services, audiology services, and physical therapy services are recorded in Function 4220.)

#### 4220 SPECIAL EDUCATION SUPPORT SERVICES - STUDENTS

Includes all special education guidance, health services, social work, psychological services, speech pathology services, audiology services, and physical therapy services provided to students as the result of an IEP. The special education director/coordinator is classified under this function. Classified under this function are salaries for teachers, specialists, aides, substitute employees, employee benefits, teaching supplies, textbooks, equipment used in the classroom, equipment, equipment repair, and travel between schools and/or other location for special education purposes. Specific inservice teacher training, conferences or workshops for staff development are classified under this function. General instructional inservice is <u>not</u> classified under this function (Districtwide Inservice).

Account Structure Components

#### 4320 GUIDANCE SERVICES

Activities designed to help pupils assess and understand their abilities, aptitudes, interests, environmental factors and educational needs; assist pupils in increasing their understanding of educational and career opportunities; and aid pupils in the formulation of realistic goals. Classified under this function are salaries for counselors, aides, substitute employees, employee benefits, teaching supplies, textbooks, equipment, equipment repair, and travel between schools and/or other location. Specific inservice teacher training, conferences or workshops for counseling staff development, is classified under this function. General instructional inservice involving counselors are <u>not</u> classified under this function.

# 4330 HEALTH SERVICES

Activities which pertain to physical and mental health pupil services which are not direct instruction. Classified under this function are salaries for nurses, substitute employees, employee benefits, nursing supplies, equipment, equipment repair, and travel between schools and/or other location. Specific nurses training, conferences or workshops for nursing staff development are classified under this function. General inservice costs involving nurses are not classified under this function.

#### 4350 SUPPORT SERVICES - INSTRUCTION

Activities which assist instructional staff with the content and process of providing learning experience for students. This includes the cost of non-teaching directors and/or coordinators of instructional programs, librarians and library aides. Classified under this function are salaries for administrators, support staff, substitute employees, employee benefits, supplies, equipment, equipment repair, and travel between schools and/or other location.

# 4352 LIBRARY SERVICE

Pertains to the cost of organizing and maintaining libraries. Classified under this function would be salaries of librarians, library aides, substitute employees, employee benefits, supplies, books, equipment, equipment repair, and travel between schools and/or other location.

#### 4354 <u>INSERVICE</u>

Pertains to general instruction of teaching staff including teacher training, conferences, workshops, and staff development related expenses including membership in staff development networks. Instruction related inservice substitute salaries, employee benefits, supplies, materials, travel and conference fees are coded to this function.

# 4400 SCHOOL ADMINISTRATION

Pertains to activities of overall management, direction and leadership of a school. This includes general supervision of the school, evaluation of school staff members, assignment of duties to staff members, and coordination of school instructional activities. Included here are certificated school administration staff including principals and head teachers while not in the classroom teaching. Also included are other corresponding expenditures related to principals, and head teachers. Examples of the types of expenditures to include are certificated salaries, employee benefits, supplies, communication expenditures, travel, dues and fees. General office expense such as copy machines for school administration is recorded in function 450.

Account Structure Components

#### 4450 SCHOOL ADMINISTRATION SUPPORT

Activities that support function 400 in the overall management of a school. Included are the non certificated school administration staff including secretaries and clerks. Also included are personnel with applicable training who are directly assigned to social work and attendance. The time spent on attendance recording and reporting on a district wide basis is charged to district administration support services, function 550. Secretarial or other general duties should be recorded in their respective functions. Examples of the types of expenditures to include are salaries and employee benefits.

#### 45xx **DISTRICT ADMINISTRATION**

1511

Activities relating to the broad overall executive and general administration of the school system and the elected body which has been created according to State law.

4511	Board of Education
4512	Office of the Superintendent
4513	Assistant Superintendent
4515	Public Relations
4551	Fiscal Services
4552	Internal Services
4553	Staff Services
4555	Information Services
4556	Assistant Superintendent

Salaries for administrators, support staff, substitute and temporary employees, employee benefits, supplies, equipment, equipment repair, travel, telephone, postage, supplies, and dues are included in these functions.

#### 4600 **OPERATION AND MAINTENANCE OF PLANT**

Consists of activities involved with keeping buildings open and ready for use. Included under this function are custodial and substitute employee salaries, employee benefits, building rental expenses, utilities, equipment, equipment repair, supplies and the cost of property and vehicle insurance for school facilities and vehicles.

#### 4700 **PUPIL ACTIVITY**

Used in the School Operating Fund and Pupil Activity Fund for activities relating to student activities (clubs, interscholastic activities, etc.). The director or coordinator of activities and other staff salaries are expensed to this function. Extra duty compensation paid for activity contracts, employee benefits, and travel for all extracurricular activities are included in this category. Band, chorus, swimming and other athletic activities for students and staff or chaperones are compiled here.

#### 4760 **PUPIL TRANSPORTATION**

Includes costs for transportation of students between home and school and administrative costs for managing the student transportation system. Salaries for coordinators, bus drivers, support staff, substitute and temporary employees, employee benefits, supplies, equipment, equipment repair, travel, telephone, postage, supplies, transportation contracts and dues are included in this function.

**Account Structure Components** 

#### 4780 <u>COMMUNITY SERVICES</u>

Community Services are comprised of those activities that are not directly related to providing education for pupils in a public school. Community Services consists of those services provided by the school or school system for purposes relating to the community as a whole or some segment of the community. Salaries for coordinators, substitute and temporary employees, employee benefits, supplies, equipment, equipment repair, travel, telephone, postage, supplies, and dues are included in these functions.

# 4790 <u>FOOD SERVICES</u>

This function accounts for those non-instructional activities involved with the management and operation of food service programs of the school or school system; the preparation and serving of regular and incidental meals, lunches or snacks in connection with school activities, and the delivery of food. This function is not used in the School Operating Fund. Salaries for coordinators, food service staff, support staff, substitute and temporary employees, employee benefits, food and milk, supplies, equipment, equipment repair, travel, telephone, postage, supplies, and dues are included in this function.

Account Structure Components

#### **OBJECT CODES - REVENUE ACCOUNT DESCRIPTIONS**

CODE STRUCTURE:Fund<br/>xxxLocation<br/>xxxFunction<br/>xxxProgram<br/>xxxxObject<br/>xxxx

<u>OBJECT</u> codes describe the financial activity represented by a specific transaction. Revenue object codes refer to the source and type of specific revenues. Expenditure object codes describe the service or commodity obtained as a result of a specific expenditure. Balance sheet object codes refer to the asset acquired, liability incurred, or balance in a specific fund.

#### 0011 CITY/BOROUGH – DIRECT APPROPRIATIONS

Monies distributed to the school district by direct appropriation from the local city or borough for general school purposes. (Required)

#### 0012 <u>SERVICES PERFORMED BY CITY/BOROUGH</u>

In kind services provided without charge by the local government unit (city or borough) in lieu of a cash appropriation or in addition to such an appropriation. Amounts credited to this account should be supported by appropriate documentation, preferably a billing from the governmental unit (city or borough). Examples of service which may be provided or paid for include: water, electricity, audits and maintenance of plant. (Required)

# 0020 FOOD SERVICES

Receipts from local food sales not reimbursed by State or Federal agencies. (Required)

#### 0021 TYPE A STUDENT MEAL SALES

Receipts from the sale of Type A lunches to students. (Optional)

### 0025 OTHER FOOD SALES

Receipts from food service programs which cannot be classified above. (Optional)

# 0040 OTHER LOCAL REVENUE

All other local revenues which are not classified in any of the required accounts above. Fees collected from students and adults for use of school district operated swimming pools. Monies collected from the rental of school facilities such as the gymnasium. Unrestricted cash donations to the school district for school purposes made by individuals or organizations. Prior year recovery, out-of-state tuition and transportation, community services, proceeds from sale of supplies, equipment rentals and parking fee receipts. In-kind contributions other than from cities and boroughs, such as tribal organizations. (Required)

# 0041 <u>TUITION FROM STUDENTS</u>

Tuition payments received from students enrolled in any instructional program for which a tuition fee is collected by the district. (Required)

# 0046 RENTAL

Receipts resulting from the rental of space, equipment, or other district assets. (optional)

#### 0050 REVENUE FROM STATE SOURCES

Object codes 050-099 have been reserved for revenue from State sources. (Required)

#### 0051 FOUNDATION PROGRAM

The basic appropriation of State monies allocated to each school district based on the foundation formula. (Optional)

**Account Structure Components** 

# 0100 REVENUE FROM FEDERAL SOURCES - DIRECT

Object codes 100-139 have been reserved for revenue from direct Federal sources. Object codes 150-189 have been reserved for Federal revenue received through the Alaska Department of Education. (Required)

#### 0150 FEDERAL ASSISTANCE THROUGH THE STATE OF ALASKA

Each district may develop its own revenue account listing of Federal grant revenue codes 151-189. (Required)

# 0162 USDA DONATED COMMODITIES AND PAYMENTS IN LIEU OF COMMODITIES

Value of USDA donated commodities received. (Optional)

0250

0210	PUPIL ACTIVITY REVENUE
0211	PUPIL ACTIVITY GATE RECEIPTS
0212	PUPIL ACTIVITY PICTURE RECEIPTS
0214	PUPIL ACTIVITY PARTICIPATION FEES
0215	PUPIL ACTIVITY FUND RAISING REVENUE
0216	PUPIL ACTIVITY FEE
0220	PUPIL ACTIVITY DONATIONS
0230	PROCEEDS FROM SALE OF PROPERTY AND EQUIPMENT (Optional)

TRANSFERS FROM OTHER FUNDS

Money received unconditionally from another fund without expectation of repayment. Such monies are other financing sources of the receiving fund. (Required)

**Account Structure Components** 

#### **OBJECT CODES – EXPENDITURE ACCOUNT DESCRIPTIONS**

CODE S	STRUCTURE: Fund	<u> </u>	Location Function	<b>Program</b>	<u>Object</u>
	XXX		xx xxxx	XXXX	XXXX
3110	Superintendent	3293	Long Term Sub - Support	4332	Telephone
3120	Asst. Supt - TRS	3294	Temporary Salaries-Support	4350	In-Kind Utilities
3130	Principal/Asst. Principal	3295	Overtime- Support	4360	Electricity
3140	Director/Coordinator - TRS	3296	Substitute-Certified w/o certificate		Fuel for Heating
3150	Teachers	3297	Officials	4401	Freight Costs
3161	Extra-Duty Compensation	3300	Leave - Support	4402	Purchased Services
3162	Emolument	3511	Health Care Costs	4408	Purchased Services - Copier
3171	Substitute-Certified w/certificate	3512	Life Insurance	4409	Purchased Services - Riso
3172	Tem-Certified w/Certificate	3520	Unemployment Insurance	4410	Rentals
3173	Long Term Sub - Certified	3541	Medicare-Certified	4430	Equip. Repair & Maintenance
3180	Specialists - Certified	3542	FICA Contribution	4501	Supplies
3190	Leave - Certified	3550	Teachers Retirement - TRS	4502	Discretional Material
3211	Asst. Supt - Classified	3560	Support Retirement - PERS	4503	Software
3212	Director/Coordinator - Classified	4100	Profess/Tech Services	4580	Gas & Oil
3220	Specialists - Nurse	4140	Profess/Tech- Legal	4590	Food
3230	Tutors/Aides	4150	Profess/Tech- Medical	4600	Milk
3240	Support Staff	4201	Travel - Meals	4850	Stipends
3250	Custodians	4202	Travel - Mileage	4901	Other Expenses
3260	Food Service Staff	4203	Travel - Other	4903	Professional Dues
3271	Bus Drivers	4250	Student/Co-Curricular Travel	4904	Physical Exam Reimbursement
3272	Bus Drivers Activity, Co-Curr.	4310	Water & Sewage	4950	Indirect Costs
3291	Substitute-Support	4320	Garbage	5101	Equipment-General
3292	Extra-Duty Compensation-Support	4331	Postage	5102	Equipment-Technology

# **OBJECT CODES AND DESCRIPTIONS**

<u>SALARIES</u> - are amounts paid under the payroll system for those who are in positions of a permanent nature or hired temporarily, including personnel substituting for those in permanent positions. Salary and benefit accounts are included in the numbers form 3110-3599. Other expenditures are recorded in the numbers from 4100-5500.

# **ACCOUNT CODES AND DESCRIPTIONS - PERSONNEL**

#### 3110 SUPERINTENDENT

A certificated individual who is chief administrator of a school district. Directs and coordinates activities concerned with administration of school system in accordance with Board of Education standards. This object code is used in function 4512 only.

# 3120 <u>ASSISTANT SUPERINTENDENT - Certified</u>

Assists superintendents in districtwide administrative duties. May act as chief administrator of district in superintendent's absence. This object code is used in function 4513 and 4553 only.

#### 3130 PRINCIPAL/ASSISTANT PRINCIPAL

Directs and coordinates educational, administrative, and counseling activities of primary or secondary attendance center. Chief administrator of school. May also include that portion of time that a head teacher is delegated administrative duties for a small attendance center. Assistant principal acts as chief administrator in principal's absence.

Account Structure Components

#### 3140 DIRECTOR/COORDINATOR - Certified

Individuals who have primary responsibilities in designated areas to plan, develop, analyze, and administer programs to provide educational opportunities for students or districtwide administrative functions. Included in this category are curriculum, special education, vocational, federal program professionals who belong to the Teachers Retirement System (TRS).

#### 3150 TEACHER

A certificated individual who works under a contract, is paid from the teacher salary schedule, and provides direct instruction to students.

# 3161 EXTRA DUTY COMPENSATION - Certified

A category used to record those expenses for extracurricular duties performed by certificated personnel, such as coaches, sponsors, advisors, etc.

#### 3162 EMOLUMENT

Emolument payments for certified employees for services outside the instructional day.

# 3171 SUBSTITUTES - Certified with Certificate

Substitute teachers who are required to have a teaching certificate as a condition of their employment.

# 3172 <u>TEMPORARY - Certified w/Certificate</u>

Temporary teachers who have a teaching certificate.

# 3173 <u>LONG TERM SUB – Certified</u>

Substitute teachers for employees on long-term leave.

# 3180 <u>SPECIALISTS - Certified</u>

Certificated individuals in the program areas of special education, gifted and talented, bilingual/bicultural and pupil support who perform services of a specialized nature. Examples in the area of special education are audiologist, physical or occupational therapist, psychologist; in the area of bilingual/bicultural: recognized expert; in the area of pupil support: social workers, attendance officers, counselors, and librarians.

#### 3190 <u>LEAVE - Certified</u>

Leave for certified employees requesting leave cash-outs per the negotiated agreement.

# 3211 <u>ADMINISTRATOR – Classified</u>

Assistant Superintendents in Districtwide administrative duties. May act as chief administrator of district in superintendent's absence.

#### 3212 DIRECTOR/COORDINATOR - Classified

Individuals who have primary responsibilities in designated areas to plan, develop, analyze, and administer districtwide functions. Included in this category are fiscal, data processing, and etc service individuals that belong to the Public Employees Retirement System (PERS).

**Account Structure Components** 

# 3220 <u>SPECIALISTS - NURSES</u>

Individuals who perform specialized services that are not certificated; these individuals belong PERS.

#### 3230 AIDES/TUTORS

Instructional personnel, for whom no certificate is required, who assist staff members to perform professional education teaching assignments.

#### 3240 SUPPORT STAFF

Individuals who perform administrative support services including such personnel as secretaries, bookkeepers, data processing clerks, attendance clerks, accounting clerks, technicians, and pool managers.

#### 3250 MAINTENANCE/CUSTODIAL

Individuals who are responsible for keeping the grounds, buildings and equipment in repair or daily upkeep.

# 3260 FOOD SERVICE STAFF

All individuals working in the food service program including cooks, assistant cooks, cashiers, dishwashers, deliverymen, and managers.

# 3272 BUS DRIVERS: ACTIVITY and/or CO-CURRICULAR

Personnel who transport students for activities, field trips, and co-curricular activities.

# 3291 SUBSTITUTES - SUPPORT STAFF

Individuals performing duties in the absence of regular employees for whom a certificate is not required.

### 3292 EXTRA DUTY COMPENSATION - Support

Individuals who perform extracurricular and are not certificated personnel, such as coaches, sponsors and advisors.

### 3293 <u>LONG TERM SUB – Support</u>

Substitutes for classified employees on long-term leave.

#### 3294 TEMPORARY SALARIES - SUPPORT

This category is used for support staff who perform duties on a short-term basis.

# 3295 <u>OVERTIME - SUPPORT</u>

Overtime for support staff is recorded in this account.

**Account Structure Components** 

#### 3296 SUBSTITUTES - Certified w/o certificate

Substitute teachers who do not have a teaching certificate.

#### 3297 OFFICIALS

Payments for individuals officiating at district athletic events who are not paid through an official's association.

#### 3300 LEAVE - Support

Leave for classified employees requesting leave cash-outs according to the negotiated agreement.

# 35xx BENEFITS

Amounts paid by the school system for the benefit of the employee, such as health care coverage, unemployment insurance, life insurance, retirement and physical exam reimbursement.

The fringe benefits for employees are based upon their actual salary and the actual cost of the fringe benefit, as we now know it.

# 3511 Health Care Costs

	CERTIFIED	<u>FY21</u>	<u>FY22</u>
3512 3520 3541 3550	Life Insurance including Spouse Insurance Unemployment Insurance Medicaid (certified) Teachers Retirement System (TRS)	.15 % .15 % 1.45 % <u>12.56 %</u> 14.61 %	.15 % .15 % 1.45 % <u>12.56 %</u> 14.61 %
	SUPPORT STAFF		
3512 3520 3542 3560	Life Insurance including Spouse Insurance Unemployment Insurance Social Security Public Employees Retirement (PERS)	.15 % .15 % 7.65 % <u>22.00 %</u> 30.25 %	.15 % .15 % 7.65 % <u>22.00 %</u> 30.25 %

#### 3190 LEAVE - TRS

Cash in leave according to negotiated agreements.

#### 3300 LEAVE - PERS

Cash in leave according to negotiated agreements.

Account Structure Components

#### **OBJECT CODES AND DESCRIPTIONS - NON-PERSONNEL**

#### 4100 PROFESSIONAL AND TECHNICAL SERVICES

Use this account for all professional and technical services. Included are the services of architects, engineers, consultants, accountants and the cost of non-payroll services performed by qualified persons directly engaged in providing learning experiences for students or inservice training for instructional staff such as **college class fees for staff development and students**. These are services rendered by personnel <u>not</u> on the payroll of the local education agency. Travel for these individuals included in this object code.

#### 4140 PROFESSIONAL/TECHNICAL SERVICES - LEGAL

Services that by their nature can be performed only by persons with specialized skills and knowledge that are acquired through intensive academic preparation. Included are the services of lawyers.

# 4150 PROFESSIONAL/TECHNICAL SERVICES - MEDICAL

Services that by their nature can be performed only by persons with specialized skills and knowledge that are acquired through intensive academic preparation. Included are the services of medical doctors and dentists.

#### 4200 TRAVEL

Costs for transportation, meals, hotel and other expenses associated with traveling on business for all school district personnel including public transportation fares or private vehicle reimbursement at the designated rate per mile, subsistence, **lunches for staff meetings and inservice**, and other travel expenses. Included are registration and conference fees. Note: staff accompanying students as chaperones are recorded under student travel.

#### 4250 STUDENT TRAVEL/CO-CURRICULAR TRAVEL

Costs for transportation and related costs of students and staff or other expenses for classroom related and cocurricular travel activities for students and chaperones.

4310 <u>WATER & SEWAGE</u> - for building, including bottled water and water dispensing units

4320 GARBAGE - for building.

# 4331 POSTAGE

Charge this account with payments for postage stamps, stamped cards and envelopes, deposits for meter postage, postage meter machine rental, and post office box rental.

#### 4332 TELEPHONE

Charge this account with all costs for telephone equipment, local and long distance services, including the original cost of telephone installation and any subsequent rearrangement or alteration necessary to the continued operation of such facilities. Telegrams and fax costs are also charged to this account.

**4360 ELECTRICITY** - for building.

**4380** FUEL - for building

**Account Structure Components** 

#### 4401 FREIGHT COSTS

Expenditures for shipping freight to remote schools.

#### 4402 PURCHASED SERVICES

Expenditures for purchased services which include advertising, printing, contracted building repairs, computer software, licenses and software upgrades (software/upgrade/license only, no CD is received), umpires and referees for games (when paid through an association), Internet access charges (telephone line charges will be charged to object code 4332) and DHL charges.

# 4408 <u>COPY SERVICES</u>

Per copy costs are recorded under this object code.

# 4410 RENTALS

Expenditures for the lease or rental of land, buildings and equipment for temporary or long-range use. This includes bus and other vehicle rental when operated by District personnel, lease of data processing equipment, lease-purchase arrangements and similar rental agreements. Oxygen, Acetylene, etc cylinder rental charges are recorded under this object code.

#### 4430 <u>EQUIPMENT REPAIR & MAINTENANCE CONTRACTS</u>

Included are repair costs and contracts for maintenance on equipment such as computers, typewriter, copy machines, security systems or Library Service agreements.

# 4501 SUPPLIES

A supply item is any article or material which meets any one or more of the following conditions: 1) It is consumed in use; 2) it loses its original shape or appearance with use; 3) it is expendable; that is, if the article is damaged or some of its parts are lost or worn out, it is usually more feasible to replace it with an entirely new unit rather than repair it; 4) it is an inexpensive item whose small unit cost makes it inadvisable to capitalize the item; or 5) it loses its identity through incorporation into a different or more complex unit or substance.

Included are teaching, maintenance, janitorial and office supplies, batteries, tires, instructional media including textbooks, graduation expenses, supplies for staff meetings and inservice, computer keyboards and monitors, computer software and/or software upgrades (where a CD is received), food service point of sale pin pads, and periodicals is included. Gas and oil are also recorded here if not used for food service delivery, pupil transportation, or warehouse delivery.

# 4502 <u>DISCRETIONAL MATERIAL</u>

That amount negotiated for the purchase and reimbursement of instructional materials to teachers, principals and certain aides/tutors.

#### 4580 GAS & OIL

This expenditure code is used for food service delivery, pupil transportation and warehouse delivery only.

**FOOD** - For food service fund use only.

**4600 MILK** - For food service fund use only.

#### **Account Structure Components**

#### 4850 STIPENDS

Payments by the school district for the feeding and lodging of pupils in a private home or other facility when such pupils are required to live away from home to attend school. Included under this expense object are boarding home stipends and allowances paid boarding home and RSVP students. Short-term vocational education lodging costs and payments for school board members are also recorded in this category.

#### 4901 OTHER EXPENSES

Amounts paid for goods and services not otherwise classified above. Example: Membership dues; Northwest Accrediting dues; Web-based memberships, etc.

# 4902 CAREER DEVELOPMENT

Amounts negotiated for staff development for KPEA, KPESA and KPAA.

#### 4903 PROFESSIONAL DUES

That amount negotiated for dues and fees for membership in professional organizations.

# 4904 PHYSICAL EXAM REIMBURSEMENT

Each employee is requested to have a physical exam every three years. Employees are reimbursed up to \$100.00 for costs incurred.

#### 4950 INDIRECT COSTS

To record expenditures related to indirect cost recovery on grants and the corresponding credit to the Operating Fund (functions 455x only).

# 5101 <u>EQUIPMENT - General</u>

Amounts paid for the acquisition of fixed assets or additions to fixed assets. To determine if an item should be capitalized, the following criteria should be met: 1) The life of the item purchased must be longer than one year; 2) the cost should exceed a minimum amount of \$500, except for computer components; 3) the item purchased is not a repair part; and 4) an improvement must increase the value, or extend the life, of the item being improved. EXCEPTIONS: Charge sensitive (highly mobile) equipment such as TV's, VCR's, CD players in excess of \$100, GPS, and fax machines costing less than \$500 under this object code. Also, lease payments for copiers are recorded here.

# 5102 <u>EQUIPMENT – Technology</u>

Amounts paid for the acquisition of technology equipment. These items will be included in the fixed asset inventory. To determine if an item should be capitalized, the following criteria should be met: 1) The life of the item purchased must be longer than one year; 2) the cost should exceed a minimum amount of \$500; 3) the item purchased is not a repair part; and 4) an improvement must increase the value, or extend the life, of the item being improved. EXCEPTIONS: Charge external disk drives, digital cameras, zip drives, etc. costing less than \$500 under this object code.

# **Glossary of Terms**

Account Number A system of numbering or otherwise designating accounts, in such a manner that the

number and placement used reveals certain information.

Accrual Basis The basis of accounting under which the financial effects of a transaction and other

events and circumstances that have cash consequences for the governmental entity are recorded in the period in which those transactions, events and circumstances occur,

rather than only in the periods in which cash is received or paid by the entity.

Activity A specific and distinguishable service performed by one or more organizational

components of a government to accomplish a function for which the government is

responsible.

ADM Average Daily Membership – the aggregate days of membership of pupils divided by

the actual number of days in session for the counting period for which a determination is

being made. AS14.17.250

Adopted Budget Refers to the budget amounts as originally approved by the Kenai Peninsula Borough

Assembly at the beginning of the year and also to the budget document which consolidates all beginning of the year operating appropriations and new capital project

appropriations.

Annual Budget A budget development and enacted to apply to a single fiscal year.

**Appropriation** The legal authorization granted by the legislative body of a government which permits

officials to incur obligations and make expenditures of governmental resources for specific purposes. Appropriations are usually limited in amounts and time it may be

expended.

ASBO Association of School Business Officials International

Assessed Value The value placed on property for tax purposes and used as a basis for division of the

tax burden.

Audit A systematic collection of the sufficient, competent evidential matter needed to attest to

the fairness of management's assertions in the financial statements or to evaluate whether management has efficiently and effectively carried out its responsibilities. The auditor obtains this evidential matter through inspections, observation, inquiries and

confirmations with third parties.

**Balanced Budget** A budget in which planned funds available equal planned expenditures.

Basis Of Accounting A term used to refer to when revenues, expenditures, expenses and transfers – and the

related assets and liabilities – are recognized in the accounts and reported in the financial statements. Specifically, it relates to the timing of the measurements made, regardless of the nature of the measurement, on either the cash or accrual method.

**Benefits** Contributions to Employee Retirement Systems, Healthcare, and Life Insurance.

**Budget**A plan of financial operation embodying an estimate of proposed expenditures for a

given period and the proposed means of financing them. Sometimes the term "budget" designates the financial plan presented to the appropriating governing body for

adoption, and sometimes, the plan finally approved by that body.

**Budget Document**The official written statement prepared by the School District's administrative staff to

present a comprehensive financial plan to the School Board. The first part provides overview information, together with a message from the budget-making authority, and a summary of the proposed expenditures and the means of financing them. The second consists of schedules supporting the summary. These schedules show in detail the past years' actual revenues, expenditures and other data used in making the estimates. The third part is composed of personnel and salary schedules, the chart of accounts, and a

glossary.

**Budget Process** The schedule of key dates or milestones which the Borough follows in the preparation

and adoption of the budget.

**CAFR** Comprehensive Annual Financial Report

A plan that identifies: (a) all capital improvements which are proposed to be undertaken **Capital Improvements** 

during a five fiscal year period; (b) the cost estimate of each improvement; (c) method of financing each improvement; and (d) the recommended time schedule for each project.

**Capital Outlay** Expenditures which result in the acquisition of items such as tools, desks, machinery,

and vehicles that cost more than \$500 have a useful life of more than one year, and are

not consumed through use are defined as Capital Outlays.

**Career Development** These are expenses related to staff development opportunities, sometimes as part of

negotiated agreements with employee groups.

**Categorical Aid** Money from the state or federal government that is allocated to local school districts for

special children or special programs. (Grant funding)

**Component Unit** A Separate government unit, agency or nonprofit corporation that is combined with

other component units to constitute the reporting entity in conformity with GAAP.

**Comprehensive Annual** 

statements in the combined statement-overview and their related notes and (b) **Financial Report** combining statements by fund type and individual fund and account group financial

statements prepared in conformity with GAAP and organized into a financial report pyramid. It also includes supporting schedules necessary to demonstrate compliance with finance-related legal and contractual provisions, required supplementary

The official annual report of a government. It includes: (a) the five combined financial

information, extensive introductory material and detailed statistical sections.

**Discretional Material** Teachers are allocated \$200 for incidental classroom purchases not required to be processed through the normal purchasing procedures as per the negotiated agreement.

**Emolument** Stipends for certificated employees for services outside the instructional day.

**Employee Benefits** Contributions made by the District to designated funds to meet commitments or

obligations for employee fringe benefits. Included are the Borough's share of costs for Social Security and the various pension plans, medical costs and life insurance.

**Encumbrances** Commitments related to unperformed contracts, in the form of purchase orders or contracts for goods or services. Used in budgeting, encumbrances are not expenditures

or liabilities, but represent the estimated amount of expenditures that will result if

unperformed contracts in process are completed.

Exemption Removal of property from the tax base.

Decreases in net financial resources. Expenditures include current operating expenses, **Expenditure** 

requiring the present or future use of net current assets, debt service and capital

outlays, and inter-governmental grants, entitlements and shared revenues.

**Extra-Duty Compensation** Contract addenda for co-curricular activity coaches or club sponsors.

**Fiscal Year** The twelve-month period to which the annual operating budget applies and at the end of

which a government determines the financial position and results of its operations. The

School District's fiscal year extends from July 1 to the following June 30.

A dollar level of financial support per student representing the combined total of state **Foundation Level** 

and local resources available as a result of the state aid formula.

**Function** A group of related activities aimed at accomplishing a major service for which a

government is responsible.

**Fund** A fiscal and accounting entity with a self-balancing set of accounts in which cash and/or

other financial resources, all related liabilities, and residual equities, or balances, and changes therein, are recorded and segregated to carry on specific activities or attain certain objectives in accordance with special regulations, restrictions or limitations.

**Fund Balance** The difference between fund assets and fund liabilities of governmental and similar trust

**GFOA** Government Finance Officers Association

**General Fund** A type of governmental fund used to account for revenues and expenditures for regular

> day-to-day operations of the Borough, including the School District, which are not accounted for in specific purpose funds. The primary sources of revenue for this fund

are local taxes and federal and state revenues.

**Principles (GAAP)** 

Generally Accepted Accounting Uniform minimum standards and guidelines for financial account and reporting. They govern the form and content of the financial statements of an entity. GAAP encompass the conventions, rules and procedures necessary to define accepted accounting practices at a particular time. They include not only broad guidelines of general applications, but also detailed practices and procedures. GAAP provides a standard by which to measure financial presentations.

**Governmental Fund Types** 

Funds used to account for the acquisition, use and balances of expendable financial resources and the related current liabilities - except those accounted for in the proprietary funds and fiduciary fund. Under current GAAP, there are four governmental fund types: general, special revenue, debt service and capital projects.

Grants

Contributions or gifts of cash or other assets from another government or other organization to be used or a specified purpose, activity or facility. Typically, these contributions are made to local governments from the state and federal governments.

**Interfund Transfers** 

Transfers of money from one fund to another without a requirement for repayment.

**KPAA** Kenai Peninsula Administrators Association **KPBSD** Kenai Peninsula Borough School District **KPEA** Kenai Peninsula Education Association

**KPESA** Kenai Peninsula Education Support Employees

LOG Learning Opportunity Grant – categorical funds awarded by Alaska Legislature.

**Maintenance Contracts** 

Service agreements for mainframe computer, copiers, typewriters, postage meters, and

telephones, etc.

**Measurement Focus** 

The accounting convention that determines (1) which assets and which liabilities are included on a government's balance sheet and where they are reported there, and (2) whether an operating statement presents information on the flow of financial resources (revenues and expenditures) or information on the flow of economic resources (revenues and expenses).

Mill

A measure of the rate of property taxation, representing one one-thousandth of a dollar of assessed value.

**Modified Accrual Basis of** Accounting

A basis of accounting in which revenues and other financial resources are recognized when they become susceptible to accrual, that is when they are both "measurable" and "available" to finance expenditures of the current period. "Available" means collectible in the current period or soon enough thereafter to be used to pay liabilities of the current period. Expenditures are recognized when the fund liability is incurred except for (1) inventories of materials and supplies that may be considered expenditures either when purchased or when used, and (2) prepaid insurance and similar items that may be considered expenditures either when paid for or when consumed. All governmental funds, expendable trust funds and agency funds are accounted for using the modified accrual basis of accounting.

**Operating Budget** 

Plans of current expenditures and the proposed means of financing them. The annual operating budget is the primary means by which most of the financing, acquisition, spending and service delivery activities of a government are controlled. The use of annual operating budgets is usually required by law. Annual operating budgets are essential to sound financial management and should be adopted by every government.

**Operating Transfers** 

All interfund transfers other than residual equity transfers.

**Ordinance** 

A formal legislative enactment by the legislative body which, if not in conflict with any higher form of law, has the full force and effect of law within the boundaries of the municipality to which it applies. The difference between an ordinance and a resolution is that the latter requires less legal formality and has a lower legal status. Revenue raising measures, such as the imposition of taxes, special assessments and service charges, usually require ordinances.

Other Expenses A miscellaneous category for items not normally falling into a defined category. Included

would be items such as ASAA region dues or Northwest Accreditation dues.

Oversight Responsibility The basic, but not the only, criterion for including a government department, agency,

institution, commission, public authority or other organization in a government unit's reporting entity for general purpose financial reports. Oversight responsibility is derived

from the government unit's power and includes, but is not limited to, financial

interdependency, selection of governing authority, designation of management, ability to

significantly influence operations and accountability for fiscal matters

Performance Measures Specific quantitative productivity measures of work performed within an activity or

program. Also, a specific quantitative measure of results obtained through a program or

activity.

**Purchased Services** Services such as printing, advertising, contracted building repairs, computer site

licenses, umpires and referees, internet access charges and DHL charges

RTI Response to Intervention

School District Administration A portion of the overall Borough budget is under the control of the KPB School District

The School District is governed by the Board of Education. The Borough School District receives a lump-sum appropriation from the Borough for School District operations.

**Revenue** Increases in the net current assets of a governmental fund type other than expenditure

refunds and residual equity transfers. General long-term debt proceeds and operating transfers are classified as 'other financing sources' rather than as revenues. Increases in the net total assets of a proprietary fund type other than expense refunds, capital contributions, residual equity transfers. Operating transfers, as in governmental fund

types, are classified separately from revenue.

RIP Retirement Incentive Program offered through the State of Alaska Division of

Retirement and Benefits for the Public Employee's Retirement System and the

Teacher's Retirement System.

Single Audit Act of 1984 and the Office of

Management and Budget (OMB) Circular 1-128, Audits of State and Local

Governments. The Single Audit Act allows or requires governments (depending on the amount of federal assistance received) to have one audit performed to meet the needs

of all federal grantor agencies.

**Special Revenue Fund** A fund used to account for the proceeds of specific revenue sources (other than

expendable trust or major capital projects) that are legally restricted to expenditure for

specified purposes.

Specialists Certificated employees working as librarians, counselors, psychologists, speech

therapists and occupational/physical therapists are designated "specialists" because of a requirement in the State of Alaska Chart of Accounts to record their salaries in a

specific object code.

Support Staff Secretaries, nurses, aides and tutors, accounting and Human Resources staff,

bookkeepers, clerical staff, computer hardware and software technical staff, theater technicians, pool managers, food service staff, custodians, warehouse and purchasing

staff.

**Teachers** Certificated staff members (not including administrators and specialists).

# **Alaska Facts**

Did you know that Alaska . . . . .

- is the farthest north, west, and east of all the United States?
- cut in half would be the first and second largest states?
- ❖ has more land mass between low and high tides than all the New England states combined? Alaska is about 1/5 the size of the lower 48 states.
- ❖ is the home of the tallest mountain in North America Denali, at 20,320 feet? Of the nation's 20 highest mountains, 17 are in Alaska.
- has more miles of shoreline than the United States twice the length of the lower 48?
- ♦ has the world's largest concentration of bald eagles? Along the Chilkat River just north of Haines as many as 3,000 bald eagles can gather in the fall and winter.
- consumes nearly six times the national average of seafood a year?
- has the highest consumption per capita of ice cream?
- ♦ has North America's longest night and day? In Barrow the sun sets mid November and won't return until mid January, more than two months later – and from early May through early August, Barrow has 82 days of when the sun never drops below the horizon.
- ♦ has elbow room with almost a square mile of territory for each of its residents?
- has 15 National Parks and over 29,000 square miles of glaciers? Glaciers cover about 5% of the state.
- maintains a Permanent Dividend Fund? It is the only such fund that pays dividends to state residents – over 600,000 residents apply for and receive the dividend annually.
- contains the nation's largest school district? The North Slope Borough School District covers more than 88,000 square miles