Kenai Peninsula Borough School District Board of Education Meeting Agenda

November 15, 2004 – 7:00 p.m. Regular Meeting Borough Administration Building 148 N. Binkley, Soldotna, Alaska

SCHOOL BOARD MEMBERS:

Mrs. Sammy Crawford, President Ms. Sandra Wassilie, Vice President

Mrs. Debra Mullins, Clerk

Mrs. Margaret Gilman, Treasurer

Ms. Deborah Germano Dr. Nels Anderson Mrs. Debbie Brown Mr. Marty Anderson Mrs. Sunni Hilts

Mr. DJ Tyson, Student Representative

Worksessions

3:00 p.m. <u>Legislative Priorities</u> – <u>Vision</u> 4:00 p.m. <u>Class Size Enrollment Report</u> -<u>Accountability</u>

A-G-E-N-D-A

- 1. Opening Activities
 - a. Call to Order
 - b. Pledge of Allegiance/National Anthem/Alaska Flag Song
 - c. Roll Call
 - d. Approval of Agenda
 - e. Approval of Minutes/November 1, 2004
- 2. Awards and Presentations Advocacy
 - a. Kathy Gensel, Community Volunteer
 - b. School Board Honors
- 3. School Reports Accountability
 - a. Tustumena Elementary Mr. Ken Halverson
 - **4. Public Presentations** (Items not on agenda, 3 minutes per speaker, 30 minutes aggregate)
- 5. Hearing of Delegations
- 6. Communications and Petitions
- 7. Advisory Committee, Site Councils and/or P.T.A., K.P.A.A., K.P.E.A., K.P.E.S.A., Borough Assembly
- 8. Superintendent's Report
- 9. Reports Accountability
 - a. Finance Report Mrs. Melody Douglas
 - b. Class Size Enrollment Report Mr. Sam Stewart
 - c. <u>Presentation of Enrollment Projections</u> Mrs. Melody Douglas

d. Board Reports

10. Action Items

- a. <u>Consent Agenda</u>
 (1) Approval of <u>New Teacher Assignments</u> <u>Structure</u>
 - (2) Approval of Substitute Teacher Contracts Structure
 - Symposition Substitute reaction Contracts Struct

Finance

- b. Approval of BP 1321, Solicitation of Funds from and by Students Structure
- 11. First Reading of Policy Revisions
- **12. Public Presentations/Comments** (Individuals are limited to three minutes each on the topic(s) listed below or on any topic.)
- 13. Board Comments
- 14. Executive Session
- 15. Adjourn

* * * * * * *

Office of Superintendent

Dr. Donna Peterson, Superintendent of Schools 148 North Binkley Street Soldotna, Alaska 99669-7553 Phone (907) 262-5846 Fax (907) 262-9645

Kenai Peninsula Borough School District

Mem	orandum
DATE:	November 5, 2004
TO:	Members, Board of Education
	FROM: Donna Peterson, Ed.D. Superintendent of Schools
RE:	2005 Legislative Priorities

The attached legislative priorities reflect discussions with the Board of Education during the October 18 worksession. The worksession is designed to use the attachments as a "next step" in the process of providing direction to the administration. It is likely that final action will be slated for the December 6 meeting.

KENAI PENINSULA BOROUGH SCHOOL DISTRICT

ANCHOR POINT COOPER LANDING HOMER HOPE KACHEMAK SELO KENAI MOOSE PASS NANWALEK NIKISKI NIKOLAEVSK NINILCHIK PORT GRAHAM RAZDOLNA SELDOVIA SEWARD SOLDOTNA STERLING TUSTUMENA TYONEK VOZNESENKA

KENAI PENINSULA BOROUGH SCHOOL DISTRICT 2005 STATE LEGISLATIVE PRIORITIES

* Fully fund the contribution changes required to the Teachers Retirement System (TRS) and the Public Employees Retirement System (PERS) in addition to the State educational funding formula.

An important factor in student academic achievement is highly qualified and committed employees. The State mandated employer contribution increase to TRS and PERS is in excess of \$2 Million. Fully funding this increase in addition to the current educational funding formula ensures that the District is not forced to use instructional funding to pay for this obligation.

Additionally, changes to the retirement systems to mitigate the expected on-going annual increases to employer rates and to ensure retirement plan(s) solvency are essential.

* Recognize, through adjustments in the education funding formula, the high cost of doing business in the Kenai Peninsula Borough School District.

With fifteen schools of under 100 students, 44 separate school programs, and five sites with severely limited access, a cost differential of 1.004 is hardly adequate to provide equitable education for communities throughout the peninsula. Since 1984, studies have shown that KPBSD has received less consideration than other districts for the high cost of doing business. Low administrative costs, meeting 70/30% instructional/other cost requirements, and receiving the maximum funding available through the local contribution still are not enough to meet the needs of students. It is estimated that a single year's adjustment for an appropriate cost differential would result in excess of \$2 Million for a more equitable distribution of State resources.

* Adequately fund education to address large class sizes.

High academic achievement, federal mandates, and increased accountability, increasing class sizes are of concern to parents and educators. Due to budget file:///C//Documents%20and%20Settings/e02472/Desktop/BD PKT04 05/bd pkt111504/LegislativePriorities.htm (3 of 4)10/23/2006 11:11:19 AM

constraints, KPBSD has been forced to increase the numbers of students in classrooms. Current pupil teacher ratios are 1:24 in grades K-3; 1:29 in grades 4-6 and 1:19 in our K-12 small schools (under 200 students where it is usual for four grade levels to be taught in a single classroom). In order to lower class sizes to the appropriate and research based averages of 18:1 in K-3, and 24:1 in 4-12, sixty additional teachers would be needed in KPBSD. This would mean an increase of \$3.9 million, or the need for \$175 additional in the funding formula.

* Inflation-proof the educational funding formula.

Costs continue to rise in education as in any business. In Alaska, the Permanent Fund is inflation proofed but the Educational funding formula is not. Therefore, regular expected increases to the cost of doing business each year require reduced funding for instructional needs.

KENAI PENINSULA BOROUGH SCHOOL DISTRICT 2005 FEDERAL LEGISLATIVE PRIORITIES

* Fully fund Federal No Child Left Behind (NCLB) mandates.

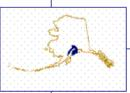
In order to assure a quality educational experience for all Alaskan children, the Federal government is responsible for providing a sustainable, reliable, and adequate funding for meeting the new accountability requirements and expectations for NCLB. These mandates include the need for additional personnel to monitor and complete documentation for NCLB requirements, provide annual assessments at all grade levels, and provide comprehensive training if effective implementation of NCLB requirements.

* Fully fund the Individuals with Disabilities Education Act (IDEA).

IDEA is has been scheduled for reauthorization for the past year. Congress originally promised to fund up to 40% of the excess costs of educating students with disabilities under IDEA. Currently congress has authorized expenditures to cover nationally about 20% of the excess costs. The Kenai Peninsula Borough School District believes that Congress should fund the full amount they originally promised. To do otherwise requires local districts to reduce funding for general instructional needs to meet the needs of special student populations and results in another under-funded mandate passed down to state and local governments.

* Develop East End Road from Homer to top of hill above Kachemak Selo.

Four Russian Old-Believer Villages are connected to Homer, Alaska via East End Road (McNeil Canyon - 11 miles, Razdolna -23 miles; Voznesenka - 25 miles, and Kachemak Selo - 28 miles). The current road is in major need of repair and current conditions preclude school bus transportation to all but McNeil Canyon. KPBSD requests federal transportation funding to improve conditions on East End Road so that school bus travel is an option. Repairs to the road are also critical to the safety and well being of the District staff members and community members who travel this road on a daily basis.



KENAI PENINSULA BOROUGH SCHOOL DISTRICT

Sam Stewart, Assistant Superintendent 148 North Binkley Street Soldotna, Alaska 99669-7553 Phone (907) 714 - 8888 Fax (907) 262-5867

Memo To: Members of the School Board

From: Sam Stewart.

Assistant Superintendent

Date: November 15, 2004

Re: Class Size Enrollment Report 2004/05

Individual Schools

The annual Class Size Enrollment Report is an important data set because it provides a cross check with student projections and staffing decisions. In a time of declining enrollment, it is essential to have information to analyze the actual number of students in each class or course and teachers assigned in the schools. The size and configuration of our schools makes comparisons difficult. It is important to view each school individually, as well as compare schools of similar size. In addition to the Class Size Report, information is included that lists the Number of Sections for each school; a Class Size Comparison by Year for the last four years; and a Comparison of Pupil Teacher Ratios (PTR). The PTR comparison is one way to look at equitable staffing in all our schools. It is, however, an important comparison because approximately 80% of our budget is in employee salaries. The information provided in the report displays individual school sites. For the purpose of analysis, we elected to group schools in the same way that the Human Resources Department does for staffing purposes. The groupings are as follows:

- large high schools
- middle schools
- elementary and K-8 schools
- · small schools, and
- · other schools

Additionally, in the communities of Kenai, Nikiski, Seward, Soldotna, and Homer, schools were placed in similar tables. Please keep in mind that whenever data are aggregated, there is a risk in making unfair comparisons. For instance, it is more difficult to staff smaller schools because they are inherently less efficient to operate than larger schools.

ANCHOR POINT COOPER LANDING HOMER HOPE KACHEMAK SELO KENAI MOOSE PASS NANWALEK NIKISKI NIKOLAEVSK NINILCHIK PORT GRAHAMRAZDOLNA SELDOVIA SEWARD SOLDOTNA STERLING TUSTUMENA TYONEK VOZNESENKA

The bullets stated below will assist you in interpreting the report:

- Class Size is the average number of students in each class (sum of the # of students enrolled in classes divided by the number of classes). The number of special education teachers, counselors, or other staff is not included in the class size average.
- Pupil/Teacher Ratio (PTR) is the total school enrollment divided by the FTE of regular education teachers assigned to the school.
- The Enrollment Report counts only full-time students.
- If there is not a number in a student cell it is because the students are counted in another classroom.

The enrollment figures are based on student enrollment on September 23, 2004.

lkb

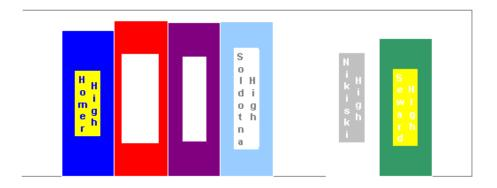
KPBSD	Annual Class	Size Enrolln	nent Report - 2004/20	005
	Cert. FTE*			Pupil/Teacher Ratio
Large High Schools				
Homer High	21.5	452	25.0	21.0
Kenai Central High	22.5	504	25.9	22.4
Nikiski High	12.4	283	24.3	22.8
Skyview High	23.5	523	25.8	22.3
Seward High	11.8	234	21.2	19.9
Soldotna High	22.5	503	26.1	22.4
TOTAL	114.0	2,499.0		21.9
Middle Schools				
Homer Middle	10.4	241	25.6	23.2
Kenai Middle	16.5	357	24.8	21.6
Nikiski Middle	6.0	129	25.0	21.5
Seward Middle	5.5	112	21.4	20.4
Soldotna Middle	23.9	512	24.7	21.5
TOTAL	62.3	1,351.0		21.7
Elementary Schools K - 8				
Chapman	7.5	134	19.7	17.9
K-Beach	17.0	434	25.5	25.5
McNeil Canyon	5.0	124	24.8	24.8
Mt. View	12.0	325	27.1	27.1
Nikiski North Star	16.0	389	24.3	24.3
Paul Banks	10.0	215	21.5	21.5
Redoubt	16.0	412	25.8	25.8
Sears	10.0	232	23.2	23.2
Seward Elementary	11.5	302	25.2	26.3
Soldotna Elementary	11.0	268		24.4
Sterling	8.0	202		25.3
Tustumena	7.0	167	23.9	23.9

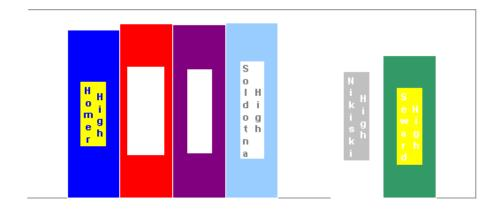
West Homer	10.0	253	25.3	25.3
TOTAL	141.0	3,457		24.5
Small Schools				
Cooper Landing	1.0	12	12.0	12.0
Homer Flex	3.0	45	10.3	15.0
Hope	1.0	14	14.0	14.0
Kachemak Selo	4.5	82	14.8	18.2
Kenai Alternative	4.5	57	12.2	12.7
Kenai Youth	1.0	3	3.0	3.0
Moose Pass	2.0	37	18.5	18.5
Nanwalek	3.8	64	16.0	17.1
Nikolaevsk	5.3	73	15.9	13.9
Ninilchik	9.4	196	20.1	20.8
Pt. Graham	2.0	28	14.0	14.0
Razdolna	2.0	38	19.0	19.0
Spring Creek	3.0	43	14.3	14.3
SB English	4.3	64	13.7	15.1
Tebughna	3.5	42	15.3	12.0
Voznesenka	7.0	130	18.2	18.6
TOTAL	57.2	928		16.2
Charter Schools				
Aurora Borealis	10.0	178	19.8	17.8
Fireweed	2.0	34	17.0	17.0
Kaleidoscope	4.0	88	22.0	22.0
Soldotna Montessori	5.0	102	20.4	20.4
TOTAL	21.0	402.0		19.1
Other Schools				
Connections	7.0	693	86.6	99.0
TOTAL	7.0	693.0		99.0


^{*} FTE = Full Time Equivalent


Class Size Average = sum of the # of students enrolled in classes divided by the # of classes

Pupil/Teacher Ratio (PTR) = total of school enrollment divided by the FTE




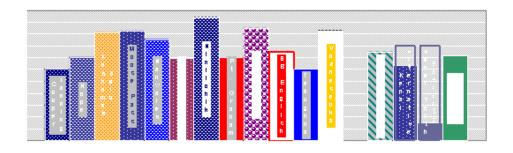















				KPBS	D Annu	ıal Clas	s Size I	Enrollmen	t Repor	t						
SCHOOL	Т	Cer	rt. FTE*			Enro	ollment			Class Si	ze Averaç	je		P/T	Ratio	
Large High Schools	01-02	02-03	03-04	04-05	01-02	02-03	03-04	04-05	01-02	02-03	03-04	04-05	01-02	02-03	03-04	04-05
Homer High	24.0	24.0	22.8	21.5	488	485	487	452	22.4	22.9	23.4	25.0	20.3	20.2	21.4	21.0
Kenai Central High	23.9	25.9	23.1	22.5	530	545	502	504	24.2	23.0	23.8	25.9	22.2	21.0	21.8	22.4
Skyview High	28.4	29.1	26.7	23.5	631	611	531	523	24.6	23.4	22.6	25.8	22.2	21.0	19.9	22.3
Soldotna High	26.1	25.5	21.7	22.5	540	524	487	503	21.4	22.4	25.1	26.1	20.7	20.6	22.4	22.4
7-12 High Schools																
Nikiski High	23.5	16.6	12.5	12.4	503	331	317	283	22.4	20.9	23.2	24.3	21.4	19.9	25.5	22.8
Seward High	20.6	13.8	12.5	11.8	409	285	276	234	20.3	20.9	20.9	21.2	19.9	20.7	22.1	19.9
Middle Schools			<u> </u>										·			
Homer Middle	12.0	11.5	10.8	10.4	229	236	230	241	23.0	23.8	28.2	25.6	19.1	20.5	21.3	23.2
Kenai Middle	20.5	19.0	16.1	16.5	432	354	364	357	22.3	21.9	26.6	24.8	21.1	18.6	22.6	21.6
Nikiski Middle	^	7.5	8.2	6.0	^	168	167	129	٨	23.4	22.2	25.0	^	22.4	20.4	21.5
Seward Middle	^	7.3	5.8	5.5	^	122	123	112	٨	19.9	20.3	21.4	^	16.8	21.4	20.4
Soldotna Middle	26.0	26.9	22.5	23.9	572	540	523	512	24.3	22.3	26.7	24.7	22.0	20.1	23.2	21.5
Elementary Schools K-8															,	

Chapman	8.5	7.4	8.0	7.5	154	148	143	134	17.1	19.0	15.8	19.7	18.1	20.1	17.9	17.9
K-Beach	19.0			17.0	452	436	408	434	23.8	22.9	25.5	25.5	23.8	22.9	25.5	25.5
McNeil Canyon	5.0	5.0	4.5	5.0	111	114	114	124	22.2	22.8	19.0	24.8	22.2	22.8	25.3	24.8
Mt. View	15.0	15.0	14.0	12.0	360	344	335	325	24.0	22.9	23.9	27.1	24.0	22.9	23.9	27.1
Nikiski North Star				16.0				389				24.3				24.3
Nikiski Elementary	9.0	8.0	8.0	**	188	199	179	**	20.9	24.9	22.4	**	20.9	24.9	22.4	**
North Star	12.0	11.0	9.0	**	278	273	224	**	23.2	24.8	24.9	**	23.2	24.8	24.9	**
Paul Banks	10.5	9.5	9.0	10.0	193	206	206	215	19.3	22.9	22.9	21.5	18.4	21.7	22.9	21.5
Redoubt	18.0	17.5	16.0	16.0	426	413	408	412	23.7	22.9	25.5	25.8	23.7	23.6	25.5	25.8
Sears	16.0	14.0	12.0	10.0	348	299	289	232	21.8	21.4	24.1	23.2	21.8	21.4	24.1	23.2
Seward Elementary	16.0	15.0	14.0	11.5	345	353	318	302	21.6	23.5	22.7	25.2	21.6	23.5	22.7	26.3
Soldotna Elementary	13.0	12.0	11.0	11.0	301	290	274	268	23.2	24.2	24.9	24.4	23.2	24.2	24.9	24.4
Sterling	10.5	10.0	9.0	8.0	237	219	204	202	23.7	21.9	22.7	25.3	22.6	21.9	22.7	25.3
Tustumena	10.5	9.5	8.0	7.0	256	230	205	167	23.3	23.0	25.6	23.9	24.4	24.2	25.6	23.9
West Homer	12.0	12.0	11.0	10.0	288	292	287	253	24.0	24.3	26.1	25.3	24.0	24.3	26.1	25.3

SCHOOL		Cer	t. FTE*			Enr	ollment			Class Siz	e Averag	je		P/1	Ratio	
Small Schools	01-02	02-03	03-04	04-05	01-02	02-03	03-04	04-05	01-02	02-03	03-04	04-05	01-02	02-03	03-04	04-05
Cooper Landing	2.8	2.0	1.0	1.0	33	21	13	12	11.0	10.5	13.0	12.0	11.8	10.5	13.0	12.0
Homer Flex	3.5	3.5	2.4	3.0	38	40	39	45	14.0	10.5	12.3	10.3	11.0	11.4	16.3	15.0
Норе	2.0	1.0	1.0	1.0	11	14	20	14	5.5	14.0	20.0	14.0	5.5	14.0	20.0	14.0
Kachemak Selo	3.8	4.0	5.0	4.5	66	79	77	82	16.5	19.8	15.4	14.8	17.4	19.8	15.4	18.2
Kenai Alternative	4.7	5.3	4.5	4.5	69	78	79	57	12.8	12.3	18.2	12.2	14.7	14.9	17.6	12.7
Kenai Youth Facility		^^	^^	1.0	^^	^^	^^	3	^^	^^	^^	3.0	^^	^^	^^	3.0
Moose Pass	3.3	3.0	3.0	2.0	46	43	33	37	15.3	14.3	11.0	18.5	13.9	14.3	11.0	18.5
Nanwalek	4.5	4.5	4.0	3.8	70	75	63	64	17.5	15.6	14.1	16.0	15.6	16.7	15.8	17.1
Pt. Graham	3.8	3.0	2.8	2.0	34	32	32	28	11.3	10.7	10.7	14.0	9.1	10.7	11.3	14.0
Razdolna	2.5	2.5	2.0	2.0	35	33	36	38	17.5	13.7	18.0	19.0	14.0	13.2	18.0	19.0
Spring Creek	4.0	3.7	3.7	3.0	50	32	37	43	9.9	9.6	9.3	14.3	12.5	8.6	10.0	14.3
S.B. English	6.0	5.5	4.9	4.3	88	75	71	64	14.4	12.2	14.8	13.7	14.7	13.6	14.5	15.1
Tebughna	3.8	3.8	3.8	3.5	43	63	40	42	10.8	15.8	8.9	15.3	11.5	16.6	10.5	12.0
Small Schools														,	,	
Nikolaevsk	6.5	7.2	5.8	5.3	120	101	89	73	18.4	16.1	16.1	15.9	18.5	14.0	15.3	13.9
Ninilchik	11.2	10.6	9.2	9.4	206	185	173	196	17.3	16.5	16.8	20.1	18.4	17.5	18.8	20.8
Voznesenka	8.8	8.9	8.2	7.0	137	138	133	130	16.8	16.5	16.4	18.2	15.6	15.5	16.3	18.6
Charter Schools		· ·												,	·	
Aurora Borealis	6.0	8.0	9.0	10.0	130	156	170	178	21.7	22.3	21.3	19.8	21.7	19.5	18.9	17.8
Fireweed	2.0	2.0	2.0	2.0	27	31	30	34	13.5	15.5	15.0	17.0	13.5	15.5	15.0	17.0
Kaleidoscope	^^	^^	^^	4.0	^^	^^	^^	88	^^	^^	^^	22.0	^^	^^	^^	22.0
Soldotna Montessori		2.0	4.0	5.0	^^	42	89	102	^^	21.0	22.3	20.4	^^	21.0	22.3	20.4

^{*} FTE = Full Time Equivalent

^{**} Nikiski El and North Star combined in SY2004/05 - Nikiski North Star

Class Size Average = sum of the # of students enrolled in classes divided by the # of classes

Pupil/Teacher Ratio (PTR) = total of school enrollment divided by the FTE

^Included with high school this year

KPBSD Annual Clas	s Size Enrollment R GEOGRAPH		5	BY
AREA	Cert. FTE*	Enrollment	Pupil/Teacher Ratio	
Homer Area Schools				
Chapman	7.5	134		17.9
Homer High	21.5	452		21.0
Homer Middle	10.4	241		23.2
McNeil Canyon	5.0	124		24.8
Paul Banks	10.0	215		21.5
West Homer	10.0	253		25.3
TOTAL	64.4	1,419.0		22.0
Kenai Area Schools				
Kenai Central High	22.5	504		22.4
Kenai Middle	16.5	357		21.6
Mt. View	12.0	325		27.1
Sears	10.0	232		23.2
TOTAL	61.0	1,418.0		23.3
Nikiski Area Schools				
Nikiski Middle	6.0	129		21.5
Nikiski High	12.4	283		22.8
Nikiski North Star	16.0	389		24.3
TOTAL	34.4	801		23.3
Seward Area Schools				
Seward Elementary	11.5	302		26.3
Seward High	11.8	234		19.9
Seward Middle	5.5	112		20.4
TOTAL	28.8	648		22.5
Soldotna Schools				
Redoubt	16.0	412		25.8
Soldotna Elementary	11.0	268		24.4
Soldotna High	22.5	503		22.4
Soldotna Middle	23.9	512		21.5
TOTAL	73.3	1,695		23.1
Soldotna Area Schools				
K-Beach	17.0	434		25.5
Skyview	23.5	523		22.3
Sterling	8.0	202		25.3
Tustumena	7.0	167		23.9
TOTAL	55.5	1,326		23.9

Number of Sections									
SCHOOL	1-9	10-14	15-19	20-24	25-29	30+			
Aurora Borealis	0	2	1	6	0	0			
Chapman	1	1	5	9	2	0			
Cooper Landing	0	1	0	0	0	0			
Fireweed Academy	0	0	2	0	0	0			
Homer Flex	10	9	5	2	0	0			
Homer High	3	5	22	23	32	24			
Homer Middle	0	2	0	29	20	4			
Hope	0	1	0	0	0	0			
K-Beach	0	0	1	4	10	2			
Kachemak Selo	0	6	8	1	0	0			
Kaleidoscope	0	0	0	4	0	0			
Kenai Alternative	0	12	1	0	0	0			
Kenai Central High	1	3	20	24	38	28			
Kenai Middle	5	0	3	21	39	13			
Kenai Youth Facility	4	0	0	0	0	0			
McNeil Canyon	0	0	0	3	1	1			
Moose Pass	0	0	2	0	0	0			
Mt. View	0	0	1	3	3	5			
Nanwalek	0	2	2	0	0	0			
Nikiski Middle	0	1	5	5	15	5			
Nikiski High	4	4	9	15	20	16			
Nikiski North Star	0	0	0	8	8	0			
Nikolaevsk	1	5	7	3	0	0			
Ninilchik	1	10	7	12	8	5			
Paul Banks	0	0	1	7	2	0			
Port Graham	0	1	1	0	0	0			
Razdolna	0	0	2	0	0	0			
Redoubt	0	0	0	5	8	3			
Sears	0	0	0	9	1	0			
Seward Elementary	0	0	1	5	5	1			
Seward High	1	3	12	8	12	2			
Seward Middle	1	5	6	7	8	3			
Skyview	0	1	14	32	40	31			
Soldotna Elementary	0	0	0	6	5	0			
Soldotna High	1	1	15	31	32	33			
Soldotna Middle	0	6	20	41	57	19			
Soldotna Montessori	0	0	2	3	0	0			
Spring Creek	1	7	7	0	0	0			
Sterling Elementary	0	0	0	3	5	0			
S. B. English	5	4	11	0	0	0			
Tebughna	0	2	6	0	0	0			
Tustumena	0	0	2	1	2	2			
Voznesenka	2	13	2	22	3	0			
West Homer	0	0	0	5	4	1			
TOTAL	41	107	203	357	380	198			

IN DOD DISTRICTMEN		Class Size Enr	ollment Repor	t (2004/2005)		
			Number o	f Sections		
SCHOOL	1-9	10-14	15-19	20-24	25-29	30+
Elementary Schools						
Aurora Borealis	0	2	1	6	0	0
Chapman	1	1	5		2	0
K-Beach	0	0		4	10	2
McNeil Canyon	0	0			1	1
Mt. View	0	0		3	3	5
Nikiski North Star	0	0		8	8	0
Paul Banks	O	0		7	2	0
Redoubt	0	0	0	5	8	3
Sears	0	0	0	9	1	0
Seward Elementary	0	0		5	5	1
Soldotna Elementary	0	0		6	5	0
Soldotna Montessori	0	0		3	0	0
Sterling Elementary	0	0			5	0
Tustumena	0	0		1	2	2
West Homer	0	0		5	4	1
TOTAL	1	3	-	77	56	15
Middle Schools						
Homer Middle	0	2	0	29	20	4
Kenai Middle	5	0	3	21	39	13
Nikiski Middle	0	1	5	5	15	5
Seward Middle	1	5	6	7	8	3
Soldotna Middle	0	6	20	41	57	19
TOTAL	6	14	34	103	139	44
High School						
Homer Flex	10	9	5	2	0	0
Homer High	3	5		23	32	24
Kenai Alternative	0	12	1	0	0	0
Kenai Central High	1	3	20	24	38	28
Nikiski High	4	4	9	15	20	16
Seward High	1	3	40	8	12	2
	'	ა	12	O	12	
Skyview High	0	1	12 14	32	40	31
Soldotna High	0	1	14 15	32 31	40 32	31 33
Soldotna High TOTAL	0	1	14	32	40	31
Soldotna High TOTAL Other Schools	0 1 20	1 1 38	14 15 98	32 31 135	40 32 174	31 33 134
Soldotna High TOTAL Other Schools Cooper Landing	0 1 20	1 1 38	14 15 98	32 31 135	40 32 174 0	31 33 134 0
Soldotna High TOTAL Other Schools Cooper Landing Fireweed Academy	0 1 20 0	1 1 38 1	14 15 98 0	32 31 135 0	40 32 174 0 0	31 33 134 0
Soldotna High TOTAL Other Schools Cooper Landing Fireweed Academy Hope	0 1 20 0 0	1 1 38 1 0	14 15 98 0 2	32 31 135 0 0	40 32 174 0 0	31 33 134 0 0
Soldotna High TOTAL Other Schools Cooper Landing Fireweed Academy Hope Kachemak Selo	0 1 20 0 0 0	1 1 38 1 0 1 6	14 15 98 0 2 0 8	32 31 135 0 0 0	40 32 174 0 0 0	31 33 134 0 0 0
Soldotna High TOTAL Other Schools Cooper Landing Fireweed Academy Hope Kachemak Selo Kaleidoscope	0 1 20 0 0 0 0	1 1 38 1 0 1 6	14 15 98 0 2 0 8	32 31 135 0 0 0 1 1	40 32 174 0 0 0 0	31 33 134 0 0 0 0
Soldotna High TOTAL Other Schools Cooper Landing Fireweed Academy Hope Kachemak Selo Kaleidoscope Kenai Youth Facility	0 1 20 0 0 0 0 0	1 1 38 1 0 1 1 6 0	14 15 98 0 2 0 8 0 0	32 31 135 0 0 0 1 1 4	40 32 174 0 0 0 0 0	31 33 134 0 0 0 0 0
Soldotna High TOTAL Other Schools Cooper Landing Fireweed Academy Hope Kachemak Selo Kaleidoscope Kenai Youth Facility Moose Pass	0 1 20 0 0 0 0 0	1 1 38 1 0 1 1 6 0 0	14 15 98 0 2 0 8 0 0 2	32 31 135 0 0 0 1 1 4 0 0	40 32 174 0 0 0 0 0 0 0	31 33 134 0 0 0 0 0 0
Soldotna High TOTAL Other Schools Cooper Landing Fireweed Academy Hope Kachemak Selo Kaleidoscope Kenai Youth Facility Moose Pass Nanwalek	0 1 20 0 0 0 0 0 0 0 4	1 1 38 1 0 1 6 0 0 0 0	14 15 98 0 2 0 8 0 0 2 2 2 2 2 2	32 31 135 0 0 0 1 1 4 0 0	40 32 174 0 0 0 0 0 0 0 0	31 33 134 0 0 0 0 0 0 0 0
Soldotna High TOTAL Other Schools Cooper Landing Fireweed Academy Hope Kachemak Selo Kaleidoscope Kenai Youth Facility Moose Pass Nanwalek Nikolaevsk	0 1 20 0 0 0 0 0 0 4 0	1 1 38 1 0 1 6 0 0 0 0 2 5	14 15 98 0 2 0 8 0 0 2 2 2 2 2 7	32 31 135 0 0 0 1 1 4 0 0 0 0	40 32 174 0 0 0 0 0 0 0 0 0	31 33 134 0 0 0 0 0 0 0 0 0 0 0 0 0
Soldotna High TOTAL Other Schools Cooper Landing Fireweed Academy Hope Kachemak Selo Kaleidoscope Kenai Youth Facility Moose Pass Nanwalek Nikolaevsk Ninilchik	0 1 20 0 0 0 0 0 0 4 0 0	1 1 38 1 0 1 6 0 0 0 0 2 5 1	14 15 98 0 2 0 8 0 0 2 2 2 2 7	32 31 135 0 0 0 1 1 4 0 0 0 0 0 3 3	40 32 174 0 0 0 0 0 0 0 0 0 0	31 33 134 0 0 0 0 0 0 0 0 0 0 0 0 0 0 0 0 0 0 0
Soldotna High TOTAL Other Schools Cooper Landing Fireweed Academy Hope Kachemak Selo Kaleidoscope Kenai Youth Facility Moose Pass Nanwalek Nikolaevsk Ninilchik Port Graham	0 1 20 0 0 0 0 0 0 4 0 0	1 1 38 1 0 1 6 0 0 0 0 2 5 10	14 15 98 0 2 0 8 0 0 2 2 2 2 7 7	32 31 135 0 0 0 0 1 1 4 0 0 0 0 3 3 12	40 32 174 0 0 0 0 0 0 0 0 0 0 0 0 0 0 0 0 0 0 0	31 33 134 0 0 0 0 0 0 0 0 0 0 0 0 0 0 0 0 0 0 0
Soldotna High TOTAL Other Schools Cooper Landing Fireweed Academy Hope Kachemak Selo Kaleidoscope Kenai Youth Facility Moose Pass Nanwalek Nikolaevsk Ninilchik Port Graham Razdolna	0 1 20 0 0 0 0 0 0 4 0 0	1 1 38 1 0 0 1 6 0 0 0 0 2 5 10	14 15 98 0 2 0 8 0 0 2 2 2 7 7 7	32 31 135 0 0 0 0 1 1 4 0 0 0 0 3 3 12	40 32 174 0 0 0 0 0 0 0 0 0 0 0 0 0 0	31 33 134 0 0 0 0 0 0 0 0 0 0 0 0 0 0 0 0 0 0 0
Soldotna High TOTAL Other Schools Cooper Landing Fireweed Academy Hope Kachemak Selo Kaleidoscope Kenai Youth Facility Moose Pass Nanwalek Nikolaevsk Ninilchik Port Graham Razdolna Spring Creek	0 1 20 0 0 0 0 0 0 4 0 0 0 1 1	1 1 38 1 0 1 6 0 0 0 0 2 5 10 1 1	14 15 98 0 2 0 8 0 0 2 2 2 7 7 7	32 31 135 0 0 0 0 1 1 4 0 0 0 0 3 3 12 0 0	40 32 174 0 0 0 0 0 0 0 0 0 0 0 0 0 0 0 0 0 0 0	31 33 134 0 0 0 0 0 0 0 0 0 0 0 0 0 0 0 0 0 0 0
Soldotna High TOTAL Other Schools Cooper Landing Fireweed Academy Hope Kachemak Selo Kaleidoscope Kenai Youth Facility Moose Pass Nanwalek Nikolaevsk Ninilchik Port Graham Razdolna Spring Creek S. B. English	0 1 20 0 0 0 0 0 0 4 0 0 0 1 1 1	1 1 38 1 0 1 6 0 0 0 0 2 5 10 1 1	14 15 98 0 0 2 0 8 0 0 0 2 2 2 7 7 7 1 1 2	32 31 135 0 0 0 0 1 1 4 0 0 0 0 3 3 12 0 0 0	40 32 174 0 0 0 0 0 0 0 0 0 0 0 0 0 0 0 0 0 0 0	31 33 134 0 0 0 0 0 0 0 0 0 0 0 0 0 0 0 0 0 0 0
Soldotna High TOTAL Other Schools Cooper Landing Fireweed Academy Hope Kachemak Selo Kaleidoscope Kenai Youth Facility Moose Pass Nanwalek Nikolaevsk Ninilchik Port Graham Razdolna Spring Creek S. B. English Tebughna	0 1 20 0 0 0 0 0 0 4 0 0 0 1 1 1 0 0	1 1 38 38 1 0 1 6 0 0 0 0 2 5 10 1 1 0 7 4	14 15 98 0 0 2 0 8 0 0 2 2 2 7 7 7 1 1 2 9	32 31 135 0 0 0 0 1 4 0 0 0 3 3 12 0 0 0	40 32 174 0 0 0 0 0 0 0 0 0 0 0 0 0 0 0 0 0 0 0	31 33 134 0 0 0 0 0 0 0 0 0 0 0 0 0 0 0 0 0 0 0
Soldotna High TOTAL Other Schools Cooper Landing Fireweed Academy Hope Kachemak Selo Kaleidoscope Kenai Youth Facility Moose Pass Nanwalek Nikolaevsk Ninilchik Port Graham Razdolna Spring Creek S. B. English	0 1 20 0 0 0 0 0 0 4 0 0 0 1 1 1	1 1 38 1 0 1 6 0 0 0 0 2 5 10 1 1	14 15 98 0 0 2 0 8 0 0 2 2 7 7 7 1 1 2 7 11 6	32 31 135 0 0 0 0 1 4 0 0 0 3 3 12 0 0 0	40 32 174 0 0 0 0 0 0 0 0 0 0 0 0 0 0 0 0 0 0 0	31 33 134 0 0 0 0 0 0 0 0 0 0 0 0 0 0 0 0 0 0 0

Individual Schools

Kenai Peninsula Borough School District Board of Education Meeting Minutes

November 1, 2004 – 7:00 p.m. Regular Meeting Borough Administration Building 148 N. Binkley, Soldotna, Alaska

SCHOOL BOARD MEMBERS: Mrs. Sammy Crawford, President

Ms. Sandra Wassilie, Vice President

Mrs. Debra Mullins, Clerk

Mrs. Margaret Gilman, Treasurer

Ms. Deborah Germano Dr. Nels Anderson Mrs. Debbie Brown Mr. Marty Anderson Mrs. Sunni Hilts

Mr. DJ Tyson, Student Representative

STAFF PRESENT: Dr. Donna Peterson, Superintendent of Schools

Mrs. Melody Douglas, Chief Financial Officer Mr. Sam Stewart, Assistant Superintendent Mr. Guy Fisher, Assistant Superintendent

OTHERS PRESENT: Mr. Mark Norgren Mrs. Cathy Carrow

Mr. Wayne Young Mr. Tim Peterson
Mr. Dave Diekgraeff Mr. Steve Pautz
Mr. David Kingsland Mr. John Cote

Ms. Lynn Hohl

Others present not identified.

CALL TO ORDER: Mrs. Sammy Crawford called the meeting to order at 7:01 p.m.

PLEDGE OF ALLEGIANCE: Mrs. Sammy Crawford invited those present to participate in the Pledge of

Allegiance.

ROLL CALL: Mrs. Sammy Crawford Present

Ms. Deborah Germano Present Mrs. Margaret Gilman Present

Mrs. Debra Mullins Absent/Excused

Dr. Nels Anderson Present Ms. Sandra Wassilie Present

Mrs. Debbie Brown Absent/Unexcused

Mr. Marty Anderson Present
Mrs. Sunni Hilts Present
Mr. DJ Tyson Present

APPROVAL OF AGENDA: The agenda was approved with the addition of Item 10a(2), Leave of Absence

Request-Support.

APPROVAL OF MINUTES: The School Board Minutes of October 18, 2004, were approved as printed.

AWARDS AND PRESENTATIONS: The Board presented a Golden Apple Award to Mr. Dave Diekgraeff who

accepted on behalf of METCO, Inc. for donating time and equipment to reconstruct cross-country trails for the Seward High School cross-country

running team.

SCHOOL REPORT:

Mr. Mark Norgren, Hope Elementary/High School administrator, gave a computer-generated presentation highlighting the benefits of a small school setting, and staff development and collaboration opportunities. He introduced Ms. Lennie Yoter, teacher, who reported on staff, students, programs and activities at Hope Elementary/High School. Students, Miss Ashley Motoyama and Miss Luisa Yoter, read quotes from Babe Ruth and Thomas Edison as part of a literature project.

Mr. Mark Norgren, Moose Pass Elementary School administrator introduced Rachel Roemhildt, teacher, who reported on student schedules, parental involvement, and classroom instruction. Ms. Leanne Marlow, teacher, reported on content area integration and introduced Miss Lindsey Kromrey, student, who reported on the construction of the Alaska pipeline and Miss Laura Kromrey who reported on gold mining in Alaska as part of an Alaska studies unit. Mr. Mark Kromrey, Moose Pass Elementary SBDM president and parent, spoke in support of the multi-age classroom and small schools.

PUBLIC PRESENTATIONS:

Ms. Carol Griswold, Seward parent, noted the lack of recycling in Seward area schools. She asked the Board to support healthy eating habits among students by providing nutritious food for lunch and snacks, and to support the future of the high school art program. She asked the Board to enforce the school drug-free zone by hiring a drug-sniffing dog. She commended Ms. Germano for running for state office and reminded those present to vote in the upcoming election.

Ms. Debbie Bond, Boys and Girls Program director, reported on the after-school academic program, and thanked Dr. Peterson, superintendent, District administration, and Mr. Kingsland, Seward Elementary principal, for allowing the program to be housed at Seward Elementary.

HEARING OF DELEGATIONS:

Mrs. Lynn Hohl reported on the Seward Seahawk Baseball program and summarized the team's accomplishments and listed the difficulties of the 2004 season. She distributed a page of pictures from the past season.

Ms. Germano asked if the baseball group has submitted an application to compete in the upcoming season. Mrs. Hohl responded that the group is currently working on the application.

Mrs. Hohl read a response to Mr. Pautz's end-of-the-year report and noted that the baseball group received a letter from Kenai Peninsula Student Activities Association indicating that they had concerns about the team's ability to compete.

Mrs. Gilman asked if the date of last season's region tournament was rescheduled to another date. Mrs. Hohl stated that the baseball group was notified on May 18 and that the tournament would be May 27, the same day as Seward High School's graduation. Mrs. Hohl responded to Mrs. Gilman's second question that there may have been a mistake or a date change on the email that was sent to school athletic directors.

SUPERINTENDENT'S REPORT:

Dr. Peterson reported that parent-teacher conferences were well attended. She reported that 18 administrators attended the state principal's conference and noted that Mick Wykis was honored as the 2004 Distinguished Principal by the Alaska Association of Elementary School Principals. She reported that the administration has had positive discussions regarding facility needs at Kachemak Selo.

BOARD REPORTS:

Mrs. Crawford reported that Mrs. Gilman attended each of the Budget Review Committee meetings. Mrs. Crawford reported that she attended a Project GRAD meeting in Nikolaevsk and commented that the Project has completed its first year and has provided professional development, raised money for student scholarships, and is working hard to improve student achievement levels and aspirations.

CONSENT AGENDA:

Two items were presented on the Consent Agenda, Approval of New Teacher Assignment and Leave of Absence Request-Support.

New Teacher Assignment:

Mr. Fisher recommended the Board approve a new teacher assignment for Deborah Jacobson, physical science teacher .40 FTE (temporary) at Homer High School.

LEAVE OF ABSENCE REQUEST-SUPPORT:

Mr. Fisher recommended the Board approve an unpaid leave of absence request from Mr. Justin George, III, Soldotna High head custodian.

MOTION

Ms. Wassilie moved the Board approve items Number 1 and 2. Ms. Germano seconded.

Motion carried unanimously.

FIRST READING OF POLICY REVISIONS:

The Board heard a first reading of proposed revisions to BP 1321, Solicitation of Funds from and by Students. Mrs. Douglas stated that the revision is required in order for the District to be in compliance with newly adopted state administrative code (15 AAC 160.020(a)(5)) regarding gaming.

BOARD COMMENTS:

Dr. Anderson commended Ms. Germano for her candidacy for the legislature. He stated that it is a pleasure to come to Seward. He expressed appreciation for the school presentations. He urged those present to vote in the upcoming election.

Mrs. Gilman thanked Mr. Norgren for the school presentations, and suggested that the Moose Pass Elementary students give a

presentation to educate the public about drilling for oil on the Alaska Native Wildlife Refuge (ANWR). She thanked Ms. Griswold for her comments regarding recycling and student nutrition. She stated that she is glad that the state PTA is supporting health food choices in public schools. She encouraged those present to vote against Proposition 2 which would legalize the use of marijuana.

BOARD COMMENTS:

(continued)

Ms. Germano thanked Mr. Norgren, the students, staff and parents for the school presentations. She noted that the presentations reminded her of how great the District is because of the diversity of the schools. She thanked those present for their attendance. She noted that, should she be elected to the legislature she will resign immediately, so the Board can choose a replacement who can participate in the budget process.

Mr. DJ Tyson thanked Mr. Norgren, for the Hope Elementary School and Moose Pass School presentations and compared them to his school of 500 students. He stated that despite their enrollment size the students are receiving an incredible education.

Mr. Anderson thanked Mr. Norgren for his school presentations; he thanked the Seward community for hosting the Board meeting. He wished Ms. Germano good luck in the upcoming election and noted that she would be an excellent legislator.

Ms. Wassilie congratulated the Seward High School crosscountry running team and thanked Mr. Dave Diekgraeff for his volunteerism throughout the years. She congratulated Jacqueline Van Driessche and Jong Kim for a successful swim season that will allow them the right to compete at the state swimming meet. She noted that Miss Van Driessche was selected as the Region III most valuable swimmer. She thanked principals who are posting school newsletters online. She expressed appreciation for comments in the Nikiski Middle/High School newsletter made by Mr. John Owens regarding the recent football season and what can be learned by being part of a team, and a comment in the Skyview High School newsletter made by Mr. John Pothast, who wrote about value of communicating with children at the dinner table. She stated that research conducted by the University of Michigan states that parents who discuss social issues and model voting and are involved civically, tend to have children who do not have behavior problems. She stated that on October 19 she attended a Fetal Alcohol Syndrome workshop that dealt with its impact on communities. She thanked Ms. Griswold for articulating her issues. She stated that she is supportive of Mrs. Gilman's comments regarding the Board's support for healthy student nutrition in District schools.

Mrs. Hilts thanked those present for their attendance. She expressed appreciation for the school reports. She reported that in the past she taught in a multi-age classroom and added

that Susan B. English Elementary/High School classroom configurations are similar. She expressed appreciation for the public presentations about the good things that are happening in the community. She noted that the Boys and Girls Club operates a club program in Seldovia and added that the homework program is a big reason why the students are successful. She wished the baseball team good luck and echoed the comments regarding the need for good nutrition in schools. She wished good luck to Ms. Germano in the upcoming election and noted that she will take her grandsons with her to vote and urged others to take their children. She stated that the Board needs to keep reminding people that the best resource in the United States is the children.

BOARD COMMENTS:

(continued)

ADJOURN:

(PM)

Mrs. Crawford thanked Mr. Norgren for the school presentations, and thanked the citizens of Seward for attending the meeting. She wished Ms. Germano good luck in the upcoming election and stated that the State of Alaska's gain is the School Board's loss if Ms. Germano is elected to the legislature.

At 8:19 p.m., Ms. Germano moved the School Board Meeting be adjourned. Dr. Anderson seconded.

Motion carried unanimously.

Respectfully submitted,

Mrs. Sammy Crawford, President

Mrs. Debra Mullins, Clerk

The Minutes of November 1, 2004, have not been approved as of November 4, 2004.

REPORT: GNLB09MI GENERATED: 12 JAN 2003 09:20 JOB: SYNBAT/GLREVFUN RUN: FRIDAY 2004NOV05 10:22 PAGE

REPORT: GNLB09MI GENERATED: 12 JAN 2003 09:20 JOB: SYNBAT/GLREVFUN RUN:

FRIDAY 2004NOV05 10:22 PAGE 1

KENAI PENINSULA BOROUGH SCHOOL

DISTRICT FY 0

SOURCE OF REVENUE BY FUND

THROUGH

10/31/04 <u>Item 9 a</u>

MTD YTD

BUDGET DIFFERENCE PERCENT TO DATE

FUND: 100 OPERATING FUND

LOCAL REVENUE

0008	PR YR ECUM APPROP	0.00	0.00
102,829.00	102,829.00	0%	
0010	PR YR FUND BALANCE	0.00	0.00
1,600,000.00	1,600,000.00	0%	
0011	BOROUGH APPROPRIATIO	2,205,468.25	8,821,873.00
26,465,619.00	17,643,746.00	33%	
0012	IN KIND REVENUE	0.00	0.00
6,956,156.00	6,956,156.00	0 %	
0030	EARNINGS ON INVESTMT	0.00	0.00
341,209.00	341,209.00	0 %	
0040	OTHER LOCAL REVENUE	16,000.00	220,813.00
50,000.00	170,813.00-	441%	
0046	RENTAL OF SCH FACILI	1,900.00	4,700.00
65,000.00	60,300.00	7%	
0049	ERATE REVENUE	15,971.74	113,927.95
450,000.00	336,072.05	25%	
	LOCAL REVENUE TOTAL	2,239,339.99	9,161,313.95
36,030,813.00	26,869,499.05	25%	

STATE REVENUE

0051	FOUNDATION	3,529,534.00	14,118,136.00
44,837,905.00	30,719,769.00	31%	
0052	QUALITY SCHOOLS	0.00	0.00
222,468.00	222,468.00	0%	
45,060,373.00	STATE REVENUE TOTAL 30,942,237.00	3,529,534.00 31%	14,118,136.00

FEDERAL REVENUE

0150	INTERGVNMTL FEDERAL	0.00	0.00
275,000.00	275,000.00	0%	

DEDODT: CNI BOOMI CENED ATED:	12 IAN 2003 00:20 IOB: CVNB AT/CLI	REVFUN RUN: FRIDAY 2004NOV05 10:22 PAGE
KEI OKI. GINLDUSHII GENEKATED.	14 JAN 4003 07.40 JOD. STNDAT/ULI	NEVITON KON, TRIDAT 2004NOVOJ 10.22 FAGE

100 OPERATING FUND 81,366,186.00 58,086,736.05	5,768,873.99 28%	23,279,449.95
FUND: 201 STATE/STAFF DEVELPMT		
STATE REVENUE 0050 STATE REVENUE 0.00 596.26-	596.26 0%	596.26
FEDERAL REVENUE		
0150 INTERGVNMTL FEDERAL 11,475.00 11,475.00	0.00	0.00
201 STATE/STAFF DEVELPMT 11,475.00 10,878.74	596.26 5%	596.26
FUND: 205 PUPIL TRANSPORTATION		
LOCAL REVENUE 0008 PR YR ECUM APPROP 5,200.00 5,200.00	0.00	0.00
STATE REVENUE		
0050 STATE REVENUE 4,598,032.00 3,073,912.00	0.00 33%	1,524,120.00
205 PUPIL TRANSPORTATION 4,603,232.00 3,079,112.00	0.00 33%	1,524,120.00
FUND: 213 ALASKA ONLINE		

FEDERAL REVENUE

FUND: 213 ALASKA ONLINE 0.00 0.00 0150 INTERGVNMTL FEDERAL 78,454.00 78,454.00 0%

FUND: 214 STTWDE AK MNTRSHP

STATE REVENUE

22,477.99 22,477.99 0050 STATE REVENUE

242,133.00 219,655.01 9%

FUND: 215 COMMUNITY SCHOOL FUN

LOCAL REVENUE

0040 OTHER LOCAL REVENUE 8,930.67 17,861.34

255,958.00 238,096.66 6%

FUND: 216 DVR PLAYGROUND AIDE

STATE REVENUE

0.00 0050 STATE REVENUE 0.00

2,467.00 2,467.00 0 %

FUND: 225 BOARDING HOME PROGRA

STATE REVENUE

0050 STATE REVENUE 0.00 0.00

0% 27,308.00 27,308.00

FUND: 255 FOOD SERVICE FUND

LOCAL REVENUE

0008 PR YR ECUM APPROP 0.00 0.00 .00 109,203.00 0% 0% 109,203.00 109,203.00

LOCAL REVENUE TOTAL 112,081.82 300,609.53

0.00

0.00

1,776,896.00	1,476,286.47	16%
= / / / C / C / C C C C C	- / - / O / - O O /	±0 0

0150 INTERGVNMTL FEDERAL

FEDERAL.	BEVENILE

1,203,122.00	1,203,122.00	0%	
0162	USDA	0.00	0.00
94,448.00	94,448.00	0%	
	FEDERAL REVENUE TOTAL	0.00	0.00
1,297,570.00	1,297,570.00	0%	
25	5 FOOD SERVICE FUND	112,081.82	300,609.53
3,074,466.00	2,773,856.47	9%	

FUND: 260 TITLE I-A

FEDERAL REVENUE

0150 INTERGVNMTL FEDERAL 0.00 0.00 3,559,803.00 0%

FUND: 262 HANDICAPD PRESCHOOLS

FEDERAL REVENUE

0150 INTERGVNMTL FEDERAL 0.00 0.00 65,315.00 0%

FUND: 266 TITLE VI-B

FEDERAL REVENUE
0150 INTERGVNMTL FEDERAL
0.00 0.00

3,058,408.00 3,058,408.00 0%

FUND: 271 CHARTER SCHOOL GRANT

FEDERAL REVENUE

0150 INTERGVNMTL FEDERAL 0.00 0.00

431,220.00 431,220.00 0%

FUND: 272 UPWARD BOUND/UAA

FEDERAL REVENUE

0150 INTERGVNMTL FEDERAL 0.00 0.00

25,528.00 25,528.00 0%

FUND: 277 GEAR UP

FEDERAL REVENUE

0.00 0.00 0.00

67,947.00 67,947.00 0%

FUND: 284 YOUTH IN DETENTION

STATE REVENUE

0050 STATE REVENUE 0.00 206,573.00

206,573.00 0.00 100%

FUND: 288 STOFAK CNCL ON ARTS

FEDERAL REVENUE

0150 INTERGVNMTL FEDERAL 0.00 0.00

0.00 0.00

FUND: 289 GOV'S DRUG PREVENT

FEDERAL REVENUE

0150 INTERGVNMTL FEDERAL 0.00 0.00

40,000.00 40,000.00 0%

FUND: 291 TITLE I-D DEL & A/R

FEDERAL REVENUE

REPORT: GNLB09MI GENERATED: 12 JAN 2003 09:20 JOB: SYNBAT/GLREVFUN RUN: FRIDAY 2004NOV05 10:22 PAGE			
0150 INTERGVNMTL FEDERAL 47,042.00 47,042.00	0.00	0.00	
FUND: 296 CIAP - COMM SCHOOLS			
FEDERAL REVENUE 0150 INTERGVNMTL FEDERAL 13,770.00 13,770.00	0.00 0%	0.00	
FUND: 297 SCH BRKFST STARTUP			
FEDERAL REVENUE 0150 INTERGVNMTL FEDERAL 41,062.00 41,062.00	0.00 0%	0.00	
FUND: 298 TITLE I-D, DELINQUEN			
FEDERAL REVENUE 0150 INTERGVNMTL FEDERAL 50,275.00 50,275.00	0.00	0.00	
FUND: 350 TITLE VII -INDIAN ED			
FEDERAL REVENUE 0150 INTERGVNMTL FEDERAL 334,278.00 302,681.06	31,596.94 9%	31,596.94	
FUND: 371 CORPORATE GRANTS			

0040 OTHER LOCAL REVENUE 3,543.12 8,914.28 21,680.00 12,765.72 41%

LOCAL REVENUE

FUND: 372 COMMUNITY THEATER

LOCAL REVENUE

0040	OTHER LOCAL REVENUE	0.00	0.00
101,046.00	101,046.00	0%	

FUND: 374 CHARTER SCHOOLS G/F

LOCAL REVENUE

	0008 PR YR ECUM APPROP	0.00	0.00
0 00	0 00	0.0	

0.00 0.00

FUND: 374 CHARTER SCHOOLS G/F

STATE REVENUE

0050	STATE REVENUE	0.00	0.00

3,396,437.00 3,396,437.00 0%

374 CHARTER SCHOOLS G/F 0.00 0.00

3,396,437.00 3,396,437.00 0%

FUND: 375 EQUIPMENT FUND

FEDERAL REVENUE

0230	SURPLUS PROPERTY	0.00	500.00
0 00	F00 00	0.0	

0.00 500.00- 0%

FUND: 379 SCHOOL INCENTIVE FND

TRANS FROM OTHER FUNDS

0250 TRANS FROM OTHER FUN 0.00 0.00

414,068.00 414,068.00 0%

FUND: 710 PUPIL ACTIVITY FUND

	FEDERAL REVENUE			
	0210 PUPACT REVENUE		272,995.43	616,955.72
0.00	616,955.72-	0%		
	0211 PUPACT GATE RECEIPTS		8,572.64	31,789.72
0.00	31,789.72-	0%		
	0214 PUPACT PARTCPTN FEES		24,734.50	117,954.13
0.00	117,954.13-	0%		
	0215 PUPACT FND RAISG REV		59,032.78	69,615.57
0.00	69,615.57-	0%		
	0216 PUPACT ACTIVITY FEE		14,152.25	36,132.00
0.00	36,132.00-	0%		
	0220 PUPACT DONATIONS		9,574.30	18,421.30
0.00	18,421.30-	0%		
	FEDERAL REVENUE TOTAL		389,061.90	890,868.44
0.00	890,868.44-	0%		
	EDANG EDOM OFFIED FUNDS			
	TRANS FROM OTHER FUNDS			
	0250 TRANS FROM OTHER FUN		25,300.06	184,843.98
0.00	184,843.98-	0%	25,300.00	104,043.90
0.00	104,043.90-	0.9		
	710 PUPIL ACTIVITY FUND		414,361.96	1,075,712.42
0.00	1,075,712.42-	0%	111,001.00	1,0/5,/12.12
3.00	1,0,0,,12.12	0 6		

REPORT: GNLA07PI GENERATED: 12 JAN 2003 09:18 JOB: SYNBAT/GLEXPCOM RUN:

FRIDAY 2004NOV05 10:19 PAGE 1

FYR 05 KENAI PENINSULA BOROUGH SCHOOL DISTRICT

EXPENDITURE SUMMARY BY FUND/

FUNC REPORT #: 5

10/31/04

ORIGINAL

CURRENT UNENCUMBERED %

BUDGET BUDGET

MONTH YTD ENCUMBRANCES BALANCE EXP

100 OPERATING FUND

	REGULAR INSTRUCTION			2,660,374.14
5,666,935.81 4120	117,133.47 29 BILINGUAL INSTRUCTIO	,429,568.72 668,484	16 672,919	62,365.28
119,868.92	666.96 5 GIFTED/TALENTED INST	52,383.12	17	
104,547.96	0.00 5	09,451.04	17	
	ALTNTV (CONNECTIONS) 88,255.30 1,4			166,454.72
	VOCATIONAL EDUCATION 5,138.58 1,2			125,548.67
4200	SPED INSTRUCTION	8,203,290	8,212,185	747,018.85
4220	29,454.67 6 SPED SVCS - STUDENT	3,294,928	3,294,663	277,859.28
	136,372.10 2,5			70 005 02
159,459.07	GUIDANCE SERVICES 966.00 9	50,250.93	14	
4330	HEALTH SERVICES 7,842.00 8	1,053,028	1,053,811	111,163.57
4350	SUPPORT SVCES/INSTRC	647,935	656,062	69,911.34
4352	2,982.03 4 LIBRARY SERVICE	1,144,614	1,163,284	81,831.25
168,553.05	LIBRARY SERVICE 3,321.48 9 INSERVICE 0.00 19	91,409.47	20 875	1 009 95
1,078.95	0.00 19	,796.05 5	20,073	2,005.55
	SCHOOL ADMINSTRATION 1,112.00 2,5			327,967.26
	SCH ADMIN - SUPPORT 4,239.66 2,1			320,311.15
4511	BOARD OF EDUCATION	245,803	245,803	28,373.77
55,457.70 4512	4,414.69 18 OFF OF SUPERINTENDEN	5,930.61 2 280,652	280,652	25,131.43
94,788.22	470.87 18 ASST SUPT/INSTRUCTN	5,392.91 3	3	
69,960.19	0.00 11	0,599.81 3	8	
4551 206,362.08	FISCAL SERVICES 0.00 3	602,253 96,451.92	602,814	54,257.98
4552	INTERNAL SERVICES	563,252	565,310	53,164.25
4553	INTERNAL SERVICES 1,766.28 3 STAFF SERVICES	549,178	550,223	43,615.36
173,498.92	2,903.40 3 DATA PROCESSING SVCS	73,820.68	32	
272,367.54	9,907.04 5	57,458.42	33	
56,577.27	OP & BUSINESS SVCS 0.00 12	8,536.73 3	0	14,113.31
	INDIRECT COST POOL 0.00			0 0
4600				
	OPERATION OF PLANT 155,524.92 12			679,337.74

129,323.08 1,531.00 1,106,304.92 10

81,263,357 81,366,186 6,167,809.71

14,440,784.16 574,002.45 66,351,399.39 18

201 STATE/STAFF DEVELPMT

4100 REGULAR INSTRUCTION 12,444 11,475 2,324.95

2,921.21 0.00 8,553.79 25

205 PUPIL TRANSPORTATION

4700 PUPIL ACTIVITY 12,639 12,639 311.25

1,731.24 30.00 10,877.76 13

4760 PUPIL TRANSPORTATION 4,585,393 4,590,593 526,394.72

698,521.65 2,600.00 3,889,471.35 15

4,598,032 4,603,232 526,705.97

700,252.89 2,630.00 3,900,349.11 15

213 ALASKA ONLINE

4100 REGULAR INSTRUCTION 70,000 78,454 6,641.00 3,282.00 0.00 65,172.00 16

13,282.00

214 STTWDE AK MNTRSHP

4100 REGULAR INSTRUCTION 151,400 242,133 22,477.91

44,955.90 0.00 197,177.10 18

215 COMMUNITY SCHOOL FUN

4780 COMMUNITY SERVICES 255,958 255,958 18,843.56

41,121.13 1,656.00 213,180.87 16

216 DVR PLAYGROUND AIDE

REPORT: GNLB09MI GENERATED: 12 JAN 2003 09:20 JOB: SYNBAT/GLREVFUN RUN: FRIDAY 2004NOV05 10:22 PAGE					
4100 REGULAR INSTRUCTION 2,467 496.63 0.00 1,970.37 20	2,467	316.40			
225 BOARDING HOME PROGRA					
4300 SUPPORT SERV-PUPILS 27,308 1,708.48 0.00 25,599.52 6	27,308	1,183.00			
255 FOOD SERVICE FUND					
4790 FOOD SERVICES 2,965,263 791,862.04 15,950.95 2,266,653.01 26	3,074,466	301,759.89			
260 TITLE I-A					
4100 REGULAR INSTRUCTION 3,418,859		144,429.48			
425,993.14 59,899.56 2,932,966.30 14 4300 SUPPORT SERV-PUPILS 140,944 18,206.96 12,831.40 109,905.64 22		10,039.76			
3,559,803 444,200.10 72,730.96 3,042,871.94 14		154,469.24			
262 HANDICAPD PRESCHOOLS					
4200 SPED INSTRUCTION 65,315 12,646.47 0.00 52,668.53 19	65,315	6,346.75			
265 CARL PERKINS - BASIC					
4160 VOCATIONAL EDUCATION 0 22,586.64 19,840.00 42,426.64- 0	0	12,960.08			
266 TITLE VI-B					

4200 SPED INSTRUCTION 3,058,408 3,058,408 201,387.39 354,951.30 49,043.90 2,654,412.80 13

271 CHARTER SCHOOL GRANT

4100 REGULAR INSTRUCTION 46,778.63 21,638.02 339,320 4400 SCHOOL ADMINSTRATION 12,525.40 0.00 10,957	.35 16 23,483		
59,304.03 21,638.02 350,277	131,220 .95 18	431,220	24,980.73
272 UPWARD BOUND/UAA			
4100 REGULAR INSTRUCTION 135.33 0.00 25,392.67		25,528	135.33
275 CAPACITY, BLDG, IMPROV			
4200 SPED INSTRUCTION 2,113.18 0.00 2,113.1		0	0.00
277 GEAR UP			
4100 REGULAR INSTRUCTION 10,592.10 0.00 57,354	7,660 .90 15	67,947	5,359.79
284 YOUTH IN DETENTION			
4100 REGULAR INSTRUCTION 2 56,973.28 2,914.75 146,684		206,573	16,417.61
288 STOFAK CNCL ON ARTS			
4100 REGULAR INSTRUCTION 0.00 0.00 0.00	1,326	0 0 0	

289 GOV'S DRUG PREVENT

REPORT: GNL	B09MI GENERATED: 12 JAN 2003 09:2	20 JOB: SYNBAT/GLREVI	FUN RUN: FRIDAY 2004	NOV05 10:22 PAGE
	.00 REGULAR INSTRUCTION 23,666.00			4,306.50
291	TITLE I-D DEL & A/R			
	.00 REGULAR INSTRUCTION 17,080.00			815.86
295	SCHOOL IMPROV/TEBHUG			
	.00 REGULAR INSTRUCTION 14,800.00		0	7,400.00
296	CIAP - COMM SCHOOLS			
0.00	.00 REGULAR INSTRUCTION 0.00			
297	SCH BRKFST STARTUP			
47 25,822.00	90 FOOD SERVICES 0.00	31,200 15,240.00 6	41,062	0.00
298	TITLE I-D, DELINQUEN			
	.00 REGULAR INSTRUCTION 207.00			0.00
350	TITLE VII -INDIAN ED			
	.00 REGULAR INSTRUCTION 86.25			28,876.81
371	CORPORATE GRANTS			
41 4,880.97	.00 REGULAR INSTRUCTION 0.00	17,134 14,299.03 25		3,758.16

372 COMMUNITY THEATER

4780 4,758.81	COMMUNITY SERVICES 6.81	101, 96,280.38	046	101,046	1,687.58
374 C	HARTER SCHOOLS G/F				
341,021.02	REGULAR INSTRUCTION 4,211.87	2,582,615.11	. 11		
4330	HEALTH SERVICES 0.00	22, 15 869 45	518	22,518	3,281.93
4352	LIBRARY SERVICE 0.00	5 500 65	0	0	2,794.99
4400	SCHOOL ADMINSTRATION	ON 65,	459	65,459	11,723.91
	0.00 SCH ADMIN - SUPPOR'				17.011.30
31,904.73	300.00 INDIRECT COST POOL 0.00	127,243.27	20		
4600	0.00 OPERATION OF PLANT 10,710.00	85,	221	105,992	11,193.10
	15,221.87 CHOOL INCENTIVE FND	2,948,904.49	892	3,396,437	207,272.39
373 8	check inclinity in				
4100 51,963.96	REGULAR INSTRUCTION 12,094.83	N 345,002.21	0 15	409,061	17,189.38
4330	HEALTH SERVICES		0	800	799.99
	0.00 SCH ADMIN - SUPPOR'		99 0	2,371	2,447.00
2,447.00 4600 3,730.00	122.80 OPERATION OF PLANT 1,529.72	198.80- 3,423.72-	108 0 286	1,836	0.00
58,940.95	13,747.35	341,379.70	0 17	414,068	20,436.37
710 Pi	UPIL ACTIVITY FUND				
800,665.04	223,730.19	950,780.42	0 2- 391	73,614	276,964.46

REPORT TOTALS 100,075,699 101,607,245 8,021,637.44 18,407,956.89 1,068,952.50 82,130,336.42 19

November 15, 2004

TO: Board of Education

FROM: Tim Peterson, Director, Human Resources

THROUGH: Guy Fisher, Assistant Superintendent

SUBJECT: Approval of New Teacher Assignments/2004-05 Item – 10 a (1)

It is recommended that the following new teacher assignment be approved. The following

assignment is tentative:

RESIDENCE	<u>NAME</u>	DEGREE	INSTITUTION	MAJOR	ATC	<u>EXP</u>	ASSIGN
Seward, AK.	Theresa M. Bush	MS	University of Washington, Seattle, WA.	Rehab Medicine (Occupational Therapy)	Occupational Therapy	5 AK	Special Ed Occupational Therapist .50FTE District-wide for Seward Area
Tyonek, AK.	Lucas Peless	BS	Brigham Young University, Rexburg. Idaho	English Education	6-12 English 6-12 History	====	Secondary Generalist at Tebughna School
Tyonek, AK.	Kristen R. Peless	BS	Brigham Young University, Rexburg. Idaho	Elementary Education	Elementary	====	Elementary Generalist at Tebughna School

November 15, 2004

TO: Board of Education

FROM: Tim Peterson, Director, Human Resources

THROUGH: Guy Fisher, Assistant Superintendent

SUBJECT: Approval of Substitute Teacher Contracts – Item 10 a (2)

The Administration recommends the following substitute teacher contracts be approved:

Michelle Burnett Kindergarten Sears Elementary

Cindy Robertson Grades 5/6 West Homer Elementary

Finance

Melody Douglas, Chief Financial Officer

148 North Binkley Street Soldotna, Alaska 99669-7553
Phone (907) 714-8888 Fax (907) 262-9645

Kenai Peninsula Borough School District

November 3, 2004

TO: Board of Education

FROM: Melody Douglas, Chief Financial Officer

SUBJECT: Final Reading of Suggested Change to BP 1321

Attached is the suggested change to BP 1321, Solicitation of Funds From and By Students, regarding application by the schools for a gaming permit for final reading. It has come to our attention, through a recent application made by Hope School, that our current policy is out of compliance with the newly adopted 15 AAC 160.020(a)(5), which states that "if not incorporated and not a partnership, a copy of the applicant's bylaws and copies of the applicant's national and state charters, if any; bylaws and charters must contain a dissolution clause that provides for the disposition of net proceeds from charitable gaming conducted under this chapter to a charitable organization as defined at AS 05.15.690(5) or another qualified organization that is authorized to conduct an activity under AS 05.15."

Community Relations

BP 1321

Solicitation of Funds From and By Students

Fund raising campaigns or drives that involve students and are approved at the school level, shall be reported to the Superintendent. In approved drives, no individual or group quotas shall be required for students, donations shall be voluntary and without pressure. Due to safety concerns, door-to-door solicitation by students without parental accompaniment is discouraged, especially at the elementary level.

Schools must apply to the state annually for gaming permits to operate any games of chance and contests of skill (raffle, bingo, etc.). Any use of the permit for other than raffles must have approval from the Superintendent or his designee.

<u>Upon the dissolution of the organization, the disposition of net proceeds from charitable gaming will go to a charitable organization or another qualified organization that is authorized to conduct an activity.</u>

When approved in advance by the Superintendent, funds may be solicited or materials distributed for those nonprofit, nonpartisan charitable organizations that are properly chartered or licensed by state or federal law.

(cf. 3452 - Student Activity Funds)

(cf. 1230 - Organizations Supporting Student Activities)



(cf. 3290 - Gifts, Grants, and Bequests)

The Superintendent may limit fund raising activities in order to prevent interference with the instructional program or to protect students from dangerous or unsafe situations. No students shall be barred from a curricular or cocurricular activity because they did not participate in fund-raising activities.

No student shall be denied admission to a class for failure to raise a specified amount of money for activities associated with a class. Enrichment activities outside the normal requirements of a course may have individual fees required for attendance or participation.

Legal Reference

AS 05.15.690(5) Games of Chance and Contests of Skill

KENAI PENINSULA BOROUGH SCHOOL DISTRICT Adoption Date:

6/2/03____